

# HR DASHBOARD OVERVIEW

[Go to Attrition](#)

Department

Business Travel

Education field

Job role

Gender

Age Group

All

All

All

All

All

All

Count of Total Employees

4368

Average Job involvement

2.73

Average Job Satisfaction

2.74

Average Age of Employees

37

Female to Male Ratio

66.59%

Average Monthly Salary

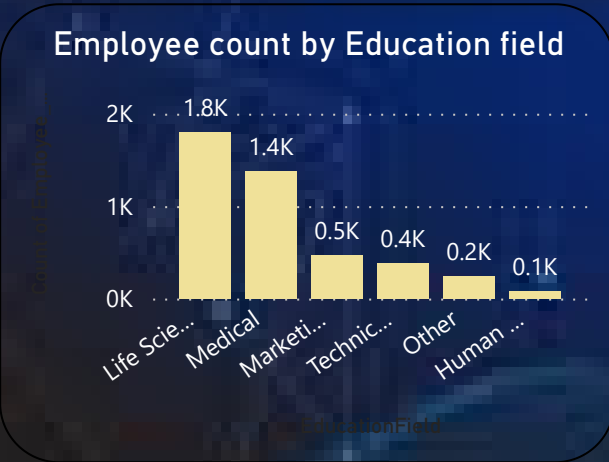
64.84K

Average % salary hike

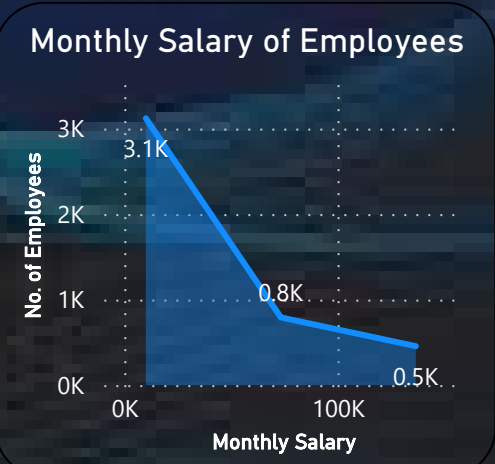
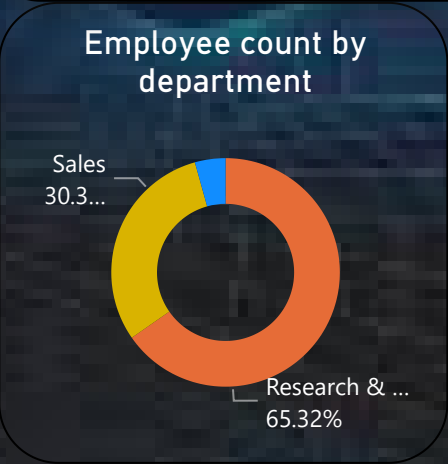
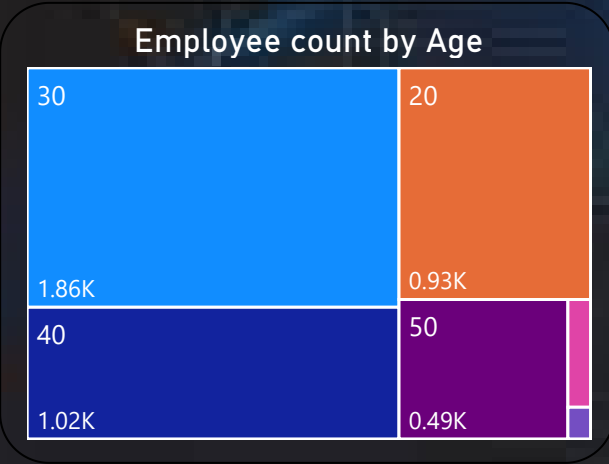
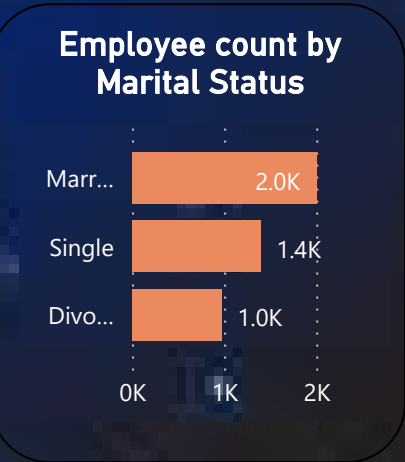
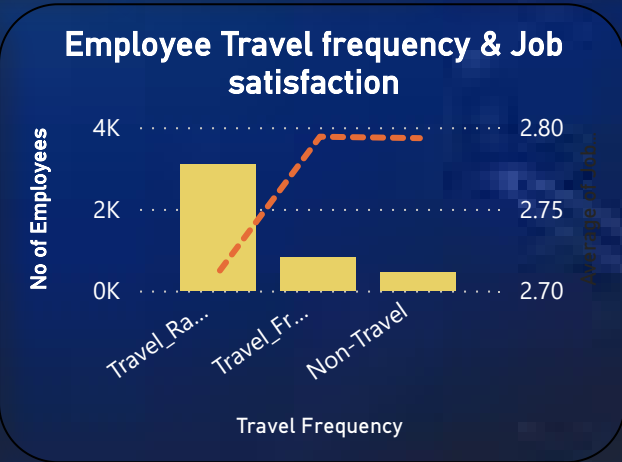
15

Average Years At Company

6.88



JobRole	Employee count	Average age
Sales Executive	969	37.04
Research Scientist	864	36.92
Laboratory Technician	771	37.51
Manufacturing Director	432	36.91
Healthcare Representative	390	35.42
Manager	303	37.08
Sales Representative	243	36.12
Research Director	240	36.31
Human Resources	156	36.98
Total	4368	36.85



# HR ATTRITION DASHBOARD

[Back to Overview](#)

Department

Business Travel

Education field

Job role

Gender

Age Group

Count of Total Employees

Count of Attired Employees

Average Age of Attired Employees

Attrition Rate

Attrition Rate- HR

Attrition Rate- R&D

Attrition Rate- Sales

Attrition based on education field

Attrition based on marital status

Attrition based on job satisfaction

Attrition based on monthly income

Attrition based on Travel frequency

Highly Attired Job roles

Attrition based on gender

Attrition based on Age

Attrition based on years in company

Attrition based on years since promotion

Work life balance vs Distance from Home