

HR ANALYTICS DASHBOARD

Human Resources

Research & Development

Sales

Count of Employee

1470

Attrition

237

AttritionRate

16%

Avg Age

37

Avg Income

6.5K

Avg Year

7.0

Attrition by Gender

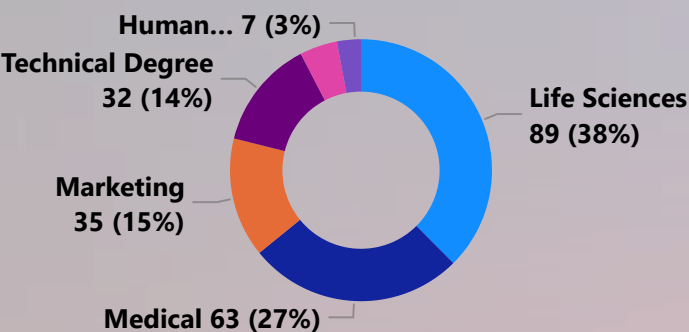
Male

146

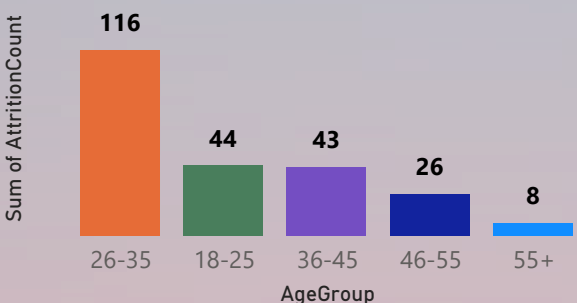
Fem...

82

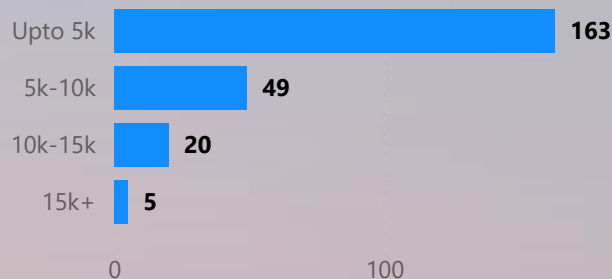
Attrition by Education



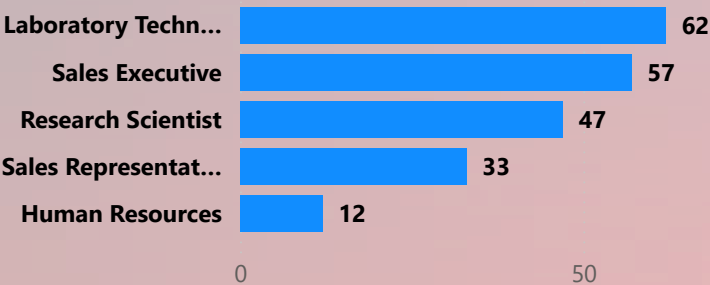
Attrition by Age



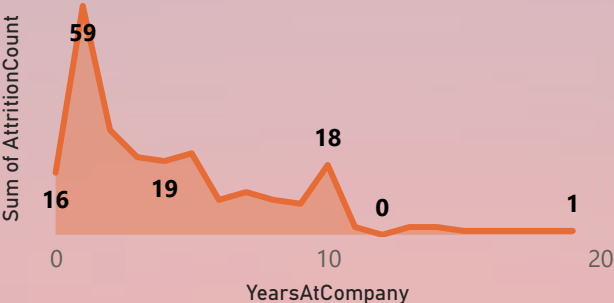
Attrition by Salary Salab



Attrition by Job Role



Attrition by Year At Company



Job Satisfaction by JobRole

JobRole	1	2	3	4	Total
Sales Representative	7	10	9	7	33
Sales Executive	16	9	18	14	57
Research Scientist	13	10	15	9	47
Research Director	0	1	1	0	2
Manufacturing Director	2	2	4	2	10
Manager	1	2	1	1	5
Laboratory Technician	20	8	21	13	62
Human Resources	5	2	3	2	12
Healthcare Representative	2	2	1	4	9
Total	66	46	73	52	237