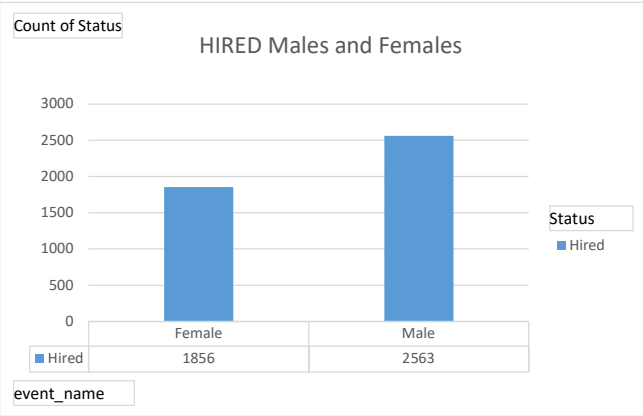


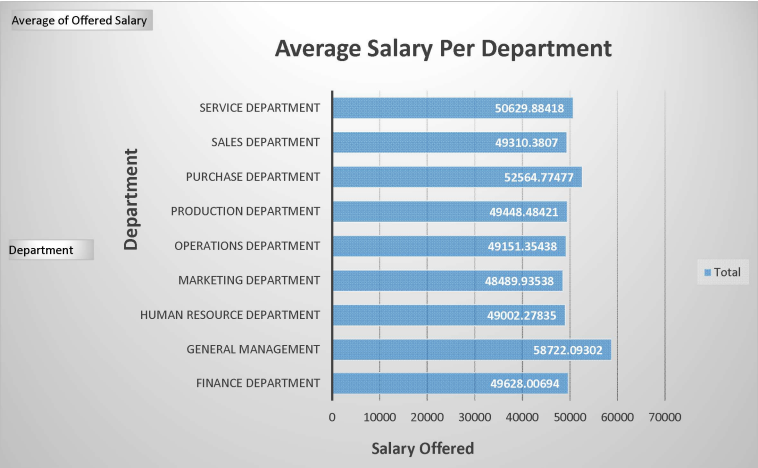
Q1 How many males and females are Hired ?

Count of Status		Column Labels	
Row Labels		Hired	Grand Total
Female		1856	1856
Male		2563	2563
Grand Total		4419	4419



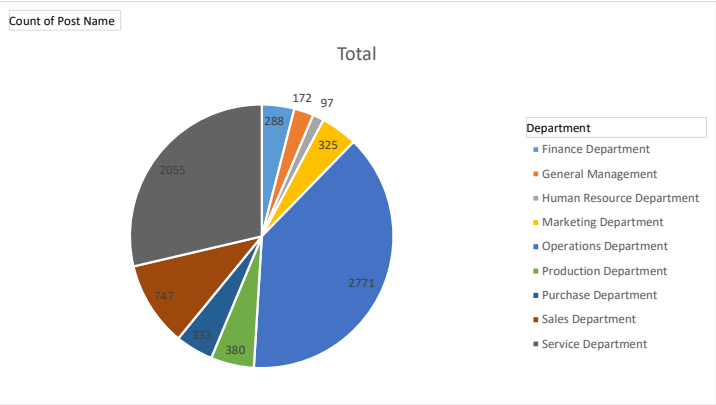
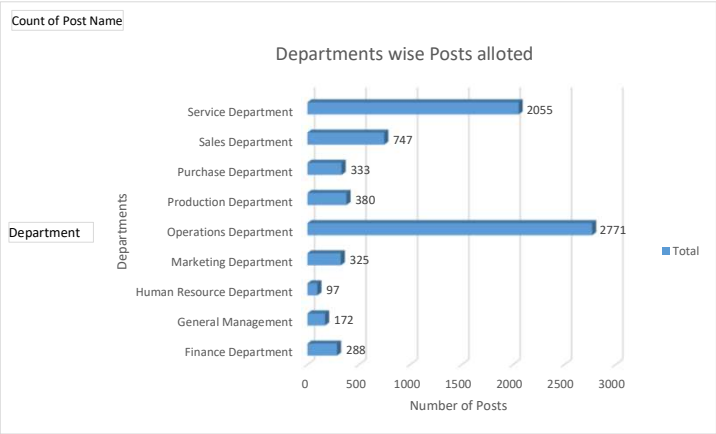
Q2 What is the average salary offered in this company ?

Row Labels	Average of Offered Salary
Finance Department	49628.00694
General Management	58722.09302
Human Resource Department	49002.27835
Marketing Department	48489.93538
Operations Department	49151.35438
Production Department	49448.48421
Purchase Department	52564.77477
Sales Department	49310.3807
Service Department	50629.88418
Grand Total	49983.02902



Q5 Represent different post tiers using chart/graph ?

Row Labels	Count of Post Name
Finance Department	288
General Management	172
Human Resource Department	97
Marketing Department	325
Operations Department	2771
Production Department	380
Purchase Department	333
Sales Department	747
Service Department	2055
Grand Total	7168



Range For Salaries	Frequency
1000-20000	1404
20000-40000	1418
40000-60000	1531
60000-80000	1430
80000-100000	1365
100000-200000	1
200000-300000	1
300000-400000	1

Q3 Draw the class intervals for salary in the company ?



Q5 Represent different post tiers using chart/graph ?

Count of Status		Column Labels	
Row Labels		Hired	Grand Total
Finance Department		176	176
General Management		113	113
Human Resource Department		70	70
Marketing Department		202	202
Operations Department		1843	1843
Production Department		246	246
Purchase Department		230	230
Sales Department		485	485
Service Department		1332	1332
Grand Total		4697	4697

