

Credit Card Customer Report

Q4

Q3

Q2

Q1

Week_Start_Date

All

Revenue

57M

Total Interest

46M

Income

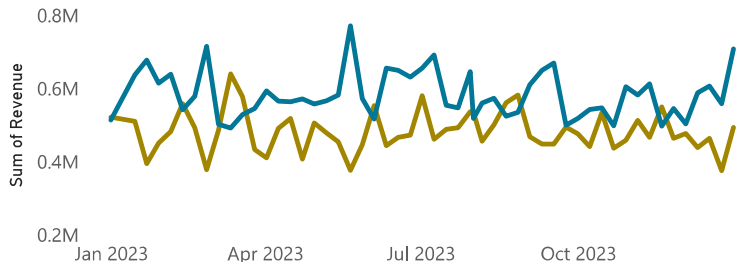
588M

CSS


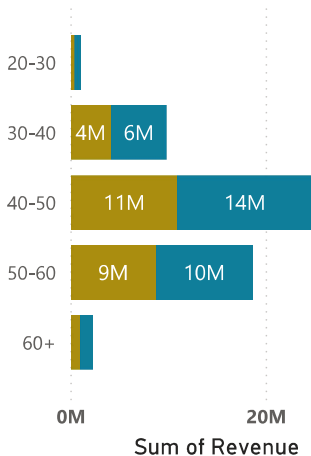
3.19

Revenue by Week

Gender ● F ● M



Revenue by Agegroup



Gold

Silver

Blue

Platin...

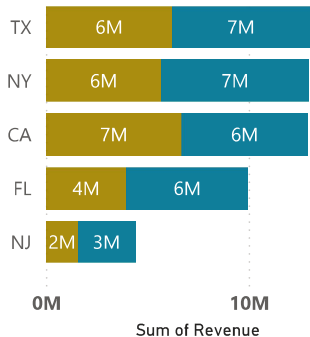
Swipe

Online

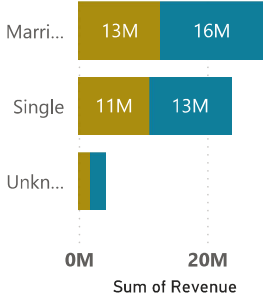
Chip

Customer_Job	Sum of Revenue	Sum of Interest_Earned	Sum of Income
Blue-collar	7040606	9,67,751.42	7,35,16,911.00
Businessman	17697472	25,84,604.01	19,03,50,431.00
Govt	8335534	11,82,230.84	9,08,34,727.00
Retirees	4617448	6,41,692.22	4,96,19,308.00
Selfemployed	8542826	11,41,510.40	7,76,59,931.00
White-collar	10283124	14,64,690.92	10,56,18,475.00
Total	56517011	79,82,479.81	58,75,99,783.00

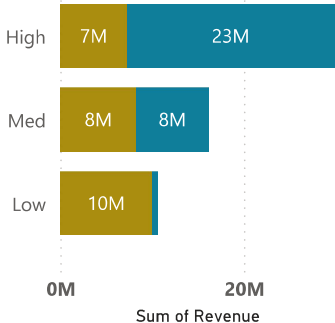
Revenue for top 5 state



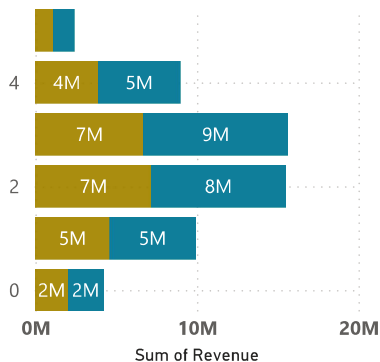
Revenue by Marital status



Revenue by Incomegroup



Revenue by Dependant



Revenue by Education

