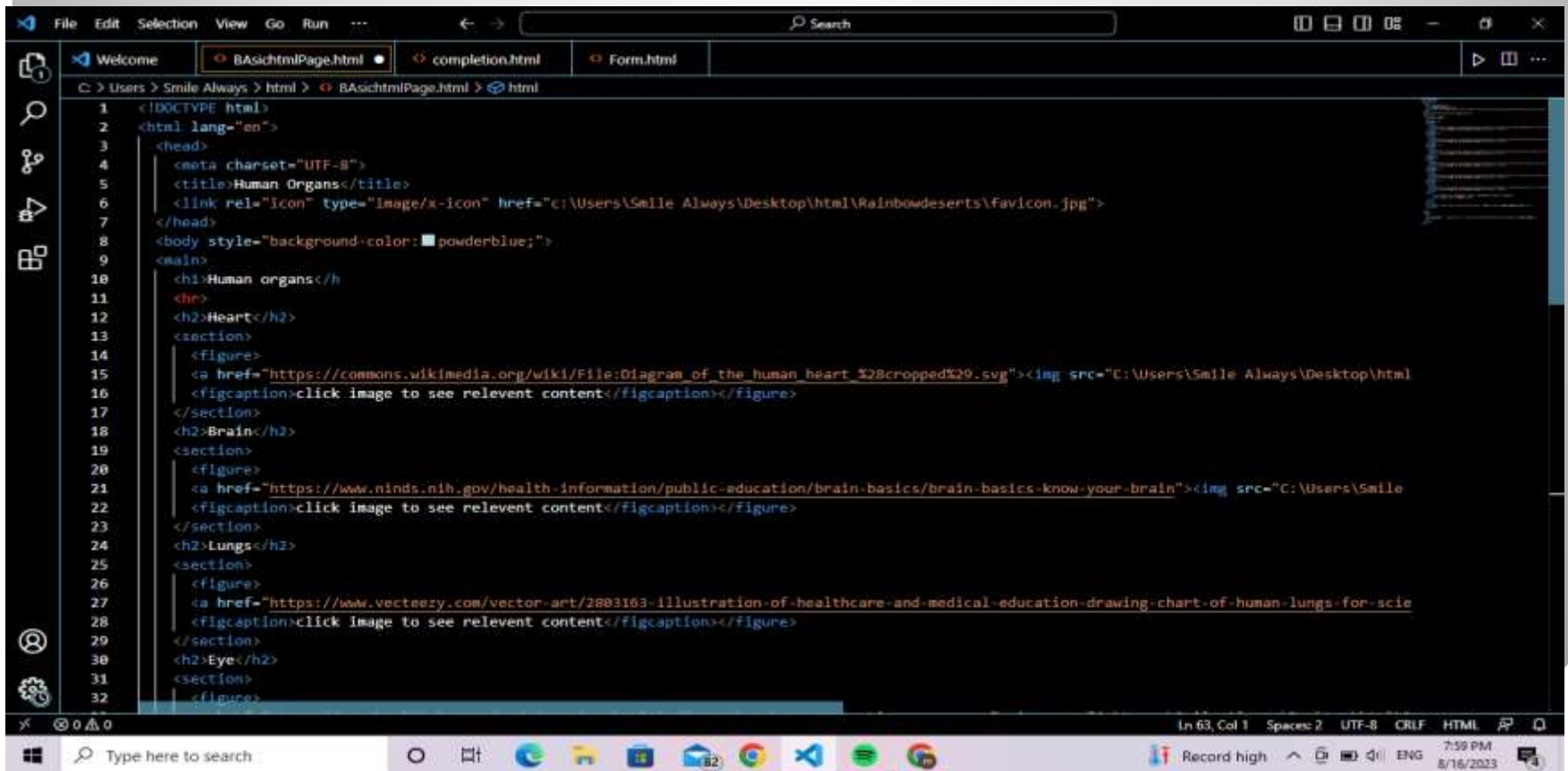


HTML Assignment

NAME: Madhuvanthi .J
BATCH: pod-webdev23-11

Task 1: Basic Webpage

- HTML Code:



The screenshot shows a code editor with the following HTML code:

```
1 <!DOCTYPE html>
2 <html lang="en">
3   <head>
4     <meta charset="UTF-8">
5     <title>Human Organs</title>
6     <link rel="icon" type="image/x-icon" href="c:\Users\Smile Always\Desktop\html\Rainbowdeserts\favicon.jpg">
7   </head>
8   <body style="background-color: powderblue;">
9     <main>
10      <h1>Human organs</h1>
11      <hr>
12      <h2>Heart</h2>
13      <section>
14        <figure>
15          <a href="https://commons.wikimedia.org/wiki/File:Diagram_of_the_human_heart_%28cropped%29.svg">click image to see relevent content</figcaption></figure>
29      </section>
30      <h2>Eye</h2>
31      <section>
32        <figure>
```

The code is displayed in a dark-themed editor with line numbers on the left. The file explorer on the left shows the project structure. The status bar at the bottom indicates the current line and column (Ln 63, Col 1), encoding (UTF-8), and other settings.

```
File Edit Selection View Go Run ... Search
Welcome BASichtmlPage.html completion.html Form.html
C:\Users\Smile Always>html>BASichtmlPage.html>html>footer>p>a
31 <section>
32 <figure>
33 <a href="https://www.health.harvard.edu/staying-healthy/5-truths-about-protecting-your-eyes">
50 <button type="submit">Submit</button>
51 </form>
52 </main>
53 <section>
54 <p><a href="C:\Users\Smile Always\html\Form.html" target="_blank">Organ Donation Form</a></p>
55 </section>
56
57 </body>
58 <footer>
59 <p>No Copyright - <a href="file:///C:/Users/Smile%20Always/html/BASichtmlPage.html">Human Organs</a></p>
60 </footer>
61 </html>
62
```

Ln 59, Col 105 Spaces: 2 UTF-8 CRLF HTML

Type here to search



33°C Mostly cloudy

8:00 PM 8/16/2023

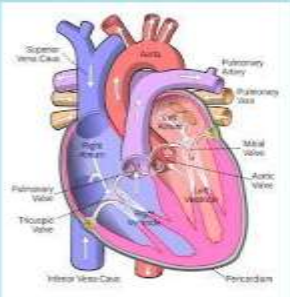
• OUTPUT:

Human Organs

File | C:/Users/Smile%20Always/html/BAashtmlPage.html

Human organs

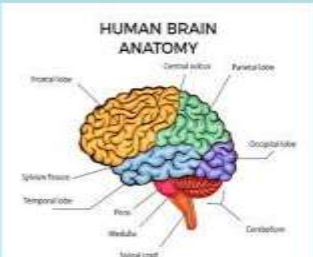
Heart



Labels in the heart diagram: Superior Vena Cava, Inferior Vena Cava, Right Atrium, Left Atrium, Right Ventricle, Left Ventricle, Pulmonary Artery, Pulmonary Vein, Aortic Valve, Mitral Valve, Tricuspid Valve, Pericardium.

click image to see relevent content

Brain



HUMAN BRAIN ANATOMY

Labels in the brain diagram: Frontal lobe, Parietal lobe, Occipital lobe, Temporal lobe, Cerebellum, Medulla, Pons, Midbrain, Spinal Cord, Corpus Callosum, Optic Nerve.


Type here to search

32°C 8:13 PM 8/16/2023

● OUTPUT:

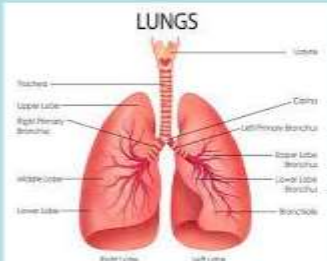
Human Organs x +

File | C:/Users/Smile%20A/ways/html/BASichtmlPage.html



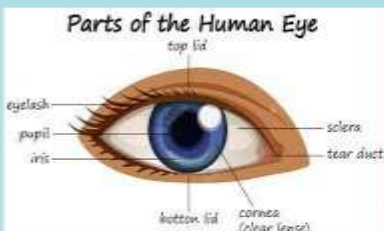
click image to see relevent content

Lungs



click image to see relevent content

Eye



click image to see relevent content

Type here to search

82


32°C 8:13 PM 8/16/2023

● OUTPUT:

Human Organs

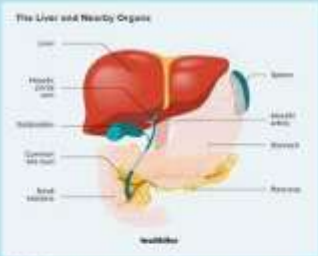
File | C:/Users/Smile%20Always/html/8AsichtmlPage.html

Kidney



click image to see relevent content

liver



click image to see relevent content

Feedback Submit

[Organ Donation Form](#)

No Copyright - [Human Organs](#)

Type here to search

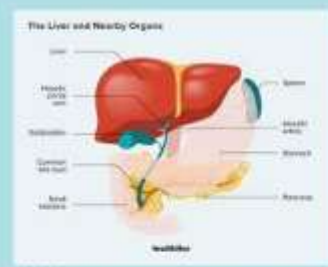
32°C 8:13 PM 8/16/2023

Kidney



click image to see relevent content

liver



click image to see relevent content

Feedback Submit

[Organ Donation Form](#)

No Copyright - [Human Organs](#)

Task 2: Registration Form

The screenshot displays the Visual Studio Code editor interface. The main editor window shows an HTML file named `Form.html` with the following content:

```
1 <!DOCTYPE html>
2 <html lang="en">
3   <head>
4     <title>Form</title>
5     <link rel="icon" type="image/x-icon" href="c:\Users\Smile Always\Desktop\html\Rainbowdeserts\Favicon.jpg">
6   </head>
7   <body>
8     <h1 align="Center">Registration Form for Volunteers</h1><hr>
9     <h3>Organ Donation Form</h3>
10
11     <form autocomplete="on" action="C:\Users\Smile Always\html\completion.html" target="_blank">
12       <ol>
13         <li>User Name</li>
14         <ul>
15           <div>
16             <li>Enter your <label for="fname">FirstName</label>
17             <input type="text" id="fname" name="Userfirstname" ></li><br>
18             <li>Enter your <label for="lname">LastName</label>
19             <input type="text" id="lname" name="userlastname" ></li>
20           </div>
21         </ul>
22         <li>Gender</li>
23         <ul>
24           <div>
25             <input type="radio" id="male" name="gender" value="">
26             <label for="male">Male</label><br>
27             <input type="radio" id="female" name="gender" value="">
28             <label for="female">Female</label><br>
29             <input type="radio" id="lgbt" name="gender" value="">
30             <label for="lgbt">LGBT</label>
31           </div>
32         </ul>
33       </ol>
34     </form>
35   </body>
36 </html>
```

The left sidebar contains the following panels:

- VARIABLES**: Empty panel.
- WATCH**: Empty panel.
- CALL STACK**: Shows `Open ...` with a `RUNNING` status.
- LOADED SCRIPTS**: Empty panel.
- BREAKPOINTS**: Shows `Caught Exception...` and `Uncaught Exception...`.
- BROWSER BREAKPOINTS**: Empty panel.

The bottom status bar shows the following information:

- Ln 69, Col 20
- Spaces: 4
- UTF-8
- CRLF
- HTML
- 8:23 PM
- 8/16/2023

File Edit Selection View Go Run ...

Search

WELCOME BASichtmlPage.html completi

Run and Debug

Variables

Watch

Call Stack

Open ... RUNNING

Loaded Scripts

Breakpoints

Caught Exceptio... Uncaught Excep...

Browser Breakpoints

C: > Users > Smile Always > html > Form.html > html > body > form > ol > li

33 Email ID Details

34

35 <div>

36 <label for="email">Enter your Email ID</label>

37 <input type="email" id="email" name="emailID">

38 </div>

39

40 Date of Birth

41

42 <div>

43 <label for="bday">Enter your Date of Birth</label>

44 <input type="date" id="bday" name="dateofbirth" >

45 </div>

46

47 Blood Group

48

49 <div>

50 <select id="bgroup" name="bgroup" size="4" multiple>

51 <option value="o+ve">O+ve</option>

52 <option value="A+ve">A+ve</option>

53 <option value="B+ve">B+ve</option>

54 <option value="AB+ve">AB+ve</option>

55 <option value="A-ve">A-ve</option>

56 <option value="B-ve">B-ve</option>

57 <option value="o-ve">O-ve</option>

58 <option value="A1B+ve">A1Bve</option>

59 <option value="A1B-ve">A1B-ve</option></select>

60 </div>

61

62 Height

63

64 <div>

Ln 69, Col 20 Spaces: 4 UTF-8 CRLF HTML

8:23 PM 8/16/2023

Windows Taskbar

Type here to search

Taskbar Icons

System Tray

File Edit Selection View Go Run ...

File Edit Selection View Go Run ...

Search

Search

RUN AND DEBUG ...

WelcomeBASichtmlPage.htmlcompleti

||

?

↓

↑

↺

↻

□

✓ VARIABLES

✓ WATCH

✓ CALL STACK

Open ... RUNNING

LOADED SCRIPTS

BREAKPOINTS

Caught Exceptio...

Uncaught Excep...

BROWSER BREAKPOINTS

C: > Users > Smile Always > html > > Form.html > html > body > form > ol > li

65

66

67

68

69

70

71

72

73

74

75

76

77

78

79

80

81

82

83

84

85

86

87

88

89

90

91

92

93

94

95

96

<label for="height">Enter your height</label>

<input type="text" id="height" name="heightinfeet">

</div>

Weight

<div>

<label for="Weight">Enter your weight</label>

<input type="text" id="Weight" name="weightinlbs">

</div>

Contact Number

<div>

<label for="phone1">Enter your phone number</label>

<input type="tel" id="phone1" name="ContactNumber">

<label for="phone2">Enter your Alternate phone number</label>

<input type="tel" id="phone2" name="AlternateContactNumber">

</div>

Address

<div>

<textarea name="address rows="8" cols="40">

</textarea>

</div>

<p>Once my death has been confirmed and the death certification has been released by a dotor.

i hereby give permission to donate:</p>

<div>

<input type="checkbox" id="all organ" name="organ" value="all organ">

<label for="all organ">all my organs and tissue</label>

Ln 69, Col 20 Spaces: 4 UTF-8 CRLF HTML

8:23 PM 8/16/2023

FileEditSelectionViewGoRun...

←→

Search

RUN AND DEBUG...

WELCOME

BArichtmlPage.html

completi

||

?

+

↑

↓

↺

↻

□

⌂

▼ VARIABLES

▼ WATCH

▼ CALL STACK

Open ...

RUNNING

LOADED SCRIPTS

BREAKPOINTS

Caught Exceptio...

Uncaught Excep...

BROWSER BREAKPOINTS

C: > Users > Smile Always > Html > Form.html > html > body > form > ol > li

97<input type="checkbox" id="specific organ" name="organ" value="specificorgan">
98<label for="specific organ">Specific organs and/or tissues</label>

99</div>
100<p>I authorize you to use my organs/tissues for:</p>
101<div>
102<input type="checkbox" id="research" name="useorganfor" value="">
103<label for="research">Research</label>

104<input type="checkbox" id="transplant" name="useorganfor" value="">
105<label for="transplant">Transplant</label>

106</div>
107Donor's Signature
108<div>
109<textarea name="signature" rows="5" cols="40" ></textarea>
110</div>
111<div>
112<label for="signeddate">Date od signing</label>
113<input type="date" id="signeddate" name="dateofsign" min="2023-01-01" max="2023-12-31" >

114</div>
115
116<div>
117<p>By signing the form, I agree with all the information I have promised and guarantee its authenticity</p>
118<button type="submit">SEND ORGAN DONATION FORM</button>
119<button type="reset">RESET</button>
120</div>
121</form>
122</body>
123</html>

Ln 69, Col 20 Spaces: 4 UTF-8 CRLF HTML

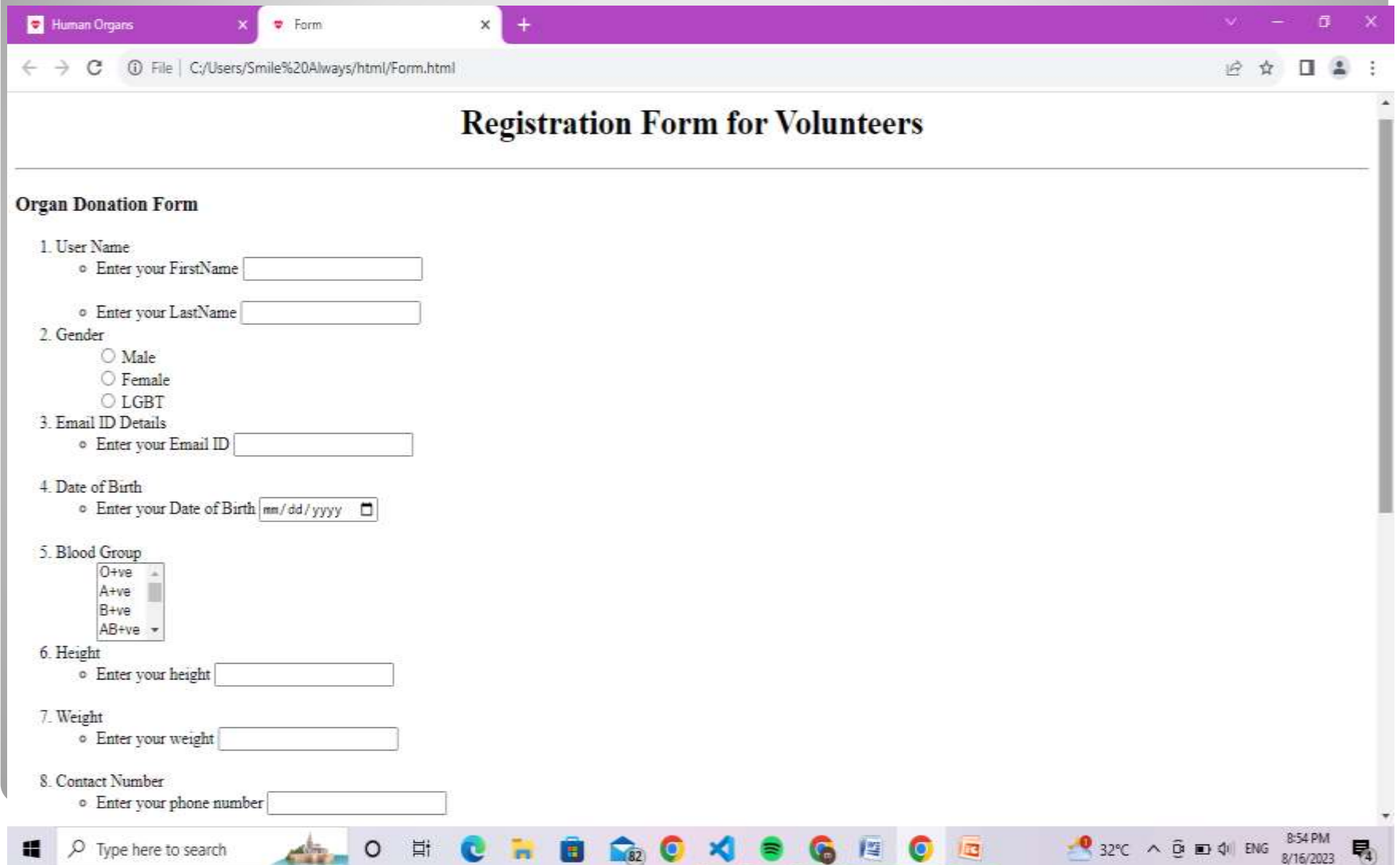
Windows Taskbar

Type here to search

Icons: File Explorer, Mail, Microsoft Store, Edge, Chrome, VS Code, Spotify, Telegram, Word, PowerPoint, Outlook

Rec... 8:24 PM 8/16/2023

• OUTPUT:



The screenshot shows a web browser window with two tabs: "Human Organs" and "Form". The address bar displays the file path "C:/Users/Smile%20Always/html/Form.html". The page title is "Registration Form for Volunteers". The form is titled "Organ Donation Form" and contains eight numbered sections, each with a sub-label and an input field:

- 1. User Name
 - Enter your FirstName
 - Enter your LastName
- 2. Gender
 - ☐ Male
 - ☐ Female
 - ☐ LGBT
- 3. Email ID Details
 - Enter your Email ID
- 4. Date of Birth
 - Enter your Date of Birth
- 5. Blood Group
 -
- 6. Height
 - Enter your height
- 7. Weight
 - Enter your weight
- 8. Contact Number
 - Enter your phone number

The Windows taskbar at the bottom shows the search bar, task view button, and several application icons. The system tray on the right indicates a temperature of 32°C, the date 8/16/2023, and the time 8:54 PM.

• OUTPUT:

Human Organs x Form x +

File | C:/Users/Smile%20Always/html/Form.html

6. Height

- Enter your height

7. Weight

- Enter your weight

8. Contact Number

- Enter your phone number
- Enter your Alternate phone number

9. Address

10. Once my death has been confirmed and the death certification has been released by a doctor, i hereby give permission to donate:

- ☐ all my organs and tissue
- ☐ Specific organs and/or tissues

11. I authorize you to use my organs/tissues for:

- ☐ Research
- ☐ Transplant

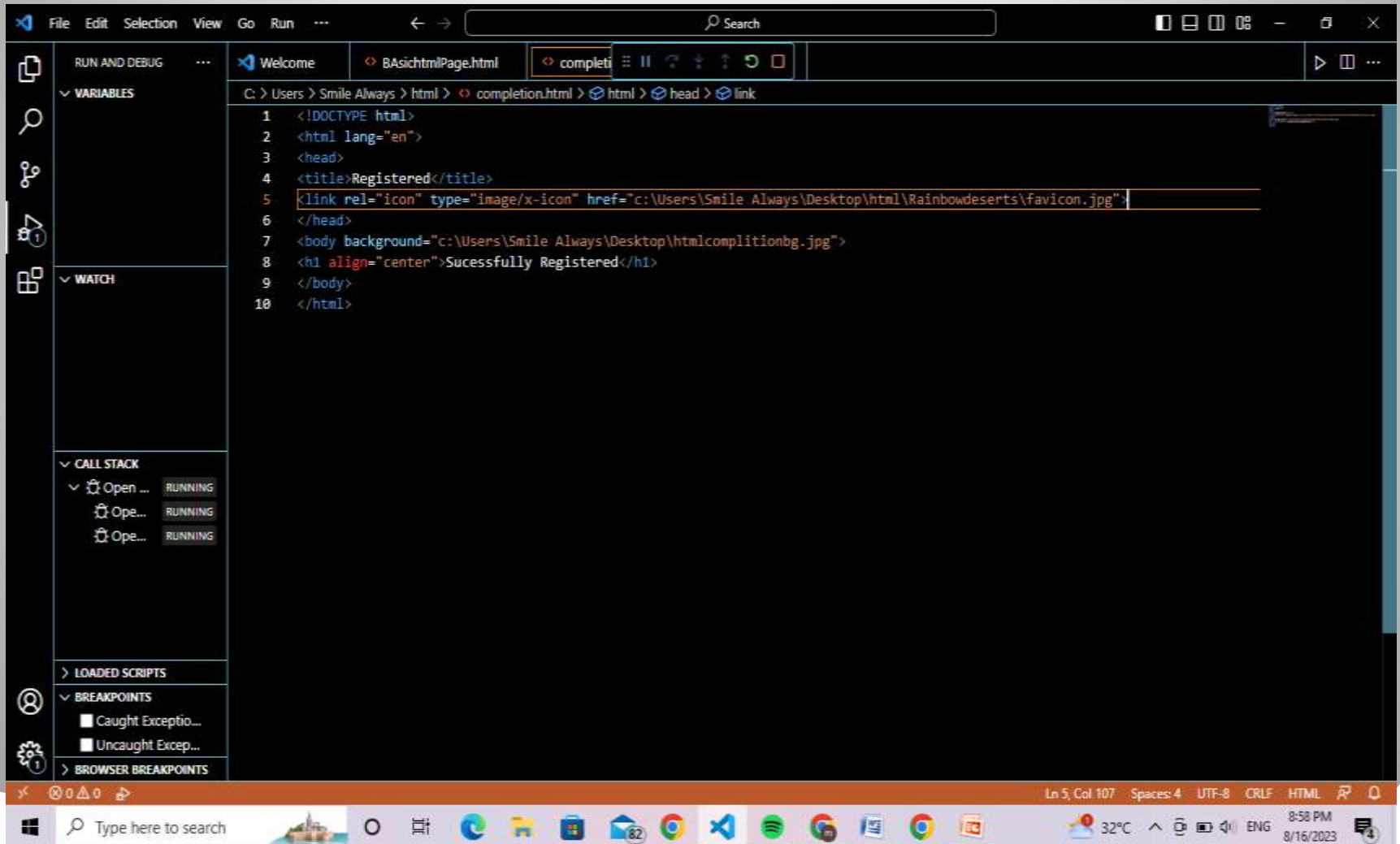
12. Donor's Signature

Date od signing

By signing the form, I agree with all the information I have promised and guarantee its authenticity

Windows taskbar: Type here to search, 32°C, 8:54 PM, 8/16/2023

• HTML Code:



The screenshot shows the Visual Studio Code editor interface. The main editor window displays an HTML file named 'completion.html' with the following code:

```
1 <!DOCTYPE html>
2 <html lang="en">
3 <head>
4 <title>Registered</title>
5 <link rel="icon" type="image/x-icon" href="c:\Users\Smile Always\Desktop\html\Rainbowdeserts\favicon.jpg">
6 </head>
7 <body background="c:\Users\Smile Always\Desktop\html\completionbg.jpg">
8 <h1 align="center">Sucessfully Registered</h1>
9 </body>
10 </html>
```

The left sidebar contains the 'RUN AND DEBUG' panel, which is currently empty. Below it, the 'WATCH' panel is also empty. The 'CALL STACK' panel shows three entries, all labeled 'RUNNING'. The 'LOADED SCRIPTS' panel is empty. The 'BREAKPOINTS' panel shows two entries: 'Caught Exceptio...' and 'Uncaught Excep...'. The 'BROWSER BREAKPOINTS' panel is empty. The bottom status bar shows the file path 'Ln 5, Col 107', 'Spaces: 4', 'UTF-8', 'CRLF', 'HTML', and the system clock '8:58 PM 8/16/2023'.

• OUTPUT:

