

Credit Card Transaction Report

Revenue

57M

Amount

45.5M

Total Interest

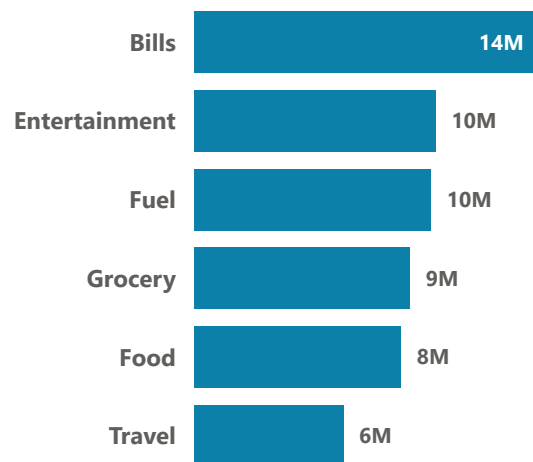
8.0M

Count

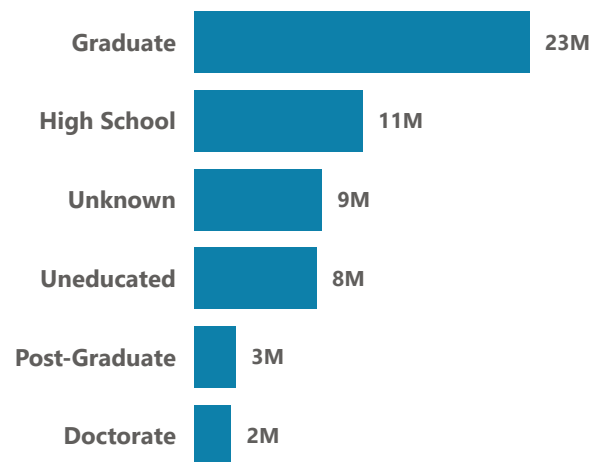
667K

Card_Category	Sum of Revenue	Sum of Total_Trans_Amt	Sum of Interest_Earned
Blue	47188612	37840749	6614173
Gold	2533682	2091362	384755
Platinum	1135608	953314	161629
Silver	5659109	4647596	821923
Total	56517011	45533021	7982480


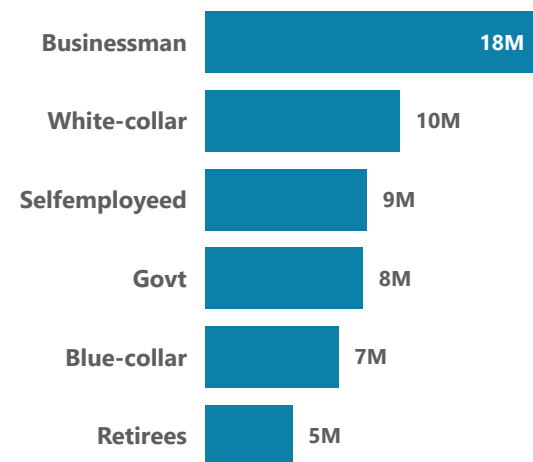
Revenue by Expenditure Type



Revenue by Educations Type



Revenue by Jobs Type



Week_Start_Date

All

F

M

Gold

Silver

Blue

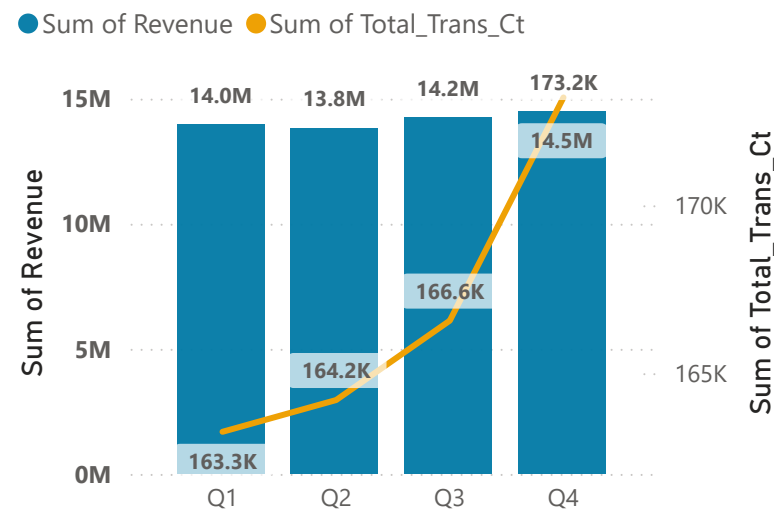
Platinum

Low

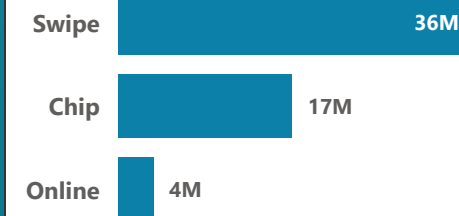
Medium

High

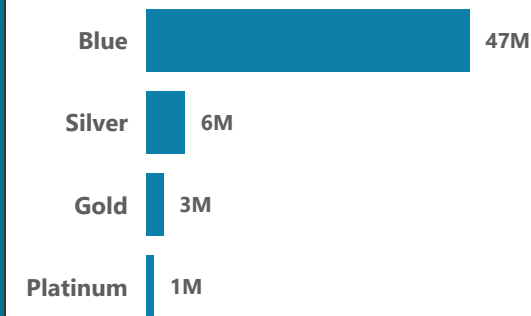
QTR Revenue And Total Trans Count



Revenue by Cards Type



Revenue by Cards Category



Credit Card Customer Report

Revenue

57M

Income

588M

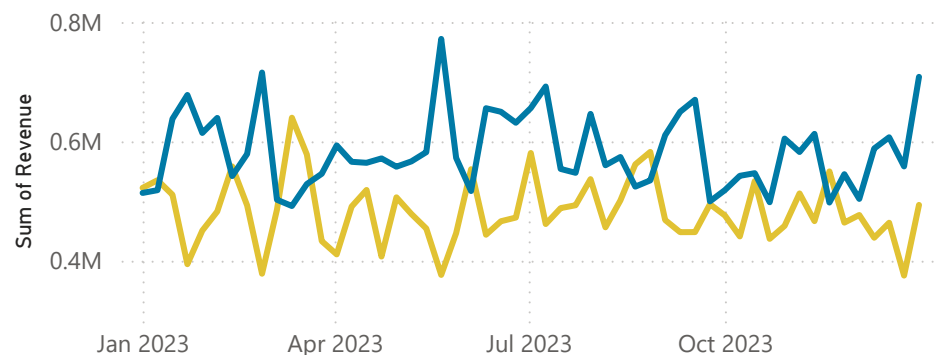
Total Interest

8M

CSS

3.19

Revenue by Week



Q4

Q3

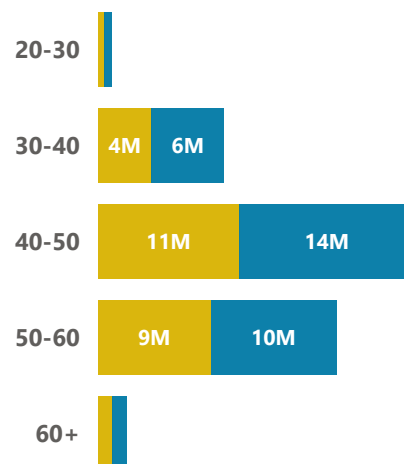
Q2

Q1

Week_Start_Date

All

Revenue by Age Group



M

F

31M

26M

Gold

Silver

Blue

Platinum

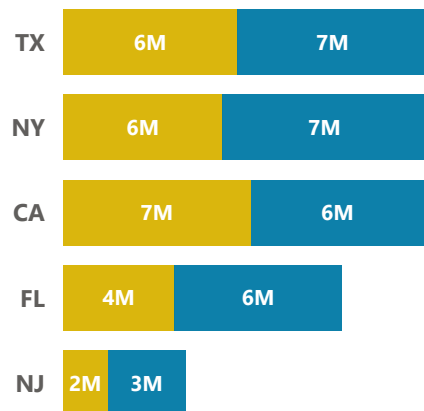
Swipe

Online

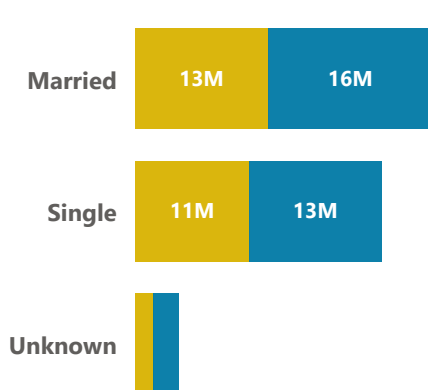
Chip

Customer_Job	Sum of Revenue	Sum of Income	Sum of Interest_Earned
Blue-collar	7040606	73516911	967751
Businessman	17697472	190350431	2584604
Govt	8335534	90834727	1182231
Retirees	4617448	49619308	641692
Selfemployed	8542826	77659931	1141510
Total	56517011	587599783	7982480

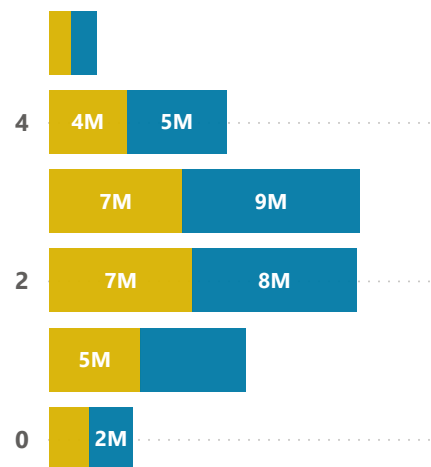
Top 5 State



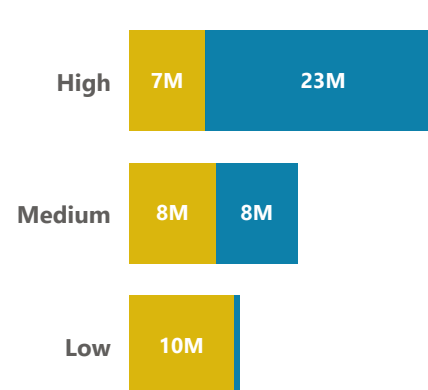
Revenue by Marital



Revenue by Dependent



Revenue by Income Group



Revenue by Education

