

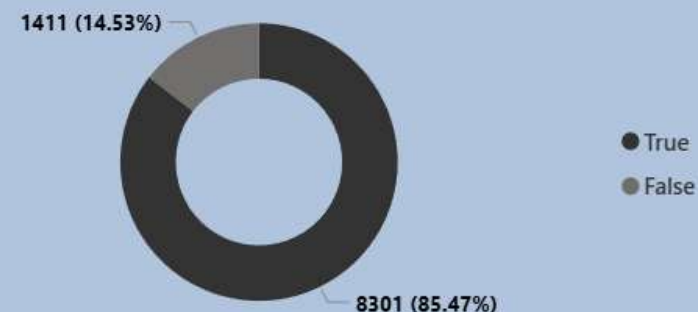
Indian Kids' Screen Time Overview

It's not just about less screen time—it's about more quality time.

Laptop	Tablet
Smartphone	TV



Screen Time Compliance: Exceeded vs Within Limit




9712
Total_Children

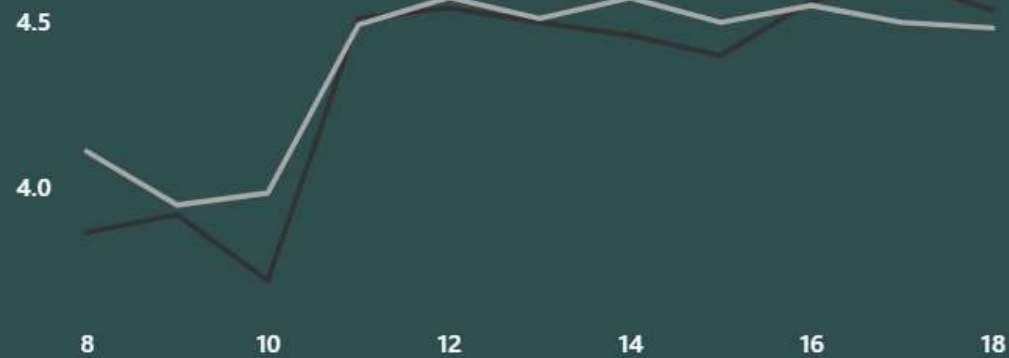
4.35
Average_Screen_Time

85.47%
% Exceeding Limit

Screen Time Comparison: Urban vs Rural Kids



Average Screen Time by Age Group



Indian Kids' Screen Time Overview

It's not just about less screen time—it's about more quality time.

Laptop

Tablet

Smartphone

TV



1433

Total_Children

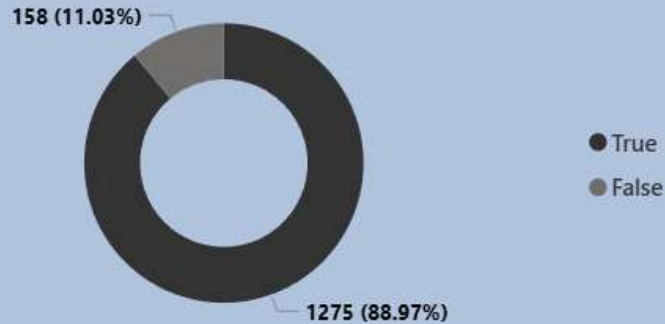
4.46

Average_Screen_Time

88.97%

% Exceeding Limit

Screen Time Compliance: Exceeded vs Within Limit

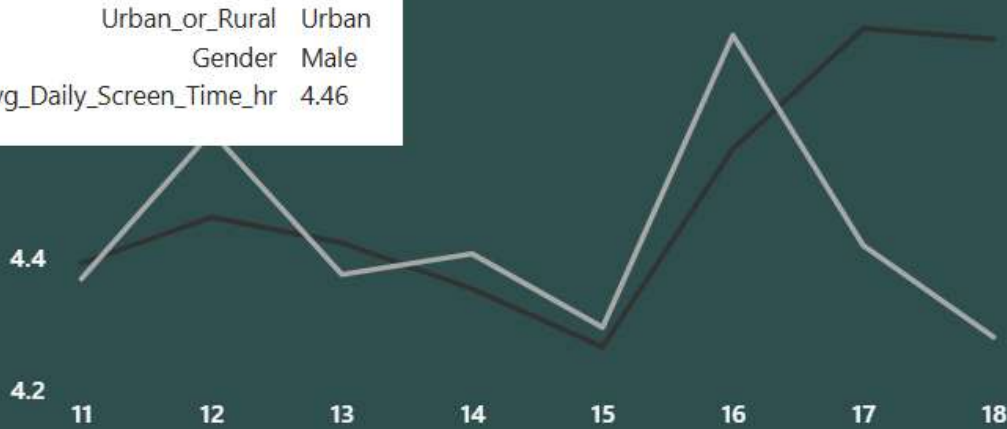


Screen Time Comparison: Urban vs Rural Kids



Urban_or_Rural Urban
Gender Male
Average of Avg_Daily_Screen_Time_hr 4.46

Average Screen Time by Age Group



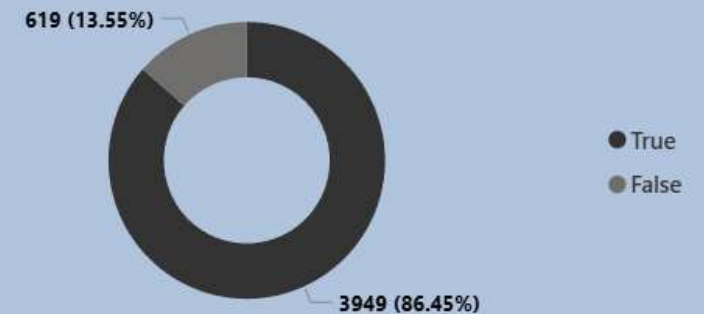
Indian Kids' Screen Time Overview

It's not just about less screen time—it's about more quality time.

Laptop	Tablet
Smartphone	TV



Screen Time Compliance: Exceeded vs Within Limit



4568

Total_Children

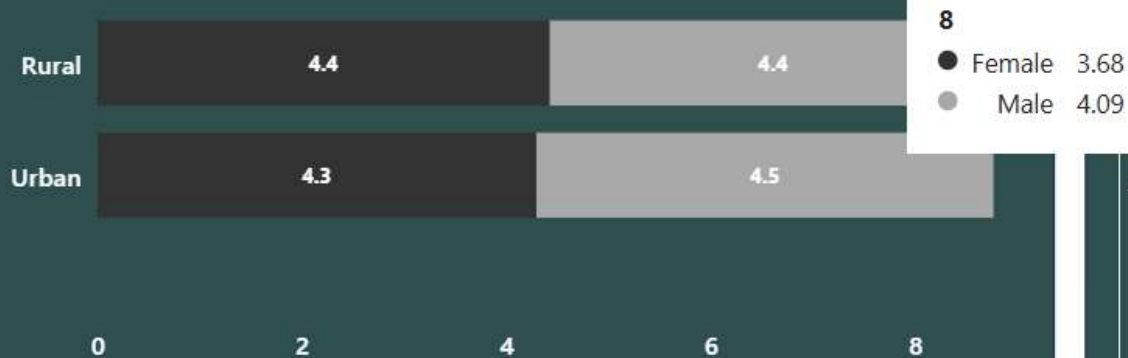
4.39

Average_Screen_Time

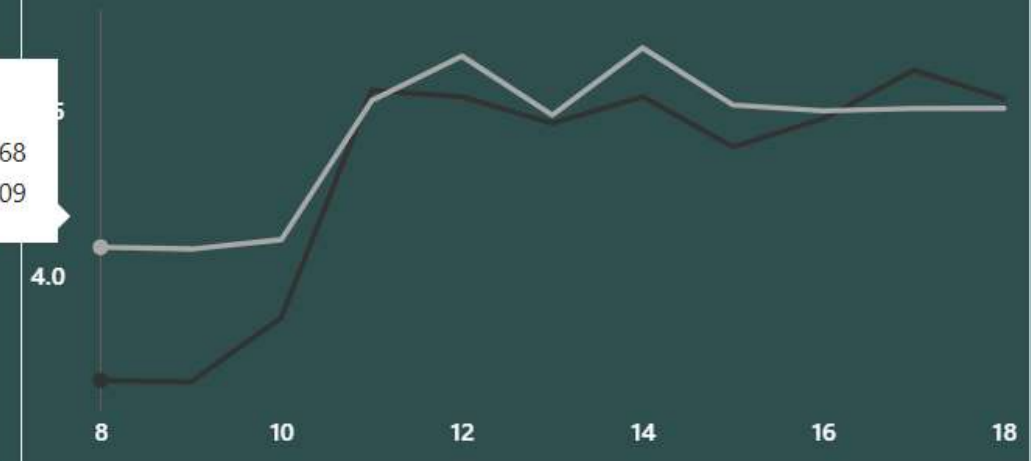
86.45%

% Exceeding Limit

Screen Time Comparison: Urban vs Rural Kids



Average Screen Time by Age Group

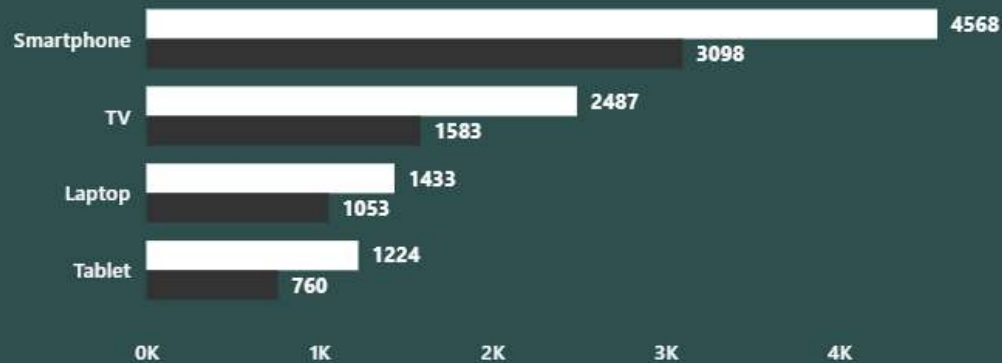


Device Usage & Health Impact Insights

Urban

Rural

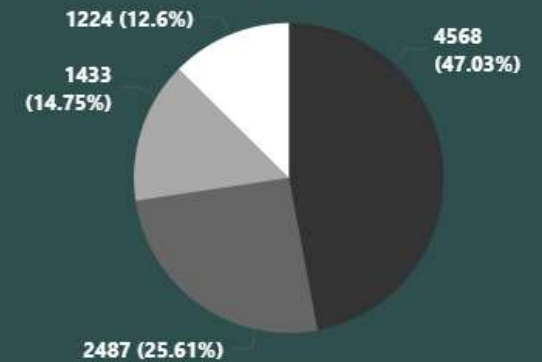
Health Issues by Device Type



Health Impacts

- ☐ Anxiety
- ☐ Anxiety, Obesity Risk
- ☐ Eye Strain
- ☐ Eye Strain, Anxiety
- ☐ Eye Strain, Anxiety, Obesity ...
- ☐ Eye Strain, Obesity Risk
- ☐ None
- ☐ Obesity Risk
- ☐ Poor Sleep

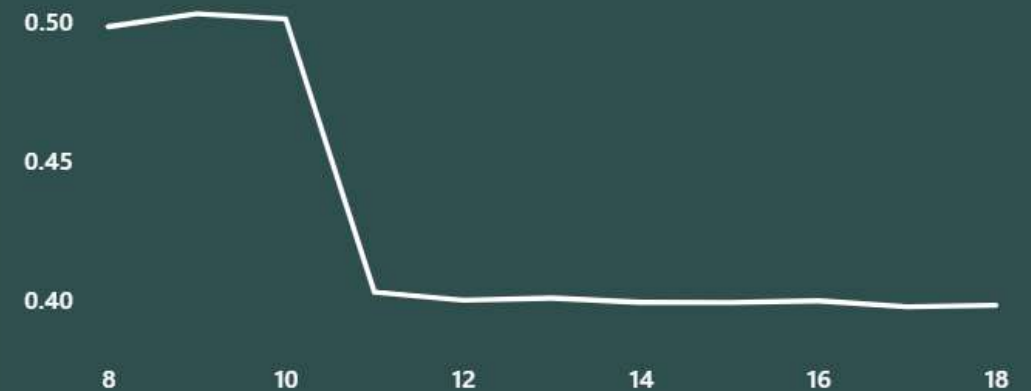
Primary Device Used by Children



Common Health Impacts Due to Screen Usage



Educational vs Recreational Usage by Age



Device Usage & Health Impact Insights

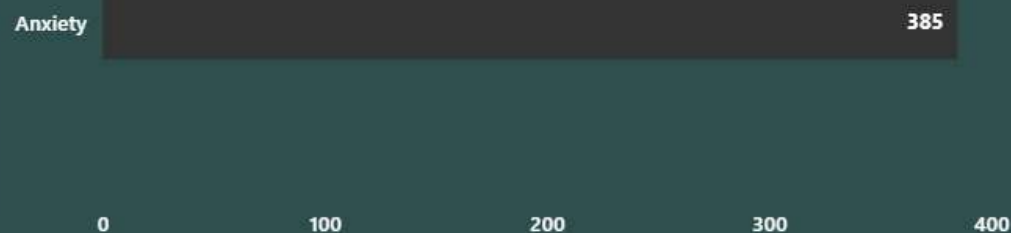
Urban

Rural

Health Issues by Device Type



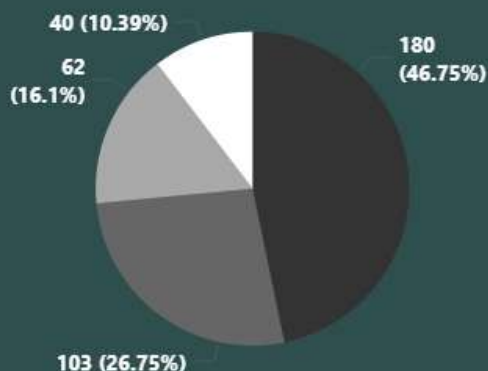
Common Health Impacts Due to Screen Usage



Health Impacts

- ☒ Anxiety
- ☐ Anxiety, Obesity Risk
- ☐ Eye Strain
- ☐ Eye Strain, Anxiety
- ☐ Eye Strain, Anxiety, Obesity ...
- ☐ Eye Strain, Obesity Risk
- ☐ None
- ☐ Obesity Risk
- ☐ Poor Sleep

Primary Device Used by Children



Educational vs Recreational Usage by Age

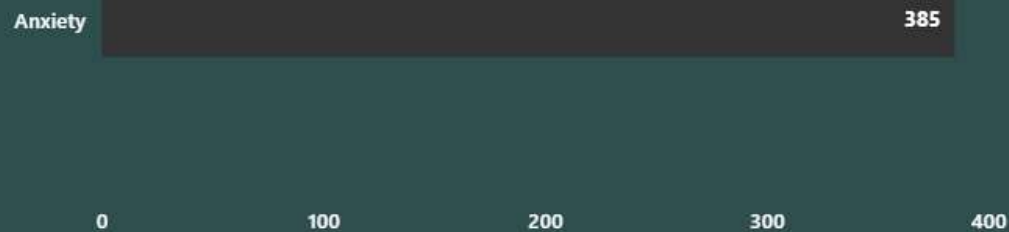


Device Usage & Health Impact Insights

Health Issues by Device Type



Common Health Impacts Due to Screen Usage



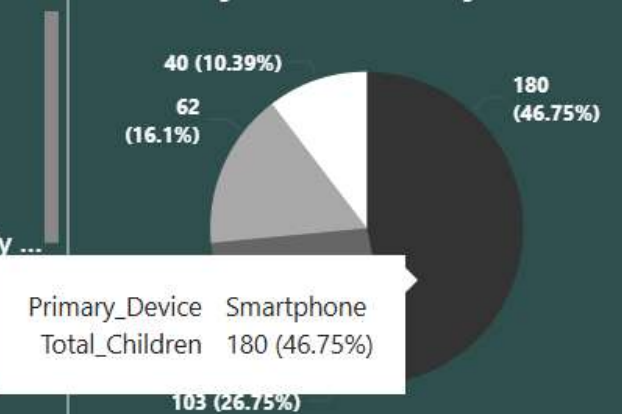
Urban

Rural

Health Impacts

- ☒ Anxiety
- ☐ Anxiety, Obesity Risk
- ☐ Eye Strain
- ☐ Eye Strain, Anxiety
- ☐ Eye Strain, Anxiety, Obesity ...
- ☐ Eye Strain, Obesity Risk
- ☐ None
- ☐ Obesity Risk
- ☐ Poor Sleep

Primary Device Used by Children



Educational vs Recreational Usage by Age



Device Usage & Health Impact Insights

Health Issues by Device Type



Common Health Impacts Due to Screen Usage

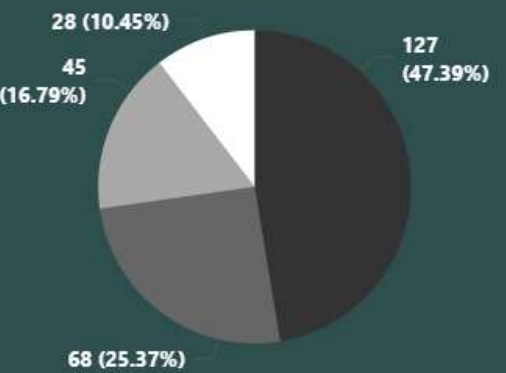


Urban

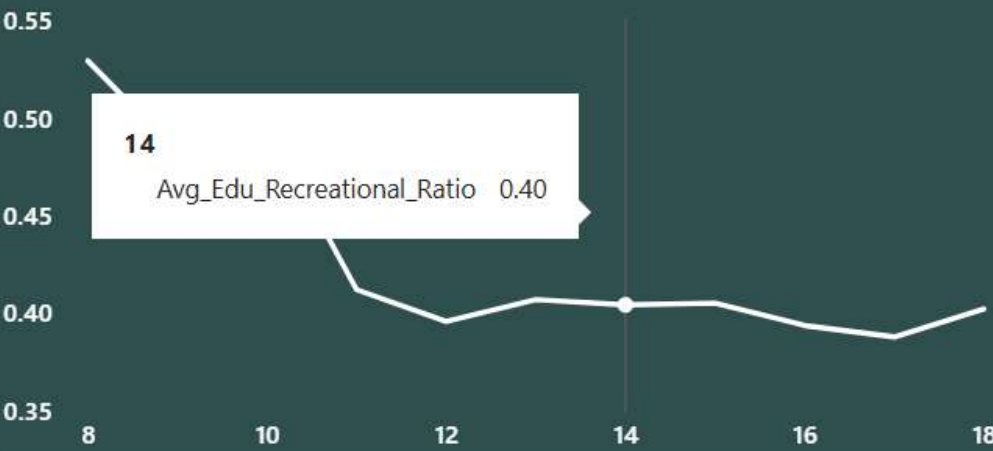
Health Impacts



Primary Device Used by Children



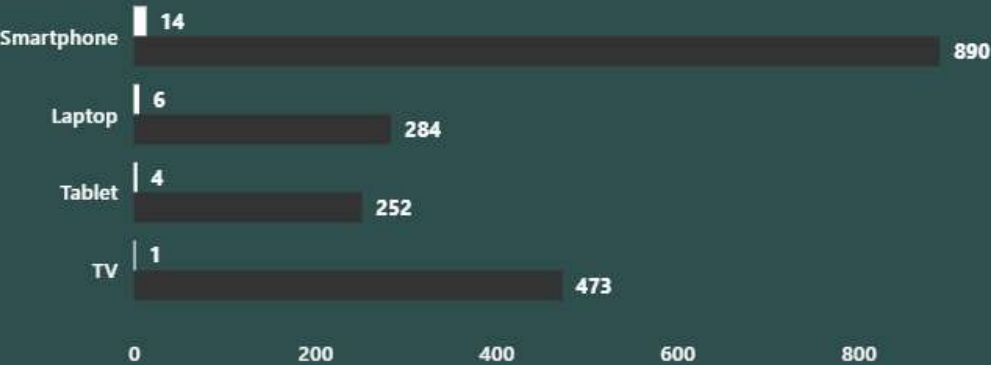
Educational vs Recreational Usage by Age



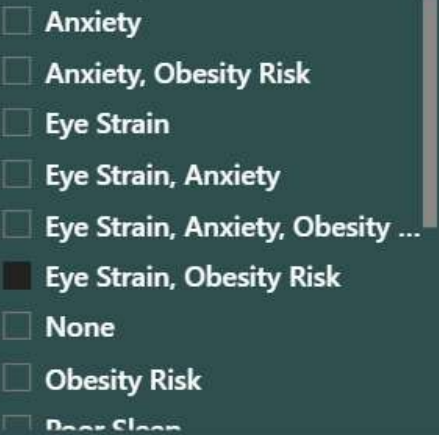
Device Usage & Health Impact Insights

Rural

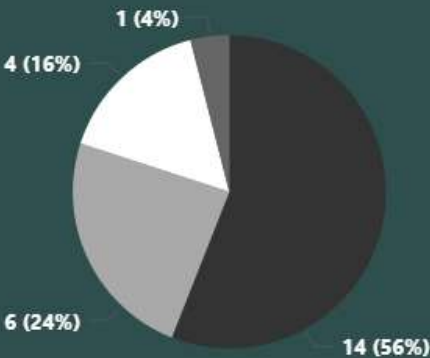
Health Issues by Device Type



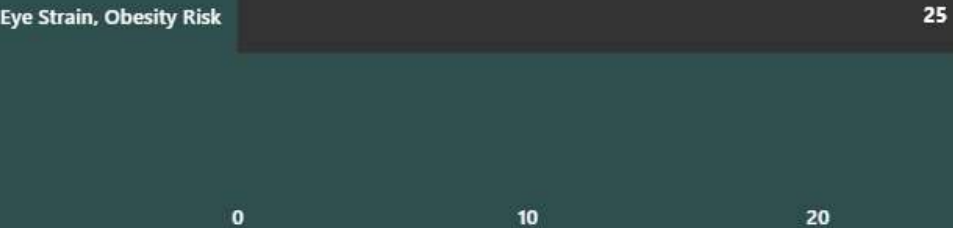
Health Impacts



Primary Device Used by Children



Common Health Impacts Due to Screen Usage



Educational vs Recreational Usage by Age

