

Sample Product

FOR MAGENTO 2



[Sample product – Magento 2](#)

[USER MANUAL](#)

Supported Version: 2.0, 2.1, 2.2, 2.3

Table Of Contents

Preface:.....	3
Installation:	4
Option 1	4
Option 2	5
Backend Example.....	6
Extension Configuration:.....	6
Use this path for Add Sample Product:	6
Frontend Example:	7
Product Details page:	7
Shopping Cart Page:	8
Customer Account - Order Detail Page:	9
Backend Orders View:	10
Thank you!.....	11

Preface:

Store Admin can Sell Sample Products with custom price added from admin. So customers can buy a sample product.

Installation:

There are two ways of installing extension in magento2.

- 1) Using COMMAND LINE.
- 2) Manually install extension.

Option 1: Magento 2 install extension using COMMAND LINE (Recommended)
Follow below steps to install extension from the command line.

Step 1: Download the extension and unzip it.

Step 2: Upload it to code directory in your magento installation's app directory. If code directory does not exists then create.

Step 3: Disable the cache under System -> Cache Management.

Step 4: Enter the following at the command line: `php bin/magento setup:upgrade`

Step 5: Once you complete above steps log out and log in back to the admin panel and switch to Stores -> Configuration -> Mageants -> Sample product, the module will be displayed in the admin panel.

Option 2: Magento 2 install extension manually

Step 1: Download the extension and unzip it.

Step 2: Upload it to code directory in your magento installation's app directory. If code directory does not exists then create.

Step 3: Disable the cache under System -> Cache Management Edit app/etc/config.php file and add one line code:

`'Mageants_SampleProduct' => 1`

Step 4: Disable the cache under System -> Cache Management

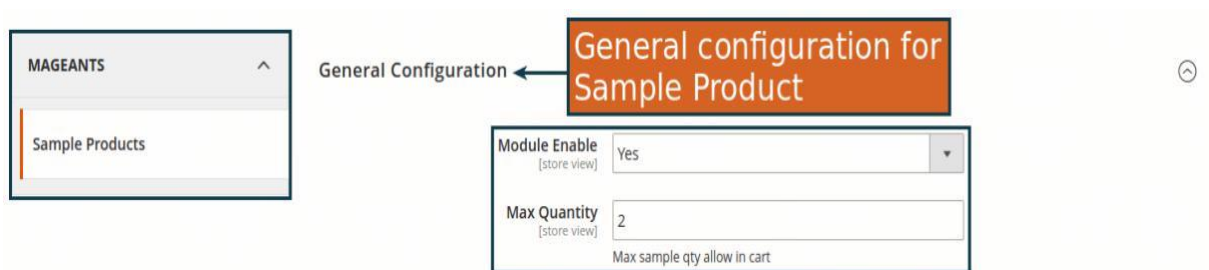
Step 5: Once you complete above steps log out and log in back to the admin panel and switch to Stores -> Configuration -> Mageants -> Sample product, the module will be displayed in the admin panel.

Backend Example:

After Installation of Extension login to magento admin panel to set configuration of the extension.

Extension Configuration:

To configure general extension settings. Please go to Store → Configuration → MageAnts Extensions → Sample Product and expand the Settings section.

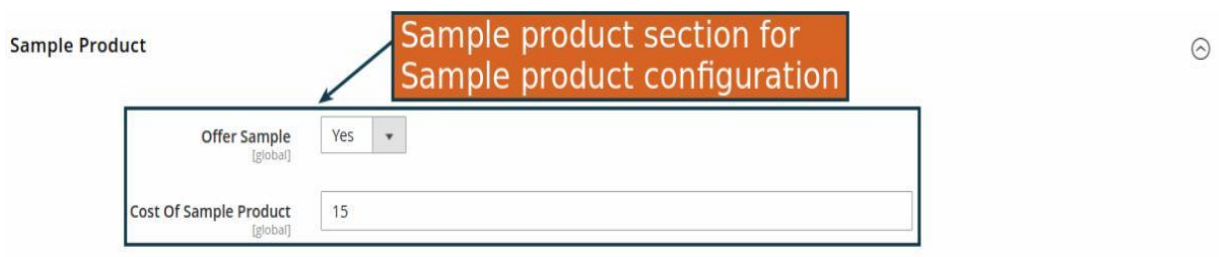


Once you have done Configuration setting, then go to manage product sections and Edit any Product for which you want to set sam-ple Product.

Use this path for Add Sample Product:

Admin-> Catalog-> Products -> Select any product -> Edit -> Sample Product.

Please refer below image for Sample Product setting.

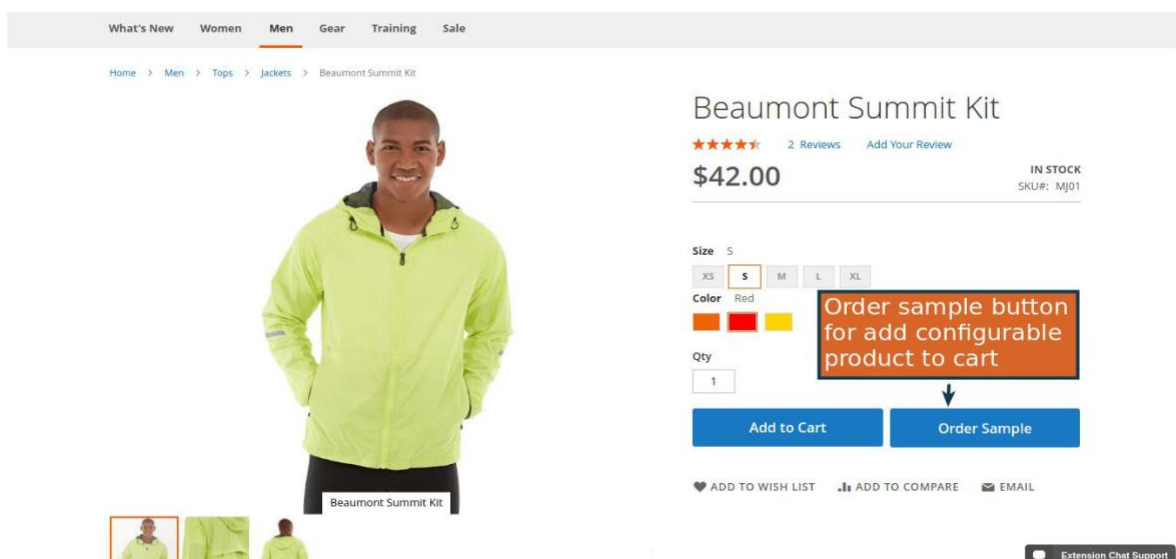
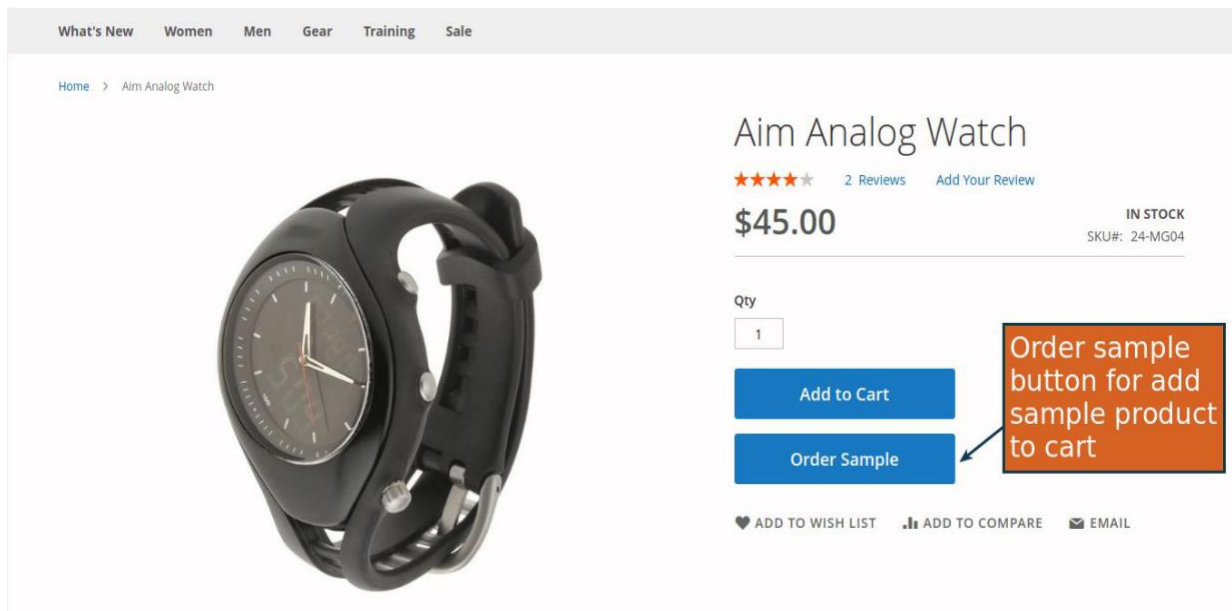


Frontend Example:

Below are some screen shot of Extension Functionality on Frontend.

Product Details page:


The Sample Product module is enabled, then show order sample button in product listing & the details page so customers can easily add sample product on shopping card.



Shopping Cart Page:

Sample Products are highlighted with "Sample order: Yes" to differentiate from normal products. Also the QTY is fixed to 1. User not allowed to change the QTY of sample Product.

Shopping Cart

Item	Price	Qty	Subtotal
 <div> Aim Analog Watch Sample Order: - Yes </div>	\$15.00	1	\$15.00

[Apply Discount Code](#)
[Update Shopping Cart](#)

Summary

Estimate Shipping and Tax

Subtotal	\$15.00
Tax	\$0.00
Order Total	\$15.00

[Proceed to Checkout](#)
[Check Out with Multiple Addresses](#)


Sample product with sample order Label and sample price

Update Cart sample product Qty more than sample product max qty configuration.

Shopping Cart

If customer update the qty for sample product and if it's more then display the error message

 You can not order more then 2 Sample Product.

Item	Price	Qty	Subtotal
 <p>Aim Analog Watch</p> <p>Sample Order: - Yes</p>	\$15.00	1	\$15.00

Summary

Estimate Shipping and Tax	
Subtotal	\$15.00
Tax	\$0.00
Order Total	\$15.00

[Proceed to Checkout](#)

[Check Out with Multiple Addresses](#)

[Update Shopping Cart](#)

[Apply Discount Code](#)

Customer Account - Order Detail Page:

Customer can easily differentiate sample products and normal products in order, invoice, and other detail pages.

Order # 0000000009

PENDING

December 16, 2019

[Reorder](#)

[Print Order](#)

Items Ordered

Product Name	SKU	Price	Qty	Subtotal
Test_SimpleProduct	Tesr_SimpleProduct	\$1.00	Ordered: 1	\$1.00
Sample Order - Yes				
Subtotal				\$1.00
Shipping & Handling				\$5.00
Grand Total				\$6.00

Backend Orders View:

Items Ordered

Product	Item Status	Original Price	Price	Qty	Subtotal	Tax Amount	Tax Percent	Discount Amount	Row Total
Test_SimpleProduct	Ordered	\$100.00	\$1.00	Ordered 1	\$1.00	\$0.00	0%	\$0.00	\$1.00

SKU: Test_SimpleProduct

Sample Order: - Yes

Admin login >> order view
page

Order Total

Notes for this Order

Status

Pending ▼

Comment

☐ Notify Customer by Email

☐ Visible on Storefront

Submit Comment

Order Totals

Subtotal	\$1.00
Shipping & Handling	\$5.00
Grand Total	\$6.00
Total Paid	\$0.00
Total Refunded	\$0.00
Total Due	\$6.00

Thank you!

you have any questions or feature suggestions, please contact us at:

<https://www.mageants.com/contact-us.html>

Your feedback is absolutely welcome!