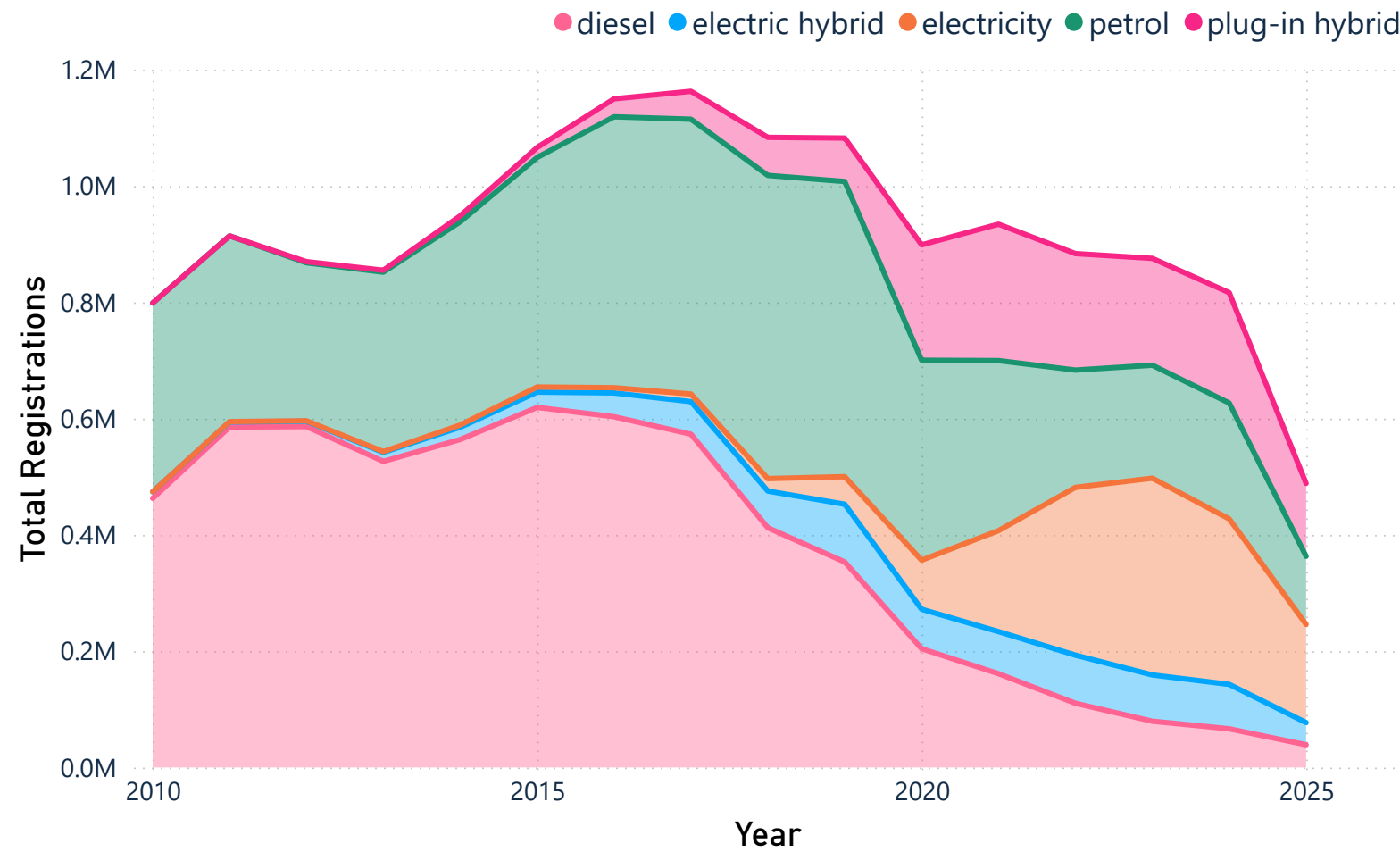


New Car Registrations by Year and Fuel



2010 2025



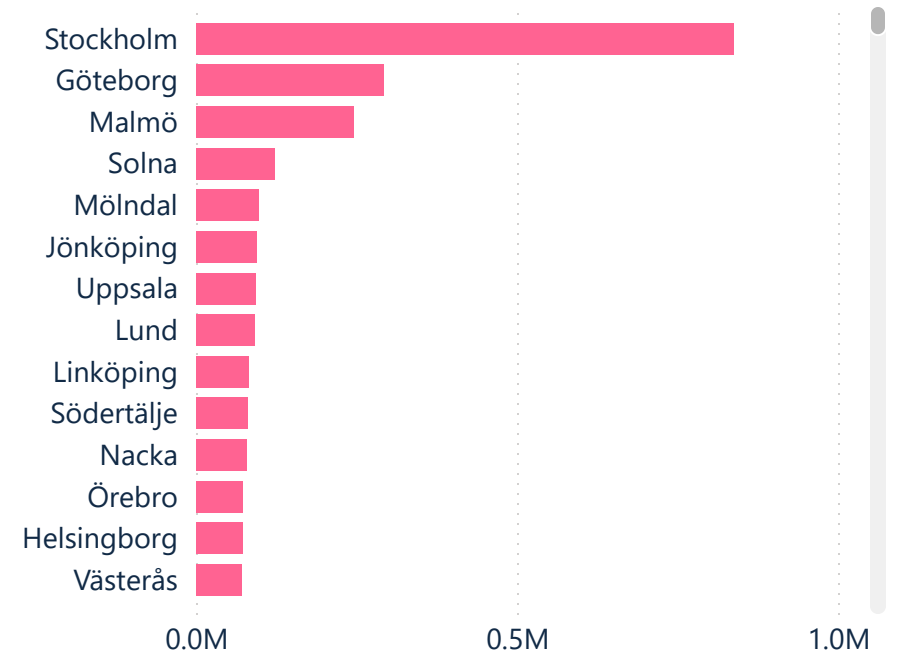
Total Registrations EV Share % Avg Disposable Income

15M

0.24

4.95

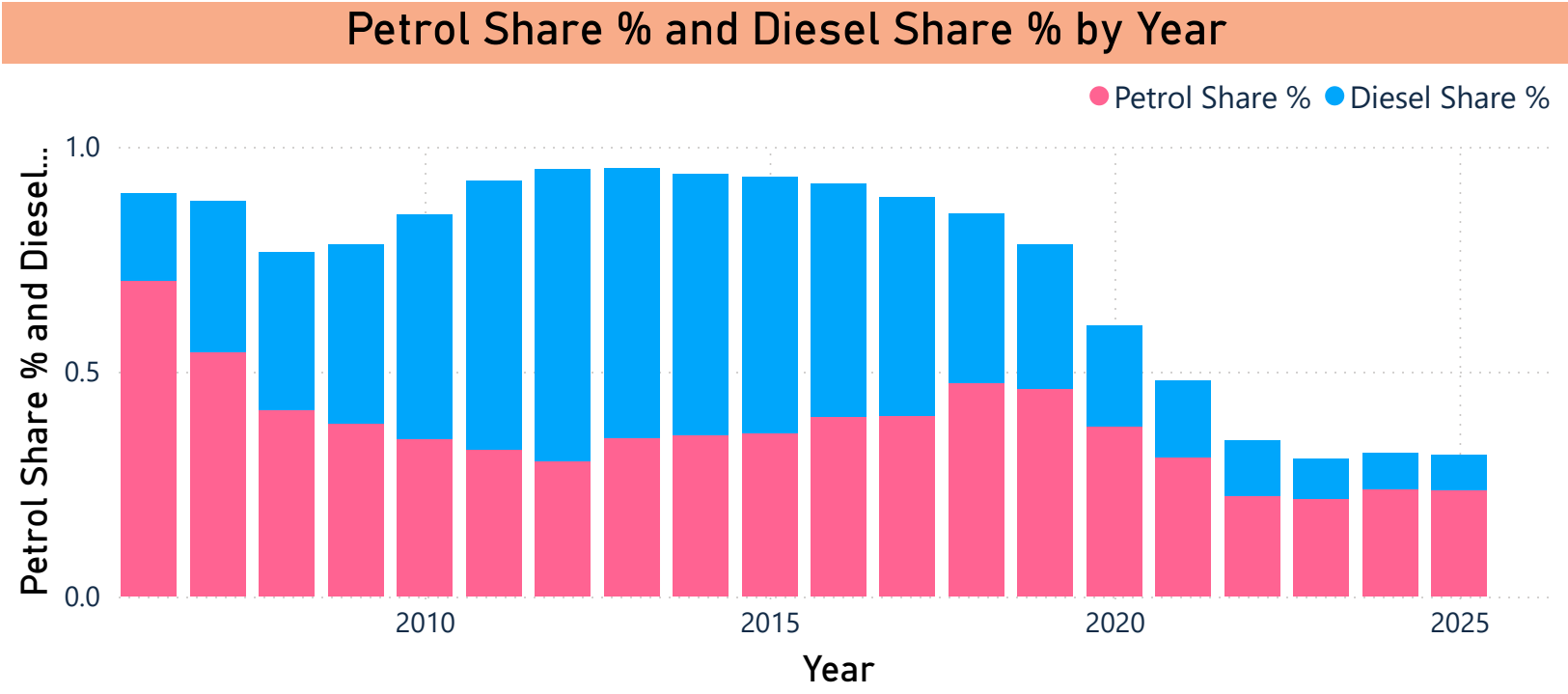
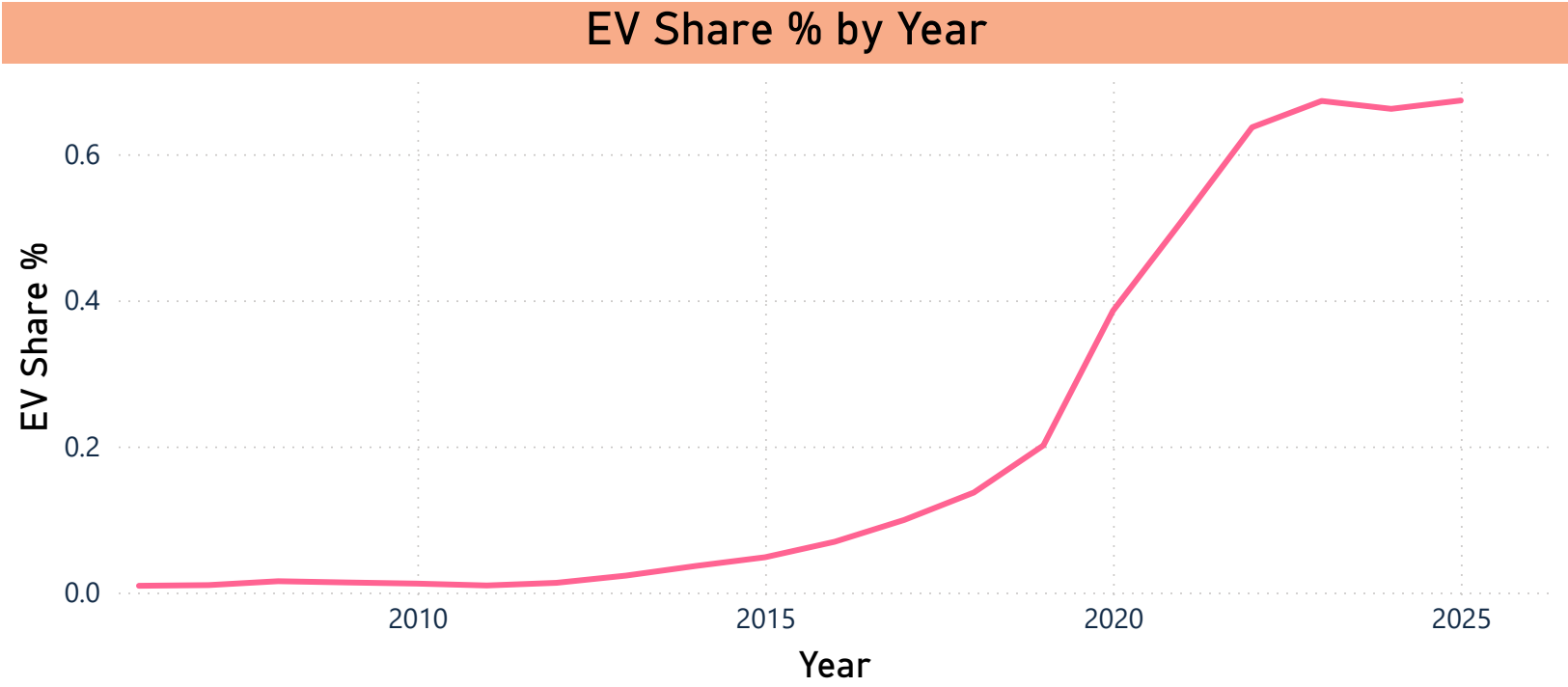
Total Registrations by region



Region

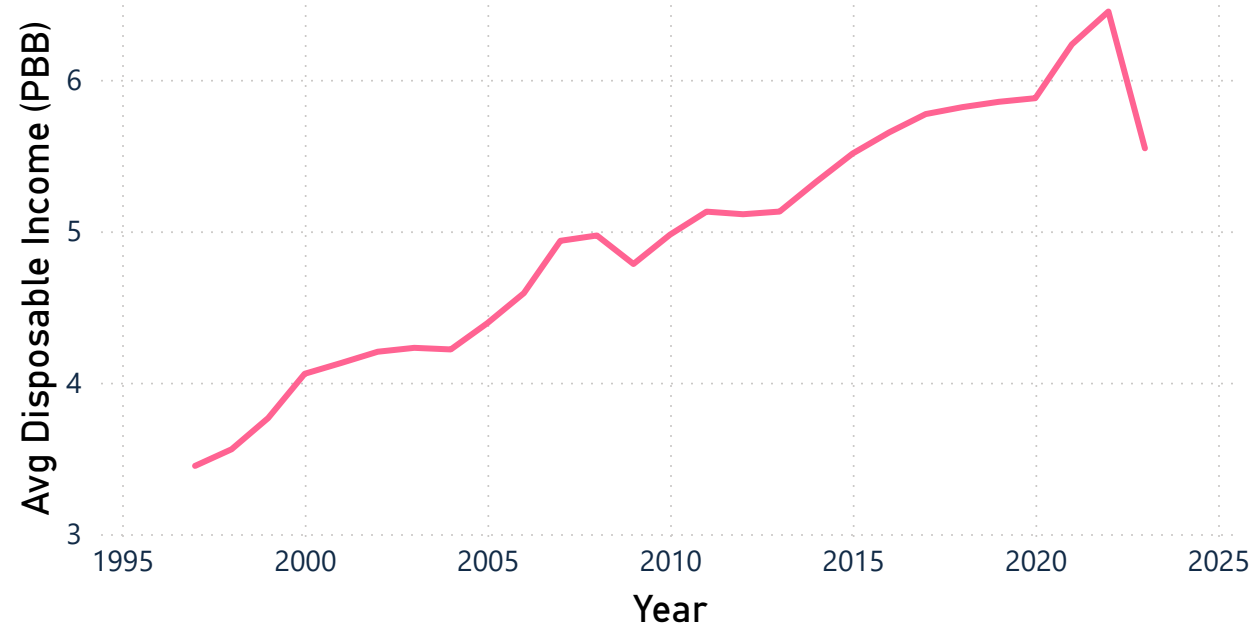
All

| | |
|-----------------|---------------------------|
| diesel | ethanol/ethanol flexifuel |
| electric hybrid | petrol |
| electricity | plug-in hybrid |

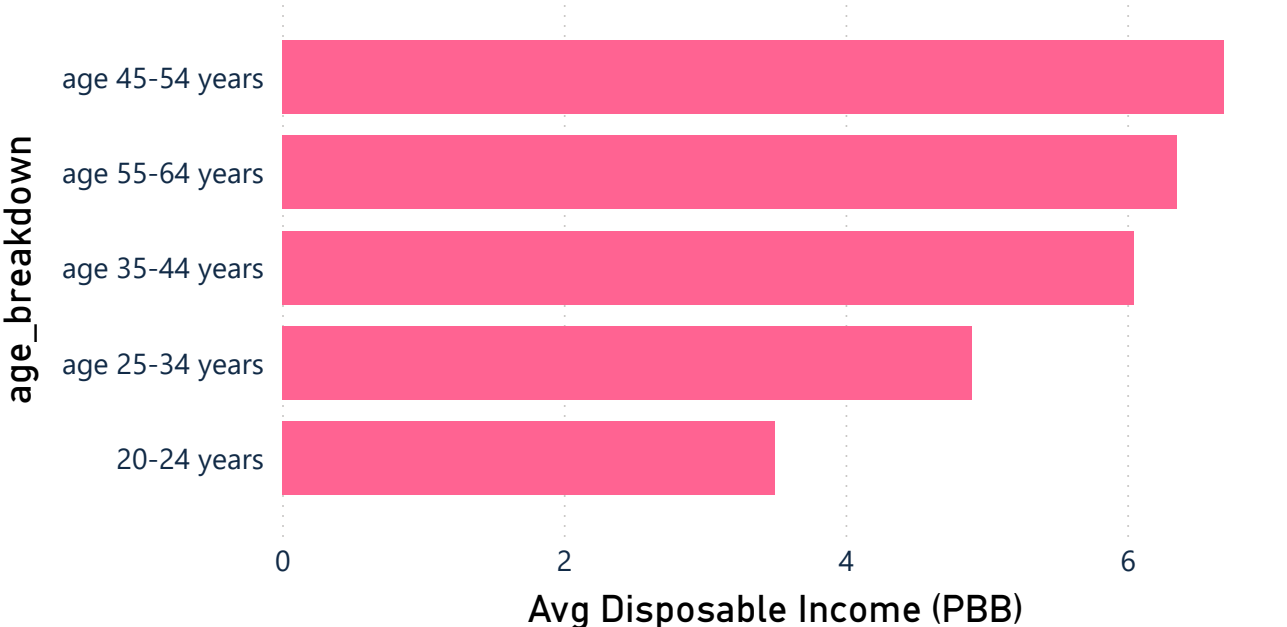


| Regions | | Latest Year 2025 | |
|--------------------------|------------|------------------|----------------|
| | | EV Share % | region |
| <input type="checkbox"/> | Ale | 0.90 | Nacka |
| <input type="checkbox"/> | Alingsås | 0.87 | Sollentuna |
| <input type="checkbox"/> | Alvesta | 0.87 | Täby |
| <input type="checkbox"/> | Aneby | 0.86 | Solna |
| <input type="checkbox"/> | Arboga | 0.84 | Danderyd |
| <input type="checkbox"/> | Arjeplog | 0.83 | Nordmaling |
| <input type="checkbox"/> | Arvidsjaur | 0.82 | Stockholm |
| <input type="checkbox"/> | Arvika | 0.79 | Upplands Väsby |
| <input type="checkbox"/> | Askersund | 0.79 | Vingåker |
| <input type="checkbox"/> | Avesta | 0.79 | Knivsta |
| <input type="checkbox"/> | Bengtsfors | 0.78 | Piteå |
| <input type="checkbox"/> | Berg | 0.77 | Lysekil |
| <input type="checkbox"/> | Bjurholm | 0.77 | Hällefors |
| <input type="checkbox"/> | Bjuv | 0.77 | Kalix |
| <input type="checkbox"/> | Boden | 0.77 | Hudiksvall |
| <input type="checkbox"/> | Bollebygd | 0.77 | Vaxholm |
| <input type="checkbox"/> | Bollnäs | 0.77 | Vännäs |
| <input type="checkbox"/> | Borgholm | 0.76 | Värmdö |
| <input type="checkbox"/> | Borlänge | 0.75 | Ulricehamn |
| <input type="checkbox"/> | Borås | 0.75 | Lidingö |
| <input type="checkbox"/> | Botkvrka | 0.74 | Huddinge |
| | | 0.74 | Ljusnarsberg |
| | | 0.74 | Vindeln |
| | | 0.74 | Älvsbyn |
| | | 0.74 | Mariestad |
| | | 0.73 | Åmål |
| | | 0.67 | |

Avg Disposable Income (PBB) by Year



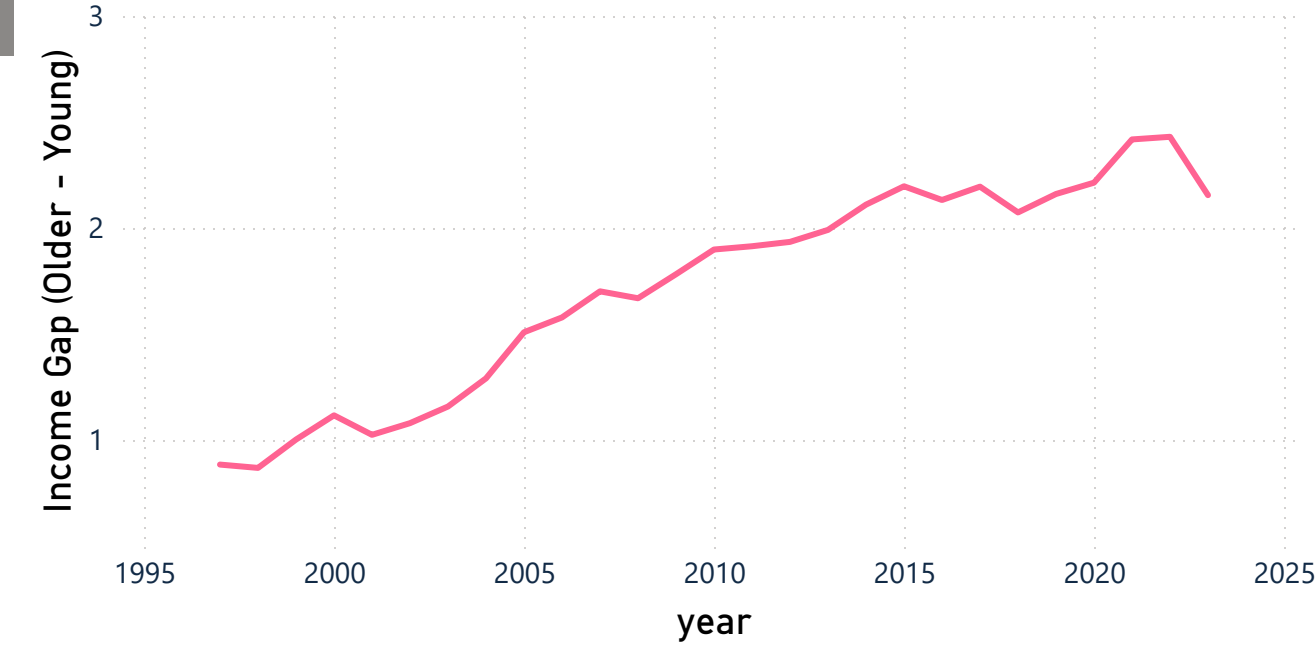
Avg Disposable Income by Age



Region

- ☐ Ale
- ☐ Alingsås
- ☐ Alvesta
- ☐ Aneby
- ☐ Arboga
- ☐ Arjeplog
- ☐ Arvidsjaur
- ☐ Arvika
- ☐ Askersund
- ☐ Avesta

Income Gap (Older - Young) by year



1997

2025



Top 10 Region

| region | Avg Disposable Income (PBB) |
|----------|-----------------------------|
| Danderyd | 11.59 |
| Lidingö | 8.29 |
| Täby | 7.09 |
| Nacka | 6.84 |
| Vaxholm | 6.60 |
| Lomma | 6.56 |
| Vellinge | 6.55 |
| Total | 7.26 |

Avg Disposable Income (PBB), EV Registrations and Total Registrations by Year

● Avg Disposable Income (PBB) ● EV Registrations ● Total Registrations

