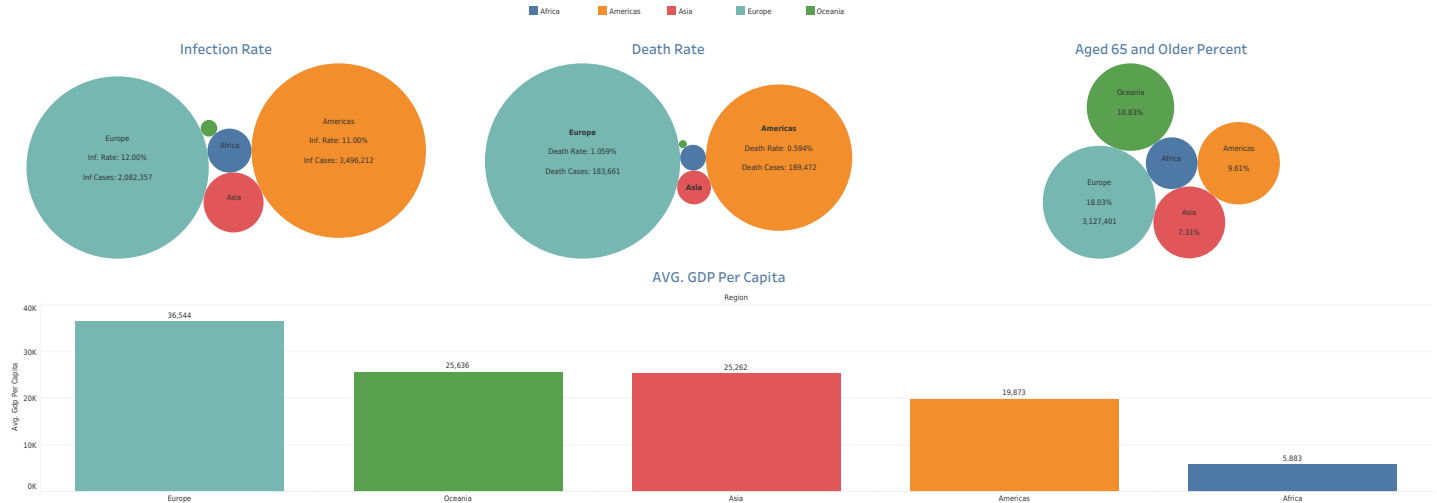
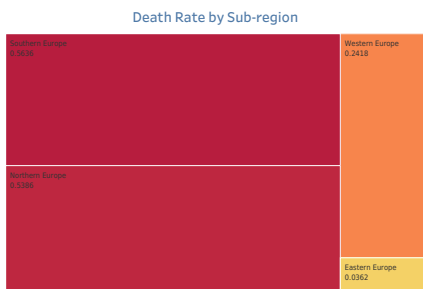
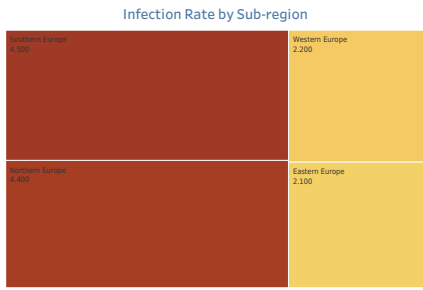
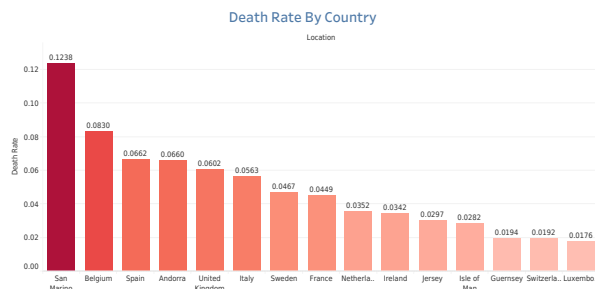
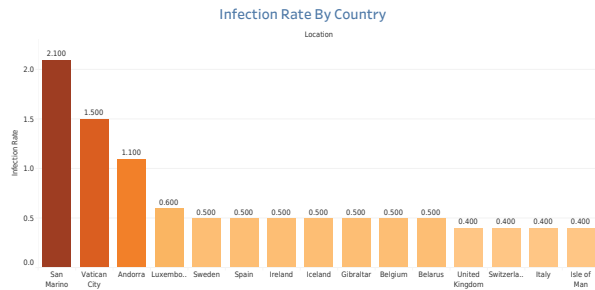
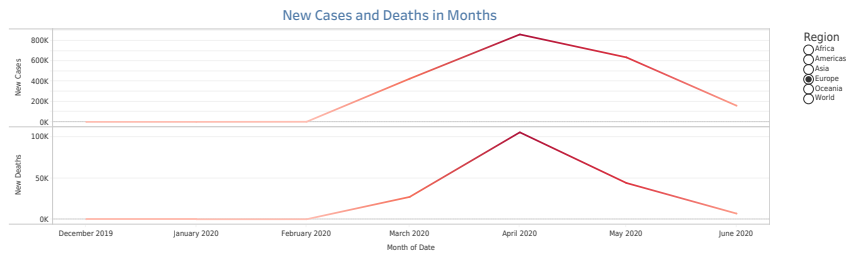
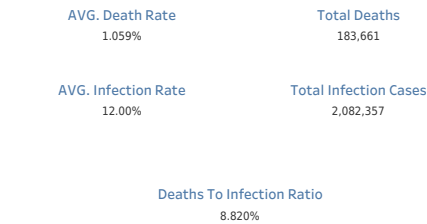


# Covid Dashboard

## Summary Statistics



## Infection and Death Rate by Region



## Total Cases by Country

Location	New Ca.	New De.
United Kingdom	290,190	40,883
Italy	235,561	34,043
Spain	244,136	30,972
France	156,123	29,296
Belgium	59,437	9,619
Germany	184,861	8,729
Russia	485,253	6,141
Netherlands	41,903	6,031
Sweden	45,924	4,717
Ireland	25,215	1,691
Switzerland	30,905	1,662
Portugal	35,638	1,492
Romania	20,749	1,345
Poland	27,560	1,183
Ukraine	27,856	810
Austria	14,502	672
Denmark	12,001	593
Hungary	4,017	550
Moldova	10,025	365
Czech Republic	9,751	328
Finland	7,025	324
Belarus	50,265	282
Serbia	11,965	250
Norway	8,563	239
Greece	3,058	183
Bulgaria	2,889	167
Bosnia and Herzegovina	2,727	159
Macedonia	3,242	157
Luxembourg	4,046	110
Slovenia	1,486	108
Croatia	2,247	106
Lithuania	1,937	72
Estonia	1,947	69
Andorra	852	51
San Marino	706	42
Albania	1,299	34
Kosovo	1,263	21
Jersey	313	30
Slovakia	1,531	28
Latvia	1,089	26
Isle of Man	336	24
Guernsey	252	13
Iceland	1,807	10
Montenegro	324	9
Malta	634	9
Monaco	96	5

