




Example Test Jig Photos:



Plated through hole – consult data sheet for size (1.5mm ?)
Can go straight into unpopulated through hole connector pads.





Exposed pad – bigger = more reliable (2mm)


<https://learn.adafruit.com/how-to-build-a-testing-fixture/solder-pogo-pins>



829-22-002-20-001101
CONNECTOR, HEADER, 2POS, 1ROW, 2.54MM







<https://youtu.be/mVW83boEbE0?t=53>