

(Cumulative) Cross-Predictability

Top colocator

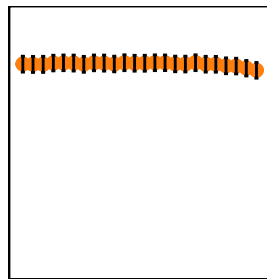

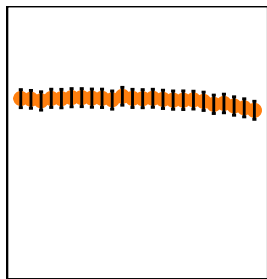
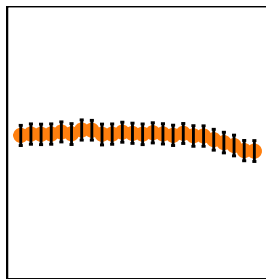
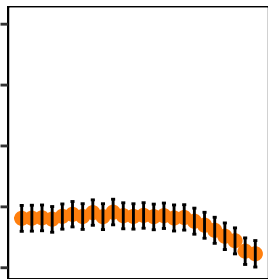
Top-2 colocators

Top-3 colocators

Top-4 colocators

Top-5 colocators

80.0%  
75.0%  
70.0%  
65.0%  
60.0%



Top-6 colocators





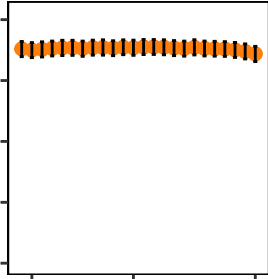
Top-7 colocators

Top-8 colocators

Top-9 colocators

Top-10 colocators

80.0%  
75.0%  
70.0%  
65.0%  
60.0%



Time lag (hour)

1

6

12

1

6

12

1

6

12

1

6

12

1

6

12