

LOK SABHA ANALYSIS 2019

total winners

total criminal cases

total voters



top 10
10

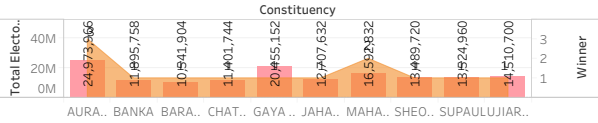
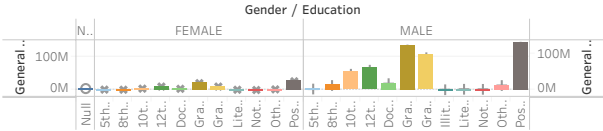
Total winners
539

Total criminal cases
2,018

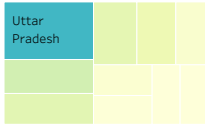
TOTAL VOTERS
594,240,703

gender & education vise general votes

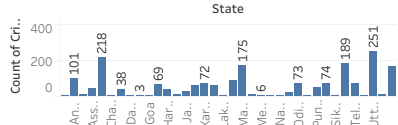
constituency wise winners and electors



state wise winner



state wise criminal cases



state wise general votes & postal votes

State	100M	0M	0	0K	400K
General Votes			zero		
Postal Votes					

party
wise
winner



Winners By Education and Category

Category	Education						
	Null	5th Pass	8th Pass	10th Pa..	12th Pa..	Doctora..	Gradua..
Null	0						
GENERAL		2	8	35	49	17	103
SC		1	3	8	10	6	18
ST		1	1	2	10	0	11