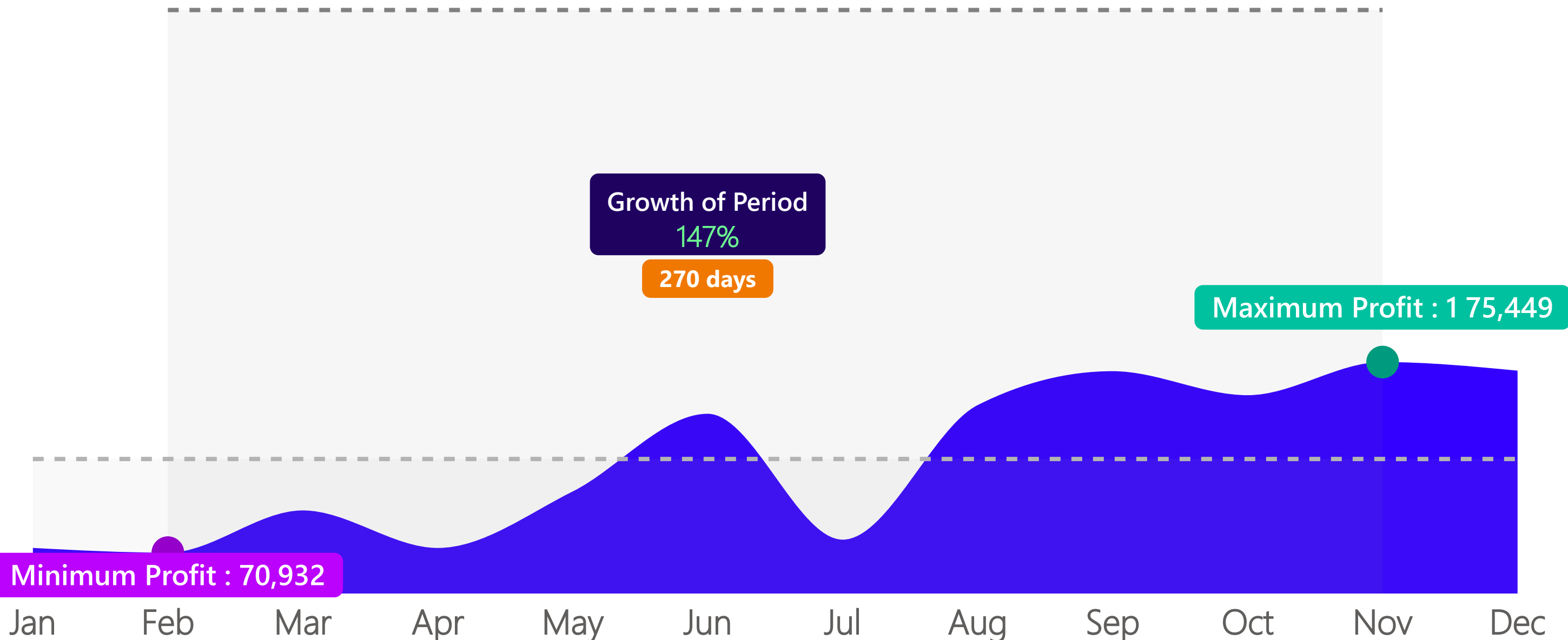


All

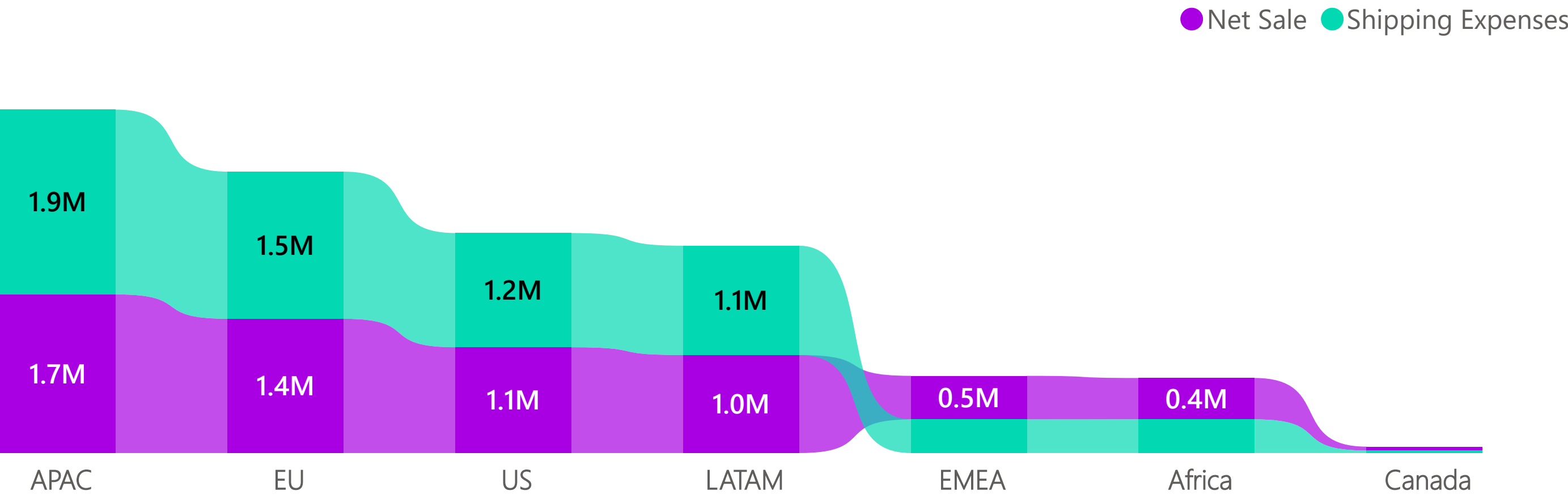
All

All

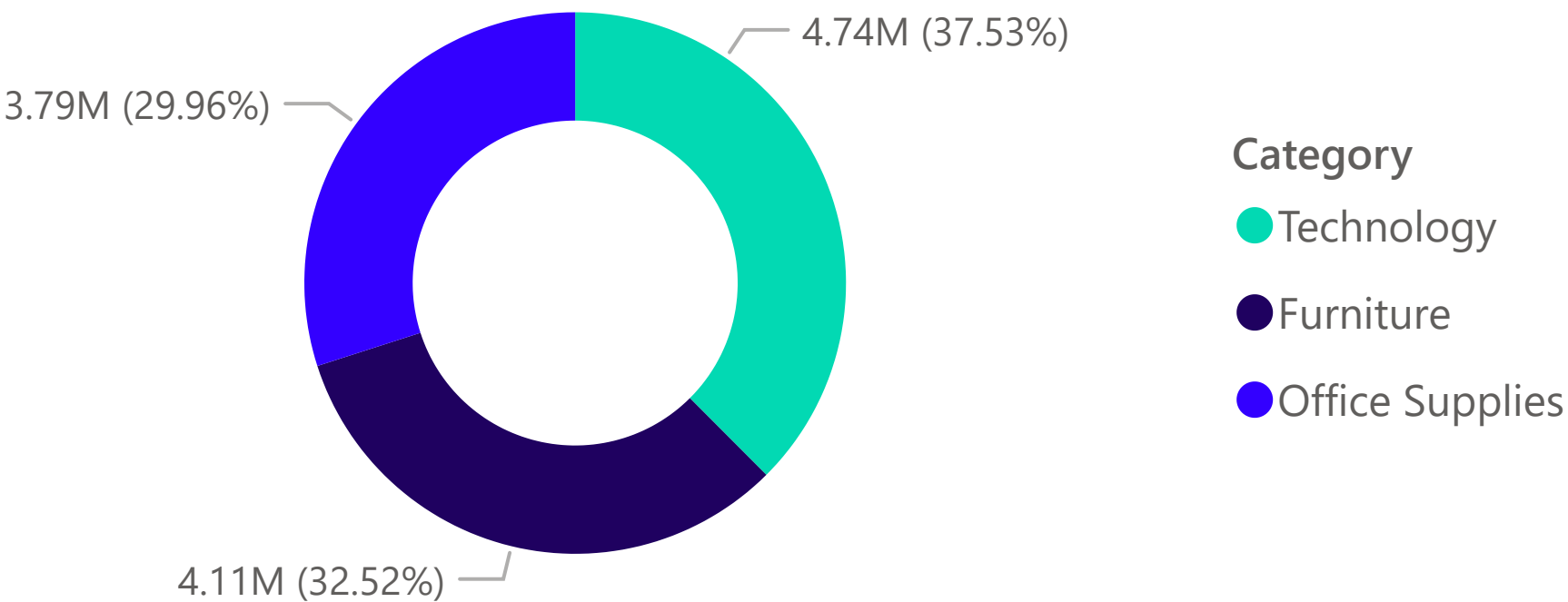
Trend of the profit over a period ( Current Year Selection : All )



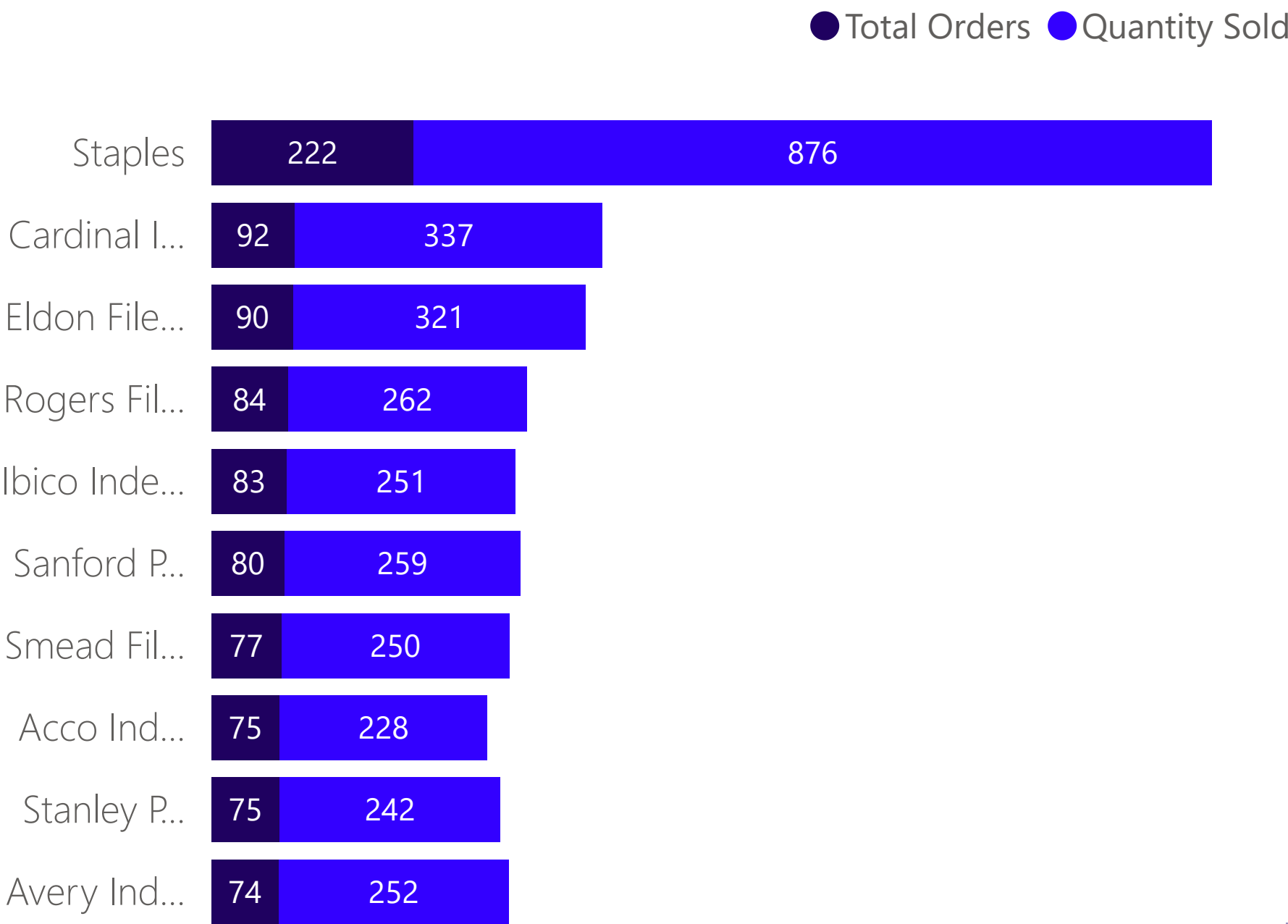
Comparision of Net Sales and Shipping Expenses ( Current Year Selection : All )



Total Sale by Category



Total Orders and Quantity Sold by Products






Orders  
1490

All orders shipped : 1490

Best Selling Product : Stanley  
Pencil Sharpener, Water Color



Quantity  
6K

Maximum Sold Quantity (Day) : 83

Region of Most Ordered Placed :  
Central



Sale  
127.59K

The Net Sale : 58.58K

Total Profit : 20.08K

Highest sale category : Office

Year-Month	Quantity	Shipping Expenses	Sale	Running Sale	YTD Sales	Profit
2014 Jan	330	5,098.36	7,851.90	252,356.21	7,851.90	1,583.41
2014 Feb	256	2,558.97	5,874.74	258,230.95	13,726.64	766.70
2014 Mar	369	4,091.47	8,232.56	266,463.51	21,959.20	1,017.05
2014 Apr	328	4,471.81	7,176.12	273,639.63	29,135.32	1,172.08
2014 May	349	3,122.12	7,658.14	281,297.77	36,793.46	1,046.65
2014 Jun	572	6,952.37	13,646.06	294,943.83	50,439.52	2,091.79
2014 Jul	375	3,884.00	8,183.30	303,127.13	58,622.82	1,221.73
2014 Aug	531	7,333.47	14,120.83	317,247.96	72,743.65	2,088.10
2014 Sep	661	9,385.85	15,586.09	332,834.05	88,329.73	3,176.11
2014 Oct	432	4,870.41	9,033.71	341,867.76	97,363.45	1,336.01
2014 Nov	726	10,215.24	15,885.23	357,752.99	113,248.67	2,764.96
2014 Dec	705	7,023.61	14,338.98	372,091.97	127,587.65	1,819.17
Total	5634	69,007.68	127,587.65	372,091.97	127,587.65	20,083.76

All

Art

All

Sale and Profit by Region



Customers and Orders by Segment



Net Sale by Customer

