

# Credit Card Transaction Report

Total Revenue

57M

Total Interest

8M

Transaction Amount

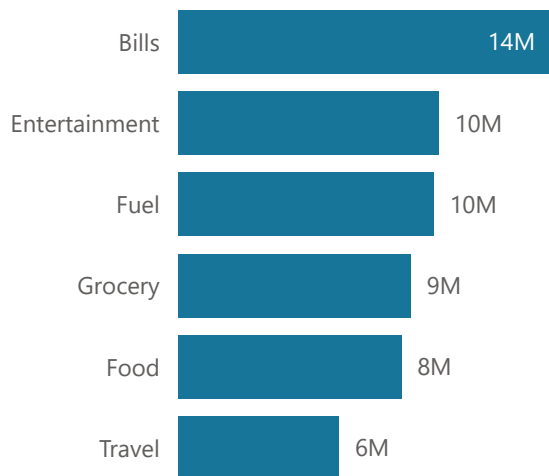
46M

Transaction Count

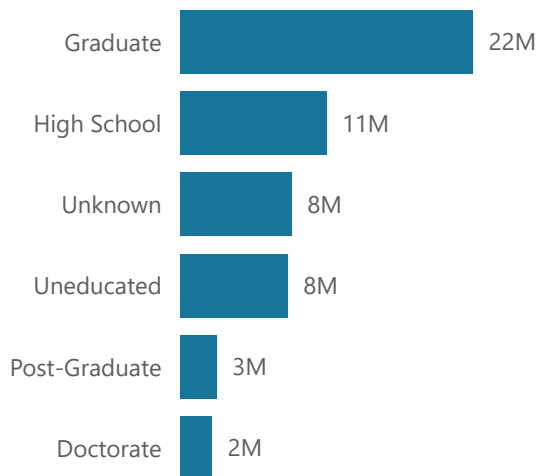
667K

card_category	Sum of Revenue	Sum of total_trans_amt	Sum of interest_earned
Blue	47188612	37840749	6614173
Silver	5659109	4647596	821923
Gold	2533682	2091362	384755
Platinum	1135608	953314	161629
Total	56517011	45533021	7982480

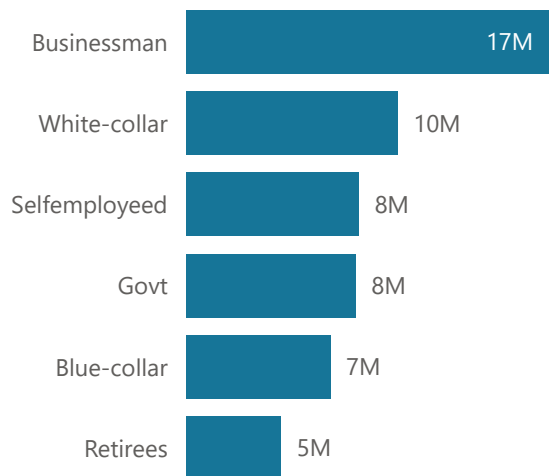
Revenue by Expense Type



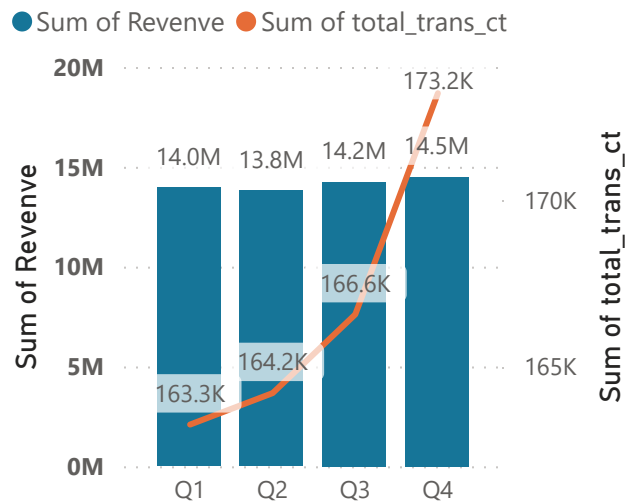
Revenue by Education Level



Revenue by Customer Job



QTR Revneue and Total\_trans\_count



Week\_Start\_Date

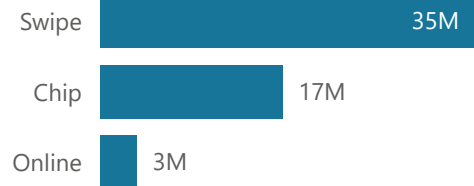
All

F M

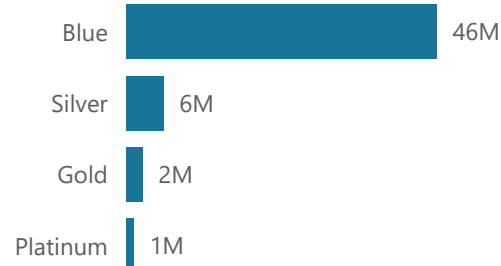
Silver Blue Gold Platinum

Med Low High

Revenue by Use Chip



Revenue by Card Category



# Credit Card Customer Report

Q4

Q3

Q2

Q1

Week\_Start\_Date

All

Revenue

57M

Interest

8M

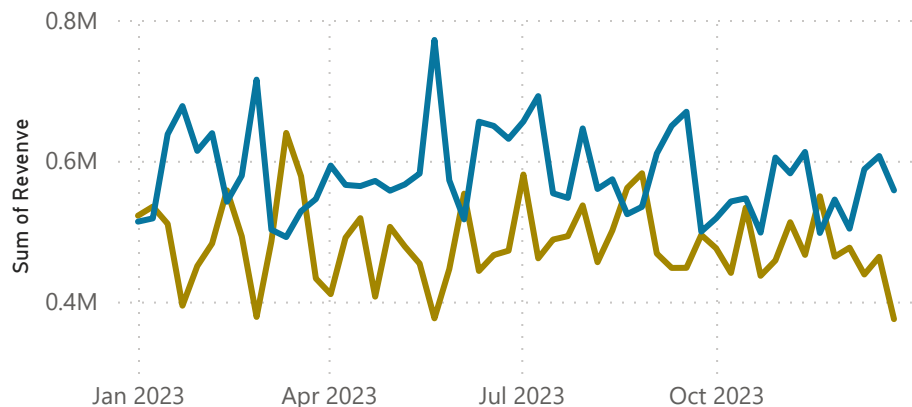
Income

576M

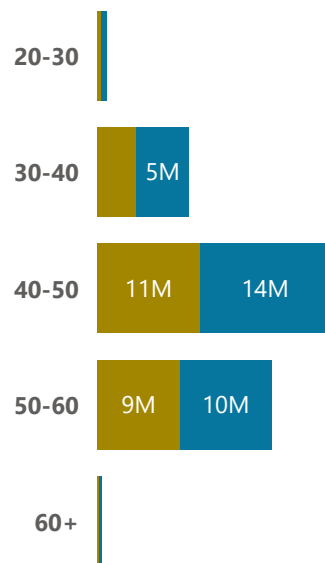
CSS

3.19

Revenue by Week



Revenue by Age Group



M

30M

F

25M

Swipe

Online

Chip

Silver

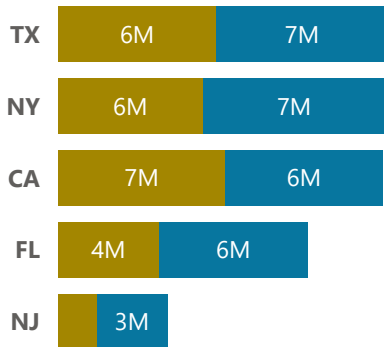
Blue

Gold

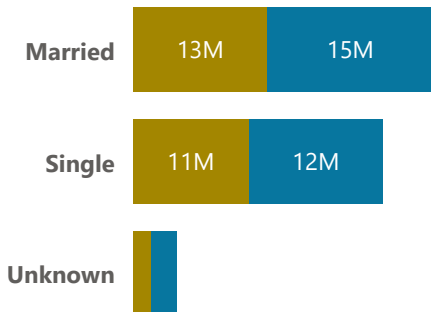
Platinum

customer_job	Sum of Revenue	Sum of interest_earned	Sum of income
Businessman	17387832	2539390	186959919
White-collar	10114656	1441074	103930055
Govt	8111701	1160016	88773989
Selfemployeed	8261758	1119742	75313288
Blue-collar	6904279	952801	72262158
Retirees	4535184	630359	48675030
<b>Total</b>	<b>55315410</b>	<b>7843382</b>	<b>575914439</b>

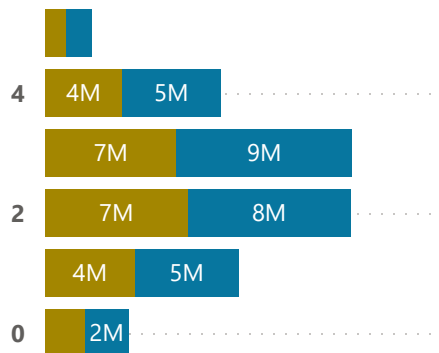
Top 5 State



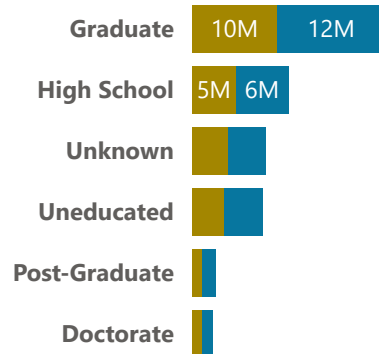
Revenue by Marital



Revenue by Dependent Count



Revenue by Education



Revenue by Income

