

# \$24.9M

## REVENUE

**\$10.5M**

# PROFIT

25.2K

## ORDERS

2.2%

## Orders by Category

**OrdersRevenueReturn %**

Water Bottle - 30 oz.	3,983	\$39,755	1.95%
Patch Kit/8 Patches	2,952	\$13,506	1.61%
Mountain Tire Tube	2,846	\$28,333	1.64%
Road Tire Tube	2,173	\$17,265	1.55%
Sport-100 Helmet, Red	2,099	\$73,444	3.33%
AWC Logo Cap	2,062	\$35,882	1.11%
Sport-100 Helmet, Blue	1,995	\$67,120	3.31%
Fender Set - Mountain	1,975	\$87,041	1.36%
Sport-100 Helmet, Black	1,940	\$65,270	2.68%
Mountain Bottle Cage	1,896	\$38,062	2.02%

## Monthly Returns

**\$1.83M**

Prev Month: \$1.77M(+3.31%)

2,146

Prev Month: 2165(-0.88%)

166

Prev Month: 169(+1.78%)

Most Returned Product Type:

## Tires and Tubes

## Shorts

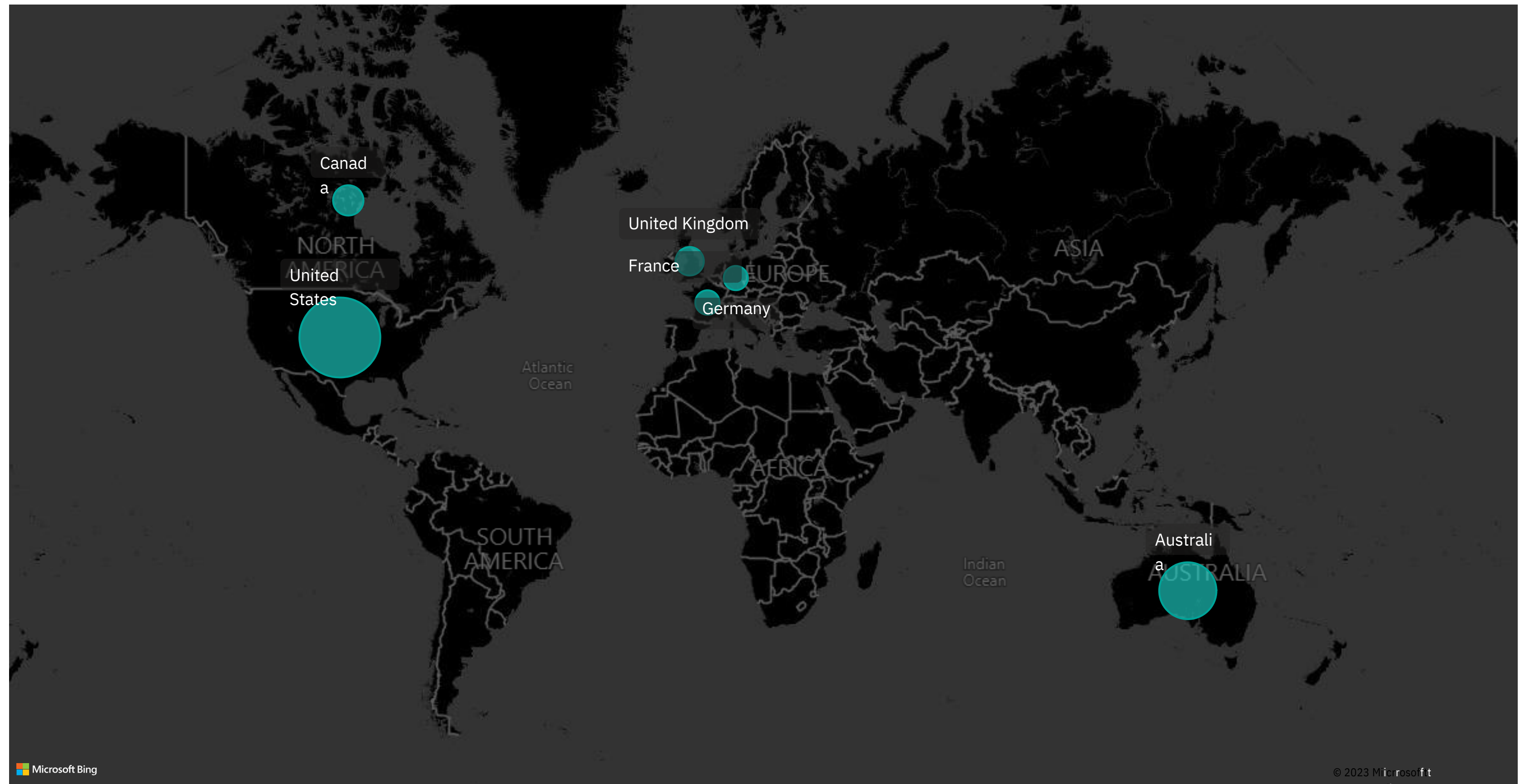
Select all

Europe

Desktop

North America

Pacific



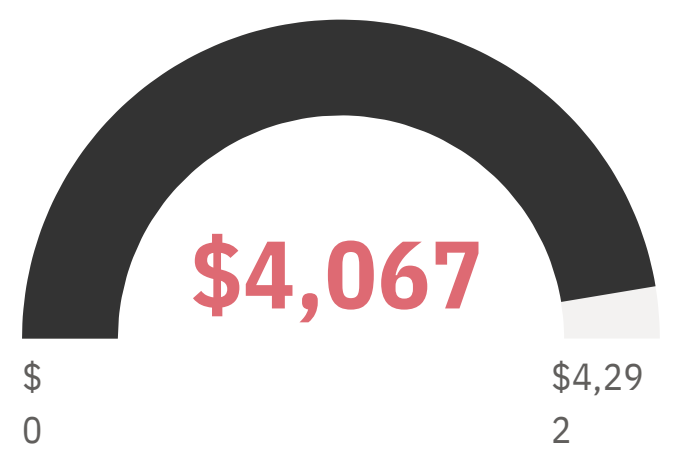
Selected Product:

Water Bottle -  
30 oz.

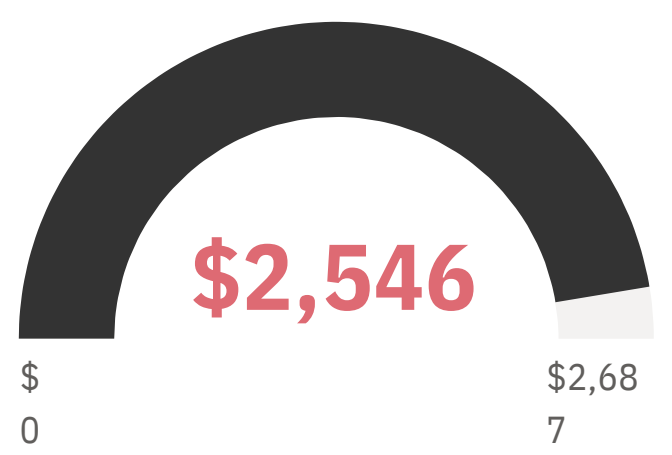
Monthly Orders vs. Target




Monthly Revenue vs. Target



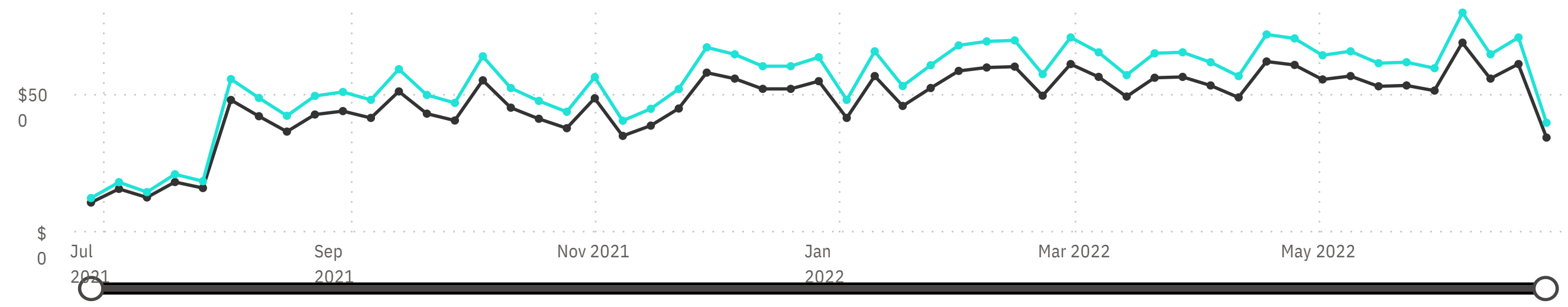
Monthly Profit vs. Target



Price Adjustment (%)

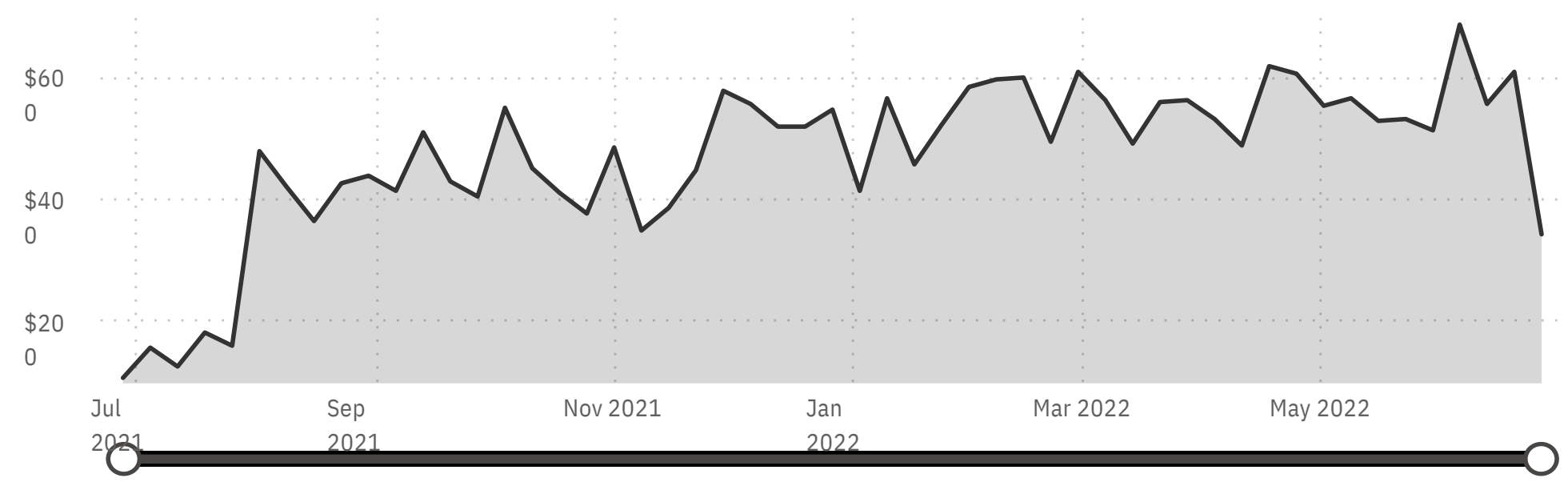


● Total Profit ● Adjusted Profit



Product Metric Selecti...

- ☐ Orders
- ☐ Revenue
- ☐ Profit
- ☐ Returns
- ☐ Return %



**Report Summary**

Total orders for Water Bottle - 30 oz. were 404

Adjusted Profit (230.30% increase) and Total Profit (230.30% increase) both trended up between Monday, June 28, 2021 and Monday, June 27, 2022.

Profit experienced the longest period

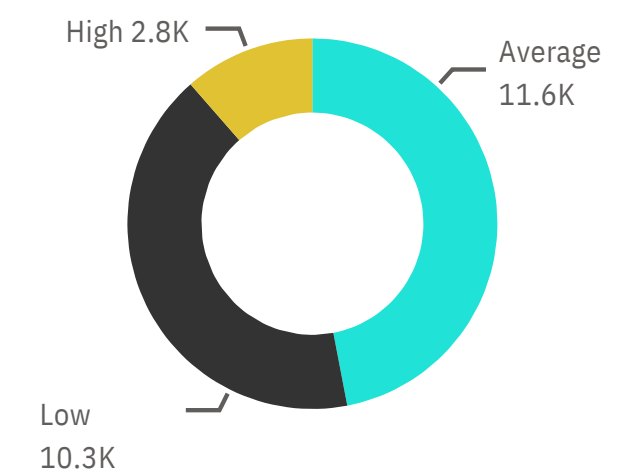
17.4K

UNIQUE CUSTOMERS

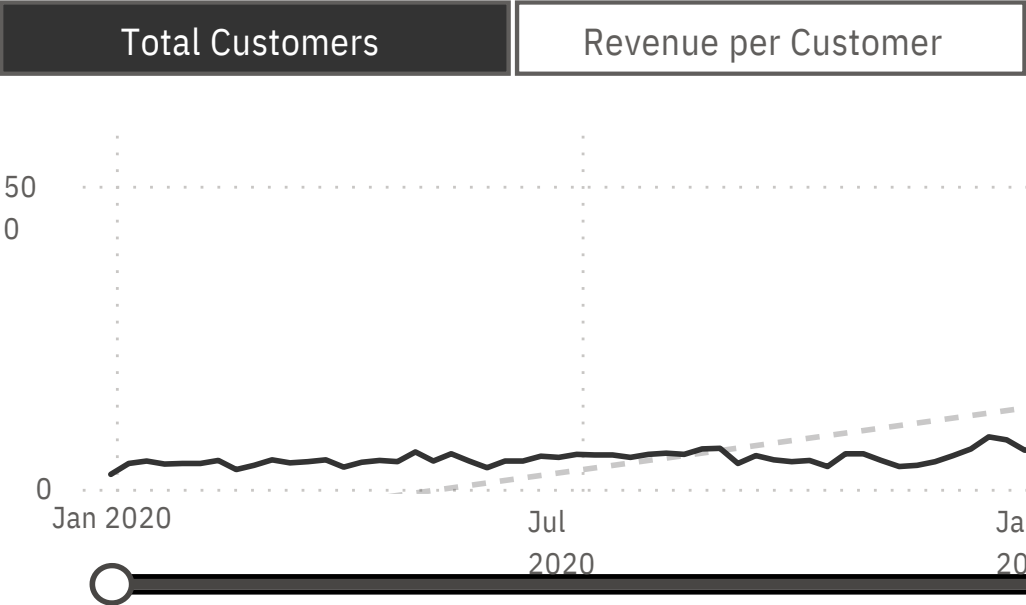
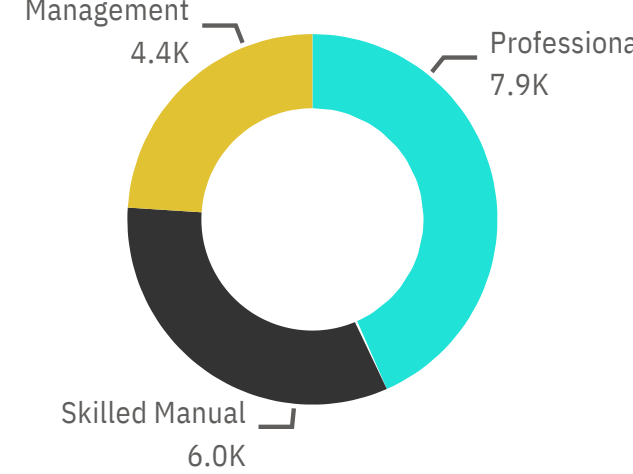
\$1,431

REVENUE PER CUSTOMER

Orders by Income Level



Orders by Occupation



Top 100 Customers

Customer Key	Full Name	Orders	Revenue
11433	Mr. Maurice Shan	6	\$12,408
11439	Mrs. Janet Munoz	6	\$12,015
11241	Mrs. Lisa Cai	7	\$11,330
11417	Mrs. Lacey Zheng	7	\$11,086
11420	Mr. Jordan Turner	7	\$11,022
11242	Mr. Larry Munoz	7	\$10,852
13263	Mrs. Kate Anand	4	\$10,437
12655	Mr. Larry Vazquez	4	\$10,395
11425	Mrs. Ariana Gray	6	\$10,391
12631	Mr. Clarence Gao	4	\$10,332
12650	Mr. Aaron Wright	4	\$10,329
13405	Mr. Ethan Bryant	4	\$10,309
11429	Mr. Marco Lopez	6	\$10,290
12632	Mrs. Bonnie Nath	4	\$10,283
11245	Mr. Ricky Vazquez	4	\$10,166
11237	Mr. Clarence Anand	4	\$10,065
11428	Mrs. Deanna Perez	4	\$9,762
11427	Mrs. Desiree Dominguez	4	\$9,718
11423	Mrs. Jasmine Stewart	4	\$9,717
Total		1,272	\$615,329



Top Customer (by Revenue):

Mr. Maurice Shan

Orders:

6

Revenue:

\$12.4K



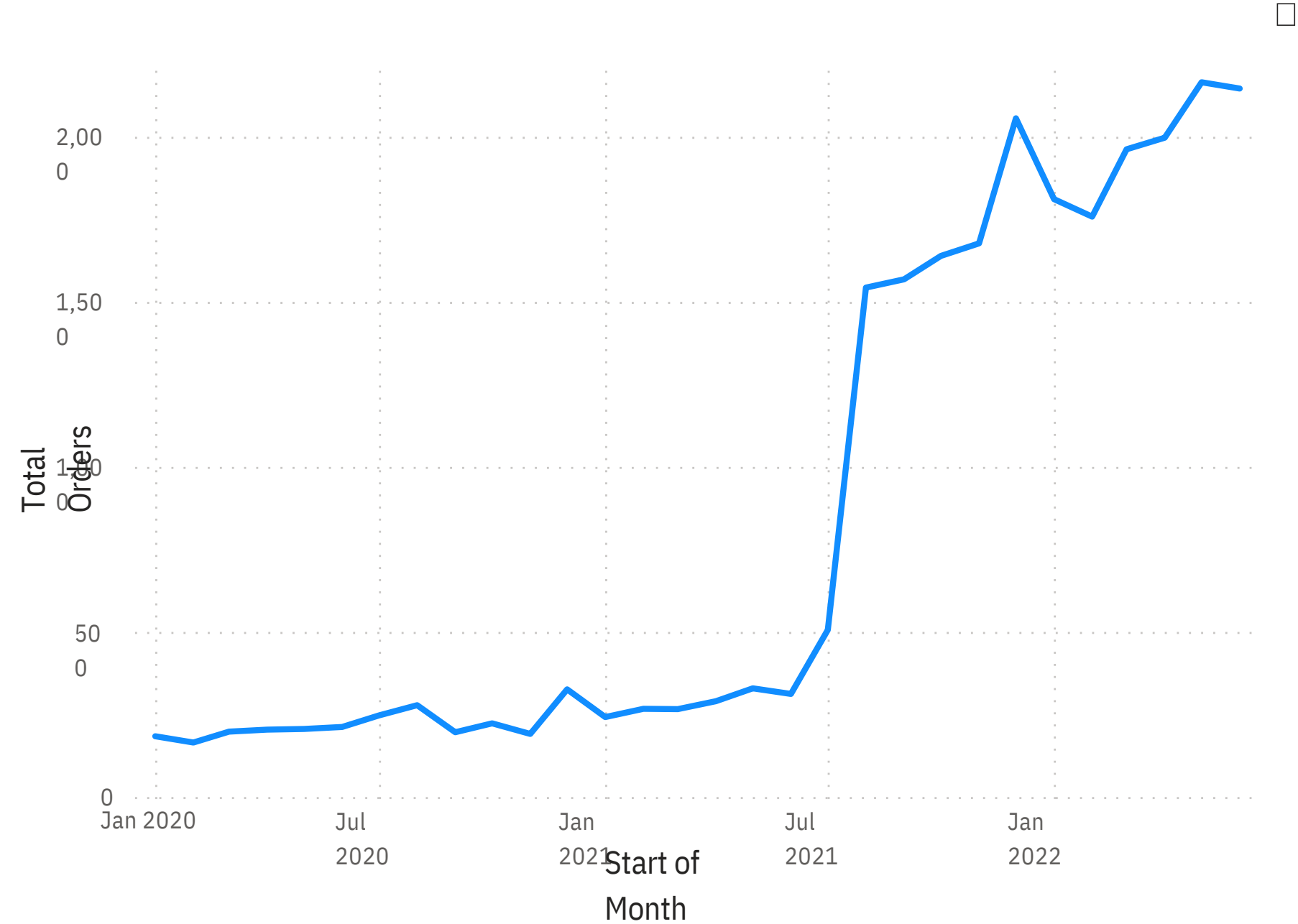
Among customers in skilled manual roles in 2022, Ruben Suarez drove the most revenue at \$4,683

Help Q&A understand people better by adding synonyms.

Add synonyms now

Orders by month

Showing results for **Total orders sorted by** calendar lookup start of month



CategoryName	Total Orders
Accessories	16,983
Bikes	13,929
Black	5,062
Blue	1,263
Red	1,912
Silver	2,562
Yellow	3,130
Clothing	6,976
Total	25,164

?

•



1.62



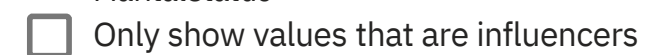
1.59



→ 1 10


1.09

X



—

•



\$478

