

ABOUT JIRA BUG TRACKING

Bug and issue tracking tools help software teams find, record, and track bugs in their software.

It's critical that everyone on your team is able to find and record bugs, and even more important, assign them to the right team members at the right time.

It gives your team a single view of all items in the backlog, regardless of whether the work item is a bug or a task related to new feature development. Having a single source of truth of all issue types helps teams prioritize against their big picture goals, while continually delivering value to their customers.

Epic: Epics track collections of related bugs, stories, and tasks.

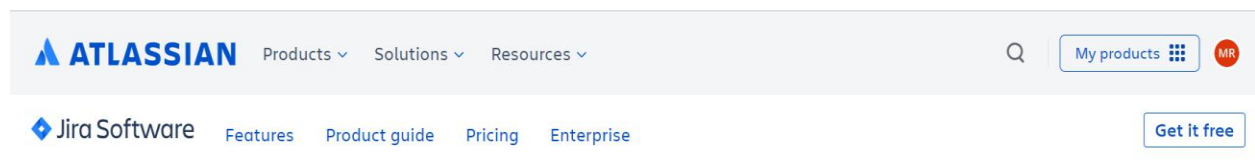
Story: Stories track functionality or features expressed as user goals.

Bug: Bugs track problems or errors.

Task: Tasks track small, distinct pieces of work.

Sub Task: Subtasks track small pieces of work that are part of a larger task.

Link: <https://www.atlassian.com/software/jira/features/bug-tracking>

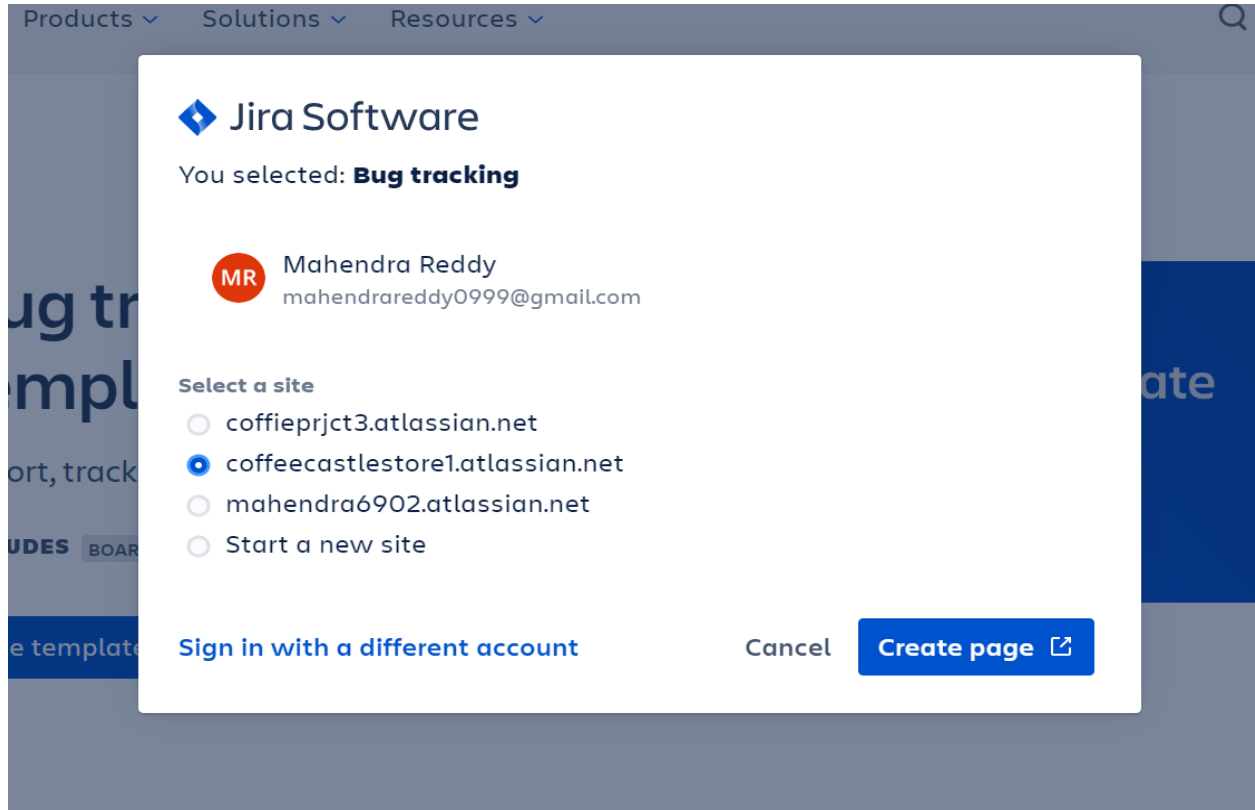


Bug tracking done right with Jira Software

Capture, track, resolve and report on bugs and issues throughout your entire development process.

Get it free

Select the Project type which one have to report



Add project details

Explore what's possible when you collaborate with your team. Edit project details anytime in project settings.

Name *

Try a team name, project goal, milestone...

Key ⓘ *

☐ Share settings with an existing project

Template

Change template



Bug tracking **RECOMMENDED**
Jira Software

Manage a list of development tasks and bugs.

Cancel

Create project

Create the issue type by clicking create

The screenshot shows the Jira Software interface for the 'Coffee Castle Cafe UII' project. The top navigation bar includes 'Jira Software', 'Your work', 'Projects', 'Filters', 'Dashboards', 'Teams', 'Apps', and a 'Create' button. A search bar is located on the right. The left sidebar shows the project name, a 'UPGRADE' button, and a 'Back to project' link. The main content area is titled 'Issues' and includes a 'Share' button, 'Export issues', 'Go to all issues', 'LIST VIEW', 'DETAIL VIEW', and a 'Save filter' link. A search bar is present, and a message states 'No issues were found matching your search'. A 'Give feedback' link is at the bottom.

Create issue type

The screenshot shows the 'Create issue' dialog box in Jira. The dialog has a title bar with a close button. The main content area includes a note 'Required fields are marked with an asterisk *'. The 'Project' field is set to 'Coffee Castle Cafe UII (CCUI)'. The 'Issue type' field is set to 'Bug'. The 'Status' field is set to 'To Do'. There is a 'Create another issue' checkbox and 'Cancel' and 'Create' buttons at the bottom.

Create a type of the issues and assign to the team members

Your work ▾

Projects ▾

Filters ▾





Dashboards ▾

Teams ▾

Apps ▾

Create

Q Search



Projects / Coffee Castle Cafe UII

Issues

Share ▾

Export issues ▾

Go to all issues

LIST VIEW ≡

DETAIL VIEW ≡

...

Search issues

Project: Coffee Castle Cafe UII ▾

Type ▾

Status ▾

Assignee ▾

More +


Save filter

BASIC JQL


Created ▾

1-3 of 3


Registration Page



Loin auto-focus



Home page



1-3 of 3

CCCUI-3

Registration Page

Attach

Create subtask

Link issue ▾

...

Description

In Register page details are not submitting

Environment

None

Activity

Show: All Comments History Work log




Newest first ↕

MR

Add a comment...

Pro tip: press **M** to comment

1 of 3



...

To Do ▾

Actions ▾

Details


Assignee, Reporter, Labels, Due date, Pri...

More fields

Original estimate, Time tracking, Ep...

Created 9 minutes ago

Updated 8 minutes ago

 Configure