

HR Analytics Report FY23

Department

Select all

Human Resources

Research & Development

Sales

Job Level

1

5

Job Level

All

Count of Employee

1470

Count of Attrition

237

Attrition Rate

16%

Attrition Rate

37

Average Monthly Income

6.50K

Average Years

7.01

Attrition by Gender

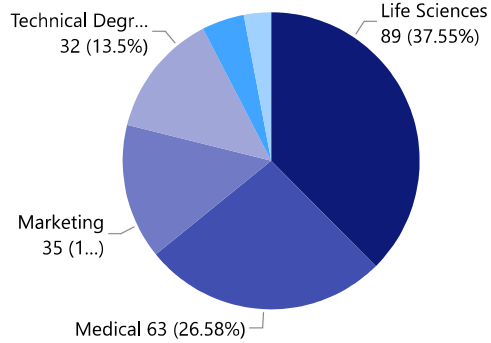
Male

150

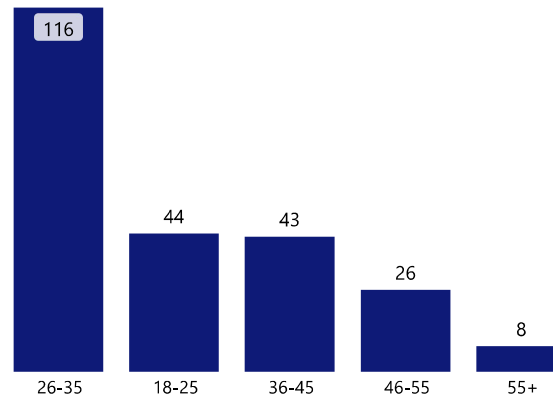
Female

87

Attrition by Education Field



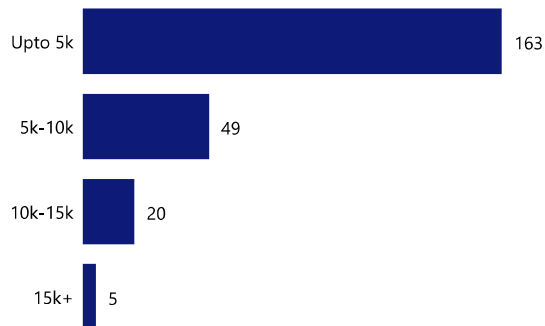
Attrition by Age Group



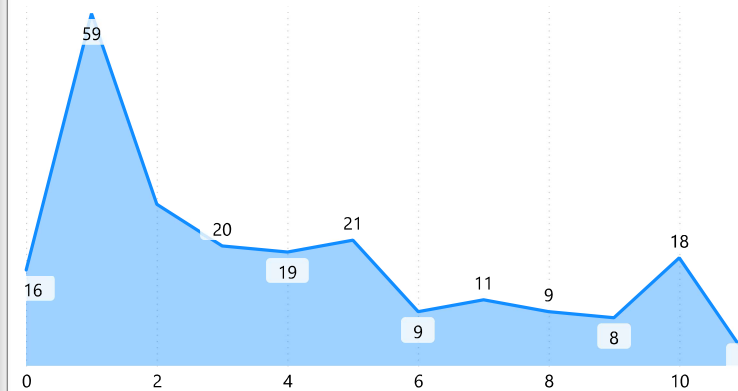
Job Satisfaction by Job Role

JobRole	1	2	3	4	Total
Healthcare Representative	2	2	1	4	9
Human Resources	5	2	3	2	12
Laboratory Technician	20	8	21	13	62
Manager	1	2	1	1	5
Manufacturing Director	2	2	4	2	10
Research Director	0	1	1	0	2
Research Scientist	13	10	15	9	47
Sales Executive	16	9	18	14	57
Sales Representative	7	10	9	7	33
Total	66	46	73	52	237

Attrition by Salary Slab



Attrition by Age Group



Attrition by Age Group

