

Super Store Sale Report FY 24

Create by:
Maresh Kambale

Total Sales

426.94K

Total Profit

42.00K

Average
Delivery Days
4

Region

Central

East

South

West

01-01-2019

29-12-2020

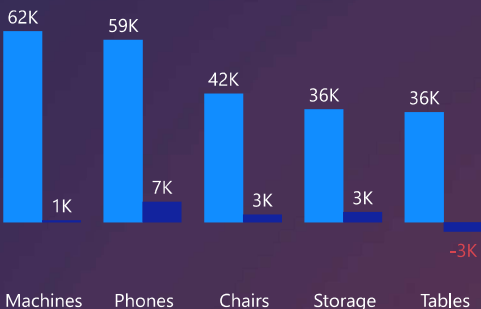
Sales by Category

● Total Sales ● Total Profit



Top 5 Sales by Sub-Category

● Total Sales ● Total Profit

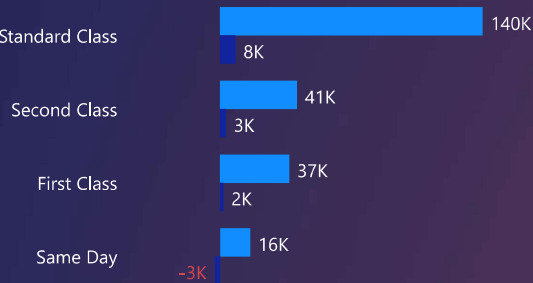


Total Sales, Total Profit and Total Loss by State

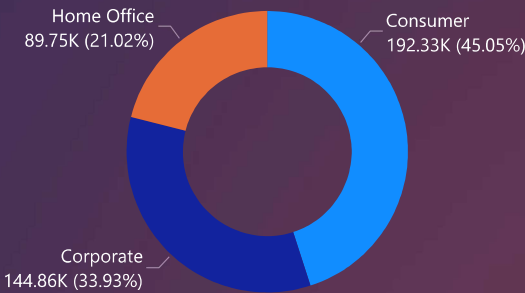


Sales by Ship Mode

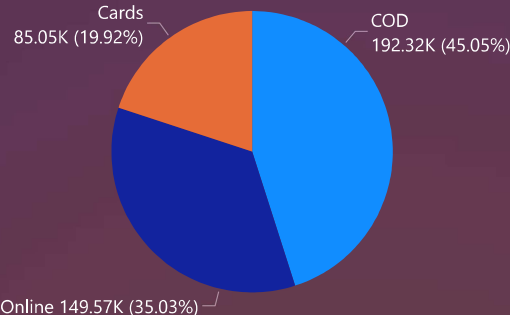
● Sum of Sales ● Total Profit



Total Sales by Segment



Total Sales by Payment Mode



2020 and 2019 by Month

● 2020 ● 2019



Total Sales by Ship Mode

