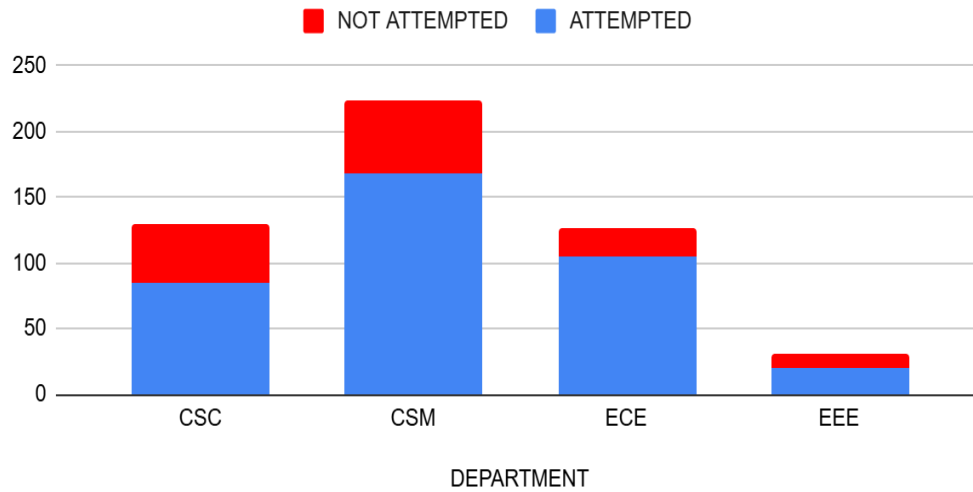


GRAND TEST ANALYSIS

ATTEMPTED AND OT ATTMPTED STUDENTS



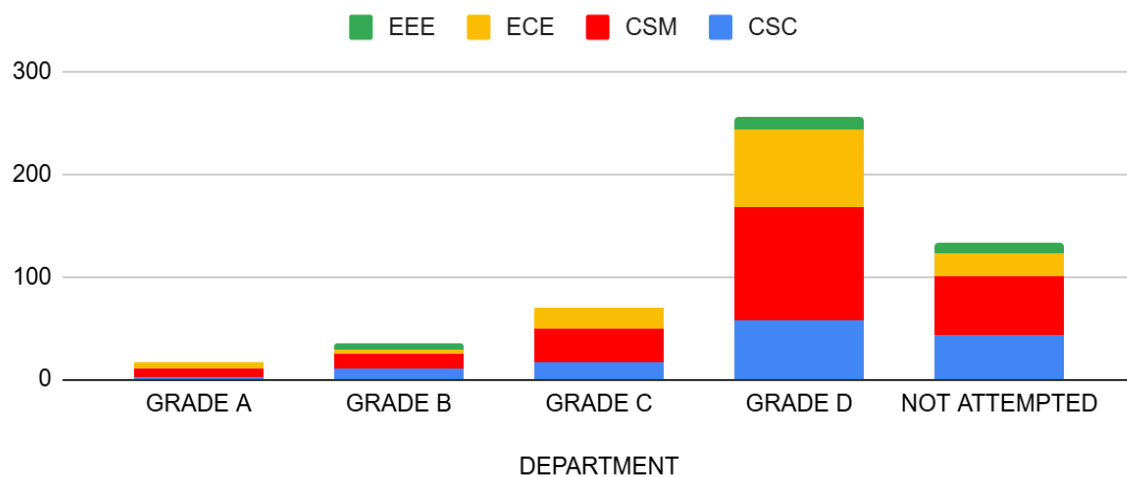
DEPARTMENT	ATTEMPTED	NOT ATTEMPTED	Grand Total
CSC	85	44	129
CSM	168	56	224
ECE	105	22	127
EEE	20	11	31
Grand Total	378	133	511

SESSION WISE ANALYSIS

APTITUDE SESSION

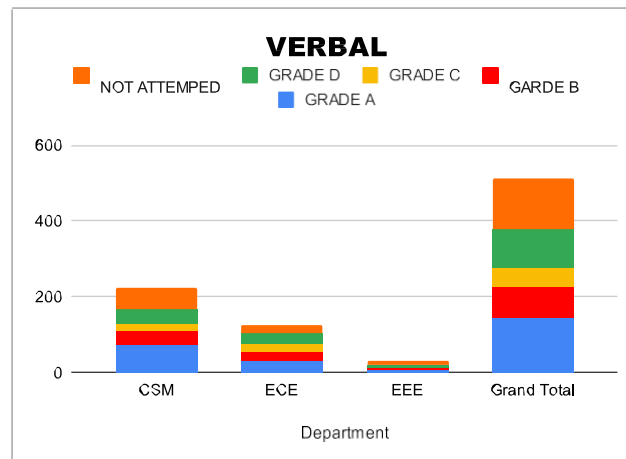
DEPARTMENT	GRADE A	GRADE B	GRADE C	GRADE D	NOT ATTEMPTED	Grand Total
CSC	2	10	16	57	44	129
CSM	9	15	33	111	56	224
ECE	5	4	21	75	22	127
EEE	1	5		14	11	31
Grand Total	17	34	70	257	133	511

APTITUDE



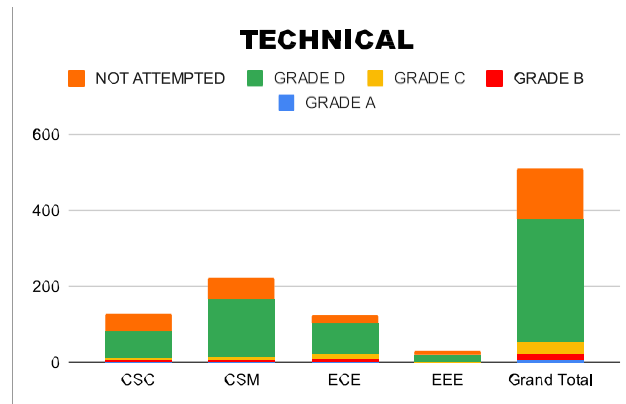
VERBAL SESSION

DEPARTMENT	GRADE A	GRADE B	GRADE C	GRADE D	NOT ATTEMPTED	Grand Total
CSC	31	18	8	28	44	129
CSM	74	38	18	38	56	224
ECE	32	22	22	29	22	127
EEE	5	7	3	5	11	31
Grand Total	142	85	51	100	133	511



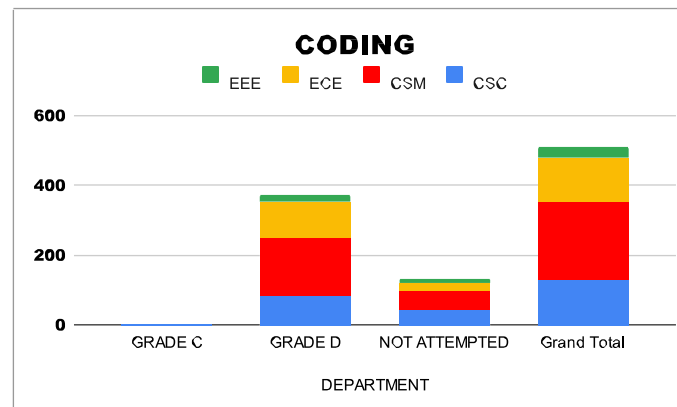
TECHNICAL SESSION

DEPARTMENT	GRADE A	GRADE B	GRADE C	GRADE D	NOT ATTEMPTED	Grand Total
CSC	2	3	8	72	44	129
CSM	2	5	9	152	56	224
ECE	1	10	13	81	22	127
EEE			1	19	11	31
Grand Total	5	18	31	324	133	511



CODING SESSION

DEPARTMENT	GRADE C	GRADE D	NOT ATTEMPTED	Grand Total
CSC	1	84	44	129
CSM		168	56	224
ECE	2	103	22	127
EEE		20	11	31
Grand Total	3	375	133	511



FOR MORE DETAIL ANALYSIS OF STUDENT : [DASHBOARD](#)

