

FILTER PANEL

Outlet Location ...
All

Outlet Size ...
All

Item Type ...
All

\$1.20M
TOTAL SALES



\$141
AVG SALES



8523
NO OF ITEMS



3.9
AVG RATING



FAT CONTENT

Low Fat Regular LF reg

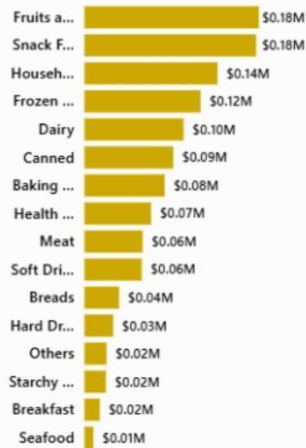


FAT BY OUTLET

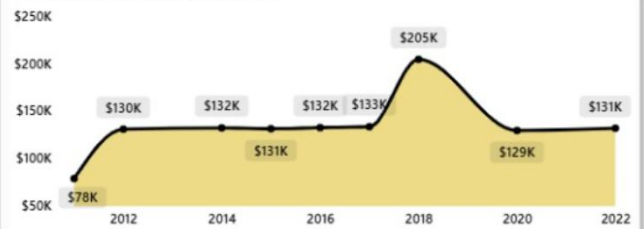
LF Low Fat reg Regular



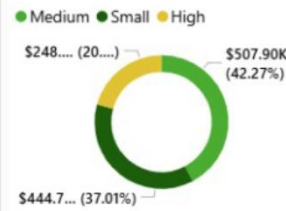
ITEM TYPE



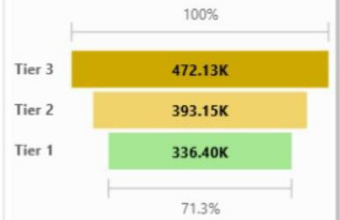
OUTLET ESTABLISHMENT



OUTLET SIZE



OUTLET LOCATION



Outlet Type	Total Sales	No of Items	Avg Sales	Avg Rating	Item Visibility
Supermarket Type2	\$131.48K	928	\$142	4	0.06
Supermarket Type3	\$130.71K	935	\$140	4	0.06
Grocery Store	\$151.94K	1083	\$140	4	0.10
Supermarket Type1	\$787.55K	5577	\$141	4	0.06
Total	\$1,201.68K	8523	\$141	4	0.07