

UK BANK REPORT-Mahisagar Kadam

4014

Count of Customer ID

Region

- England
- Northern Ireland
- Scotland
- Wales

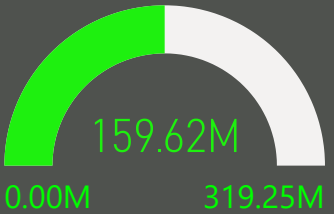
Quarter

- Qtr 1
- Qtr 2
- Qtr 3
- Qtr 4

Job Classification

- Blue Collar
- Other
- White Collar

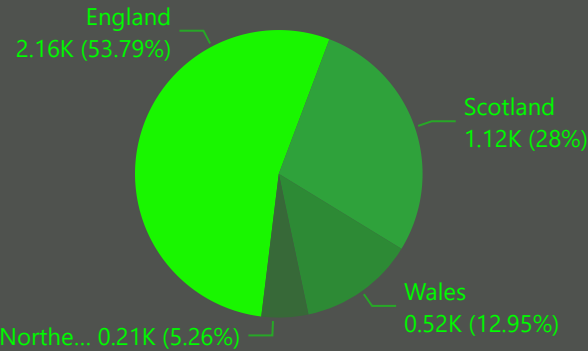
Sum of Balance



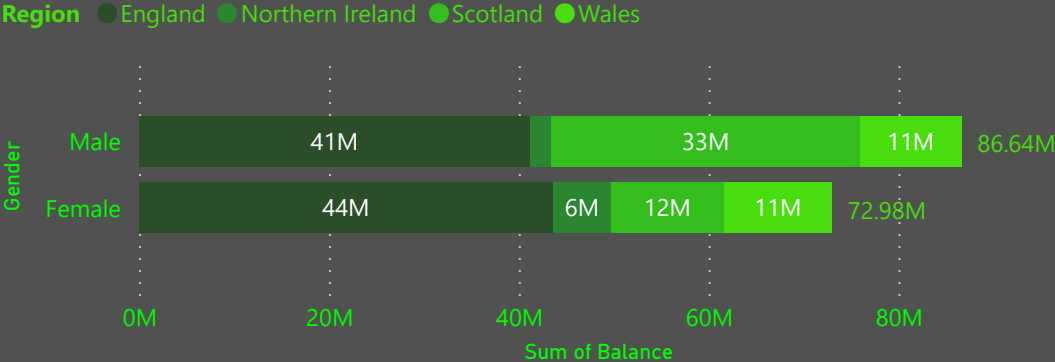
Gender

- Female
- Male

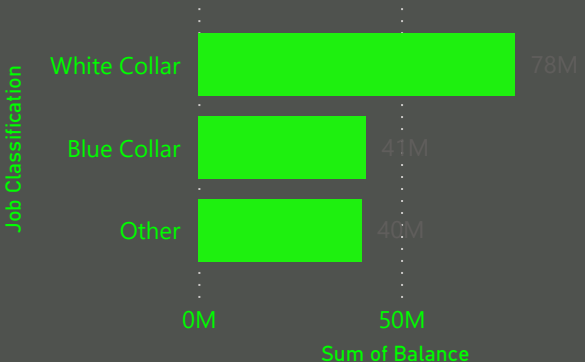
Count of Gender by Region



Sum of Balance by Gender and Region



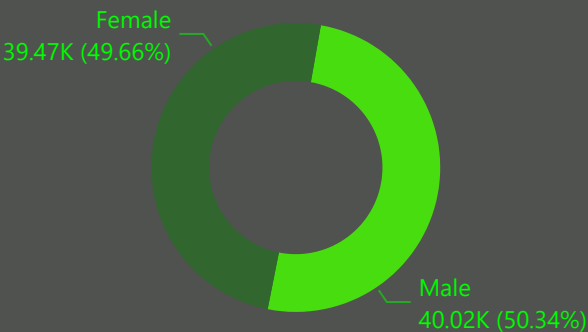
Sum of Balance by Job Classification



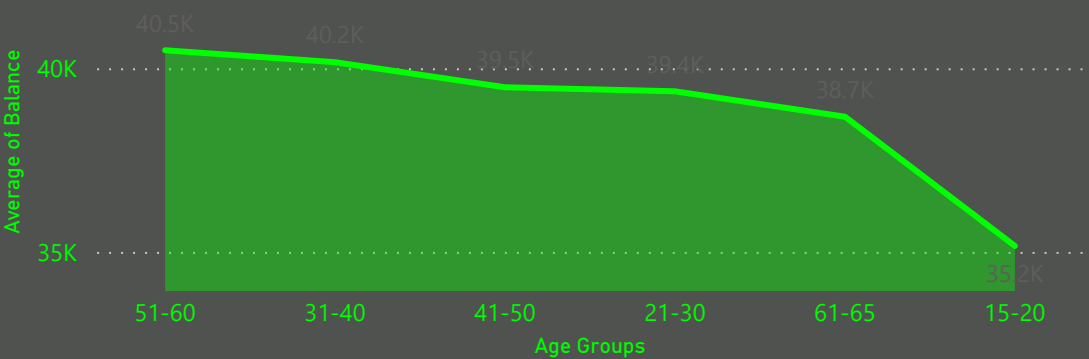
Age Groups Sum of Balance

|       |                 |
|-------|-----------------|
| 31-40 | 6,44,64,920.52  |
| 41-50 | 3,95,22,377.08  |
| 21-30 | 3,02,77,674.78  |
| 51-60 | 2,01,63,972.70  |
| 15-20 | 26,01,921.16    |
| 61-65 | 25,91,657.13    |
| Total | 15,96,22,523.37 |

Average of Balance by Gender



Average of Balance by Age Groups



Count of Customer ID by Quarter

