

1) Deselect all


1 Select data to include



Choose the Google products to include in your archive and configure the settings for each product. This archive will only be accessible to you. [Learn more](#)

Products


Deselect all



2) Check YouTube

 **YouTube**
Watch and search history, videos, comments and other content you've created on YouTube [More info](#) ☐

 Multiple formats  All YouTube data included

3) Click format options button

 **YouTube**
Watch and search history, videos, comments and other content you've created on YouTube [More info](#) ☒

 Multiple formats  All YouTube data included

4) Change history to JSON

History

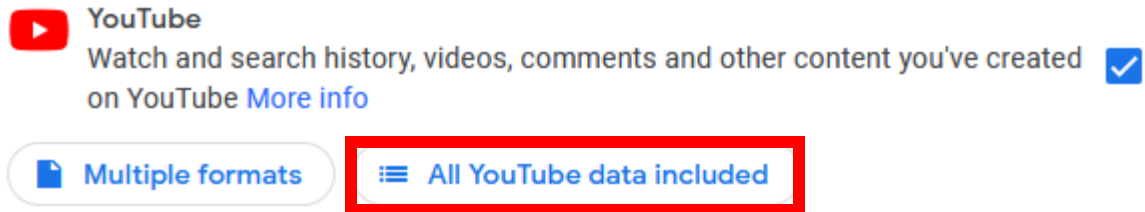
Your watch and search history from YouTube.

Separate HTML files for your watch and search history

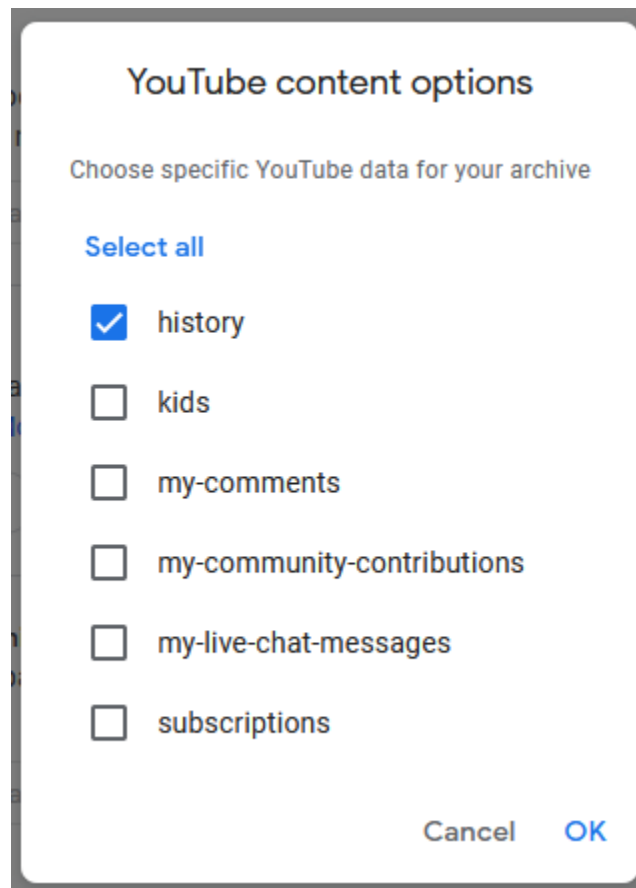
HTML ▼

HTML
JSON

5) Click content options button



6) Deselect all, then only select history



7) Finish the takeout

