

Year

2017 2018 2019 2020

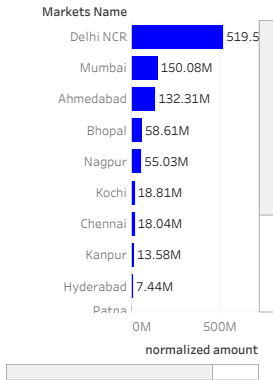
Month

Jan Feb Mar Apr May Jun Jul Aug Sept Oct Nov Dec

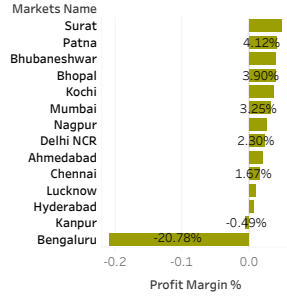
Total Revenue
984.87M

Profit
24.66M

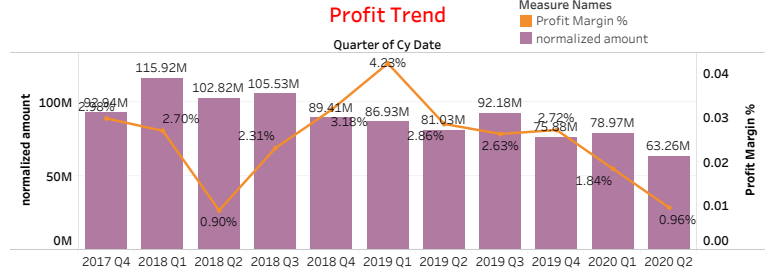
Revenue By Market



Profit Margin By Markets



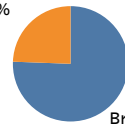
Profit Trend



Pie Chart

E-Commerce

24.40%



Brick & Mortar
75.60%

Customer Table

Custmer ...	Profit Margin %	normalized amount
Acclaime..	1.51%	21,196,
All-Out	2.55%	6,068,
Atlas Sto..	1.78%	16,666,
Control	2.60%	31,771,
Electrica..	2.25%	413,333,
Electrica..	0.82%	336,
Electrica..	-2.01%	1,868,
Electrica..	3.40%	49,644,
Electrica..	4.14%	17,489,
Electrica..	3.21%	10,281,
Electrica..	6.59%	1,330,