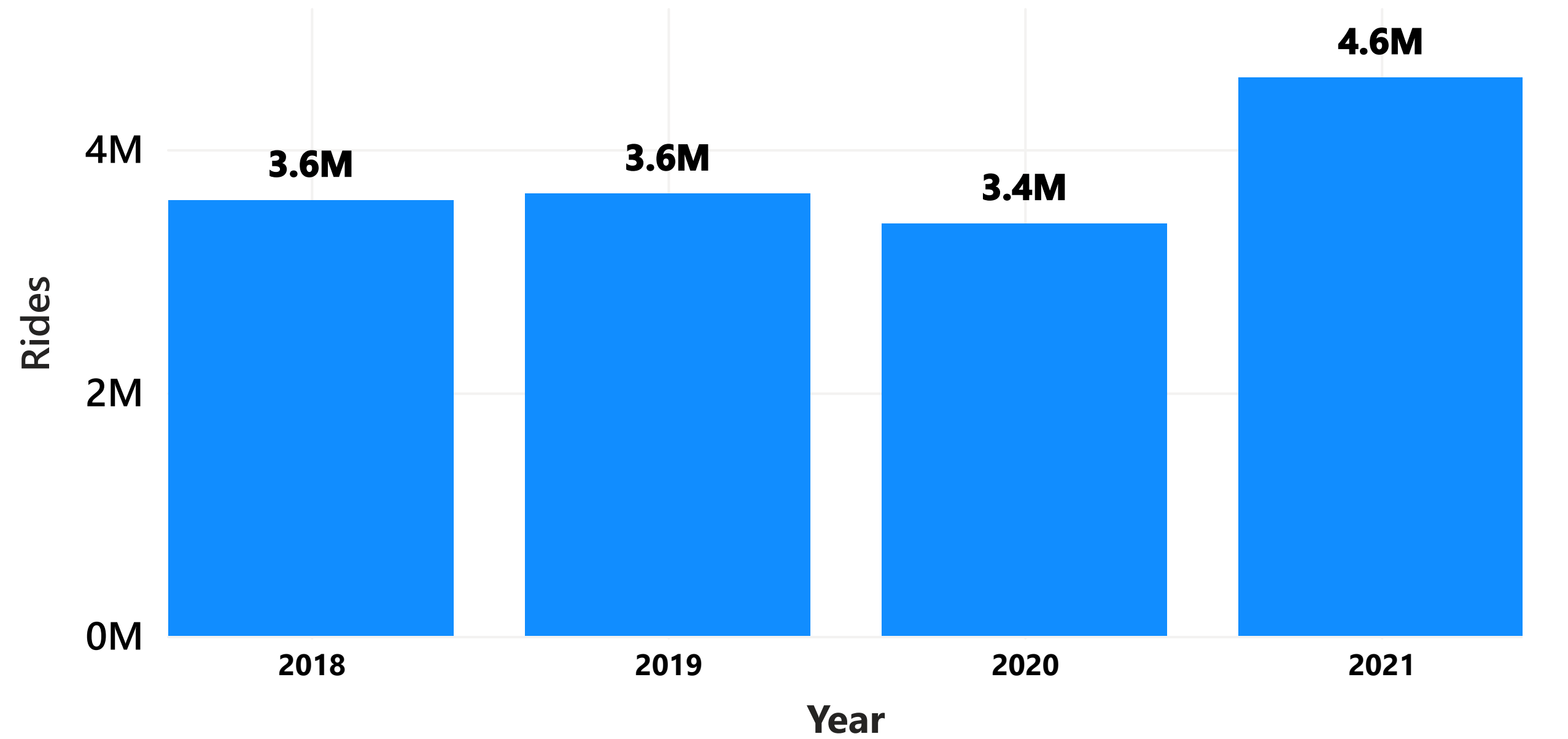
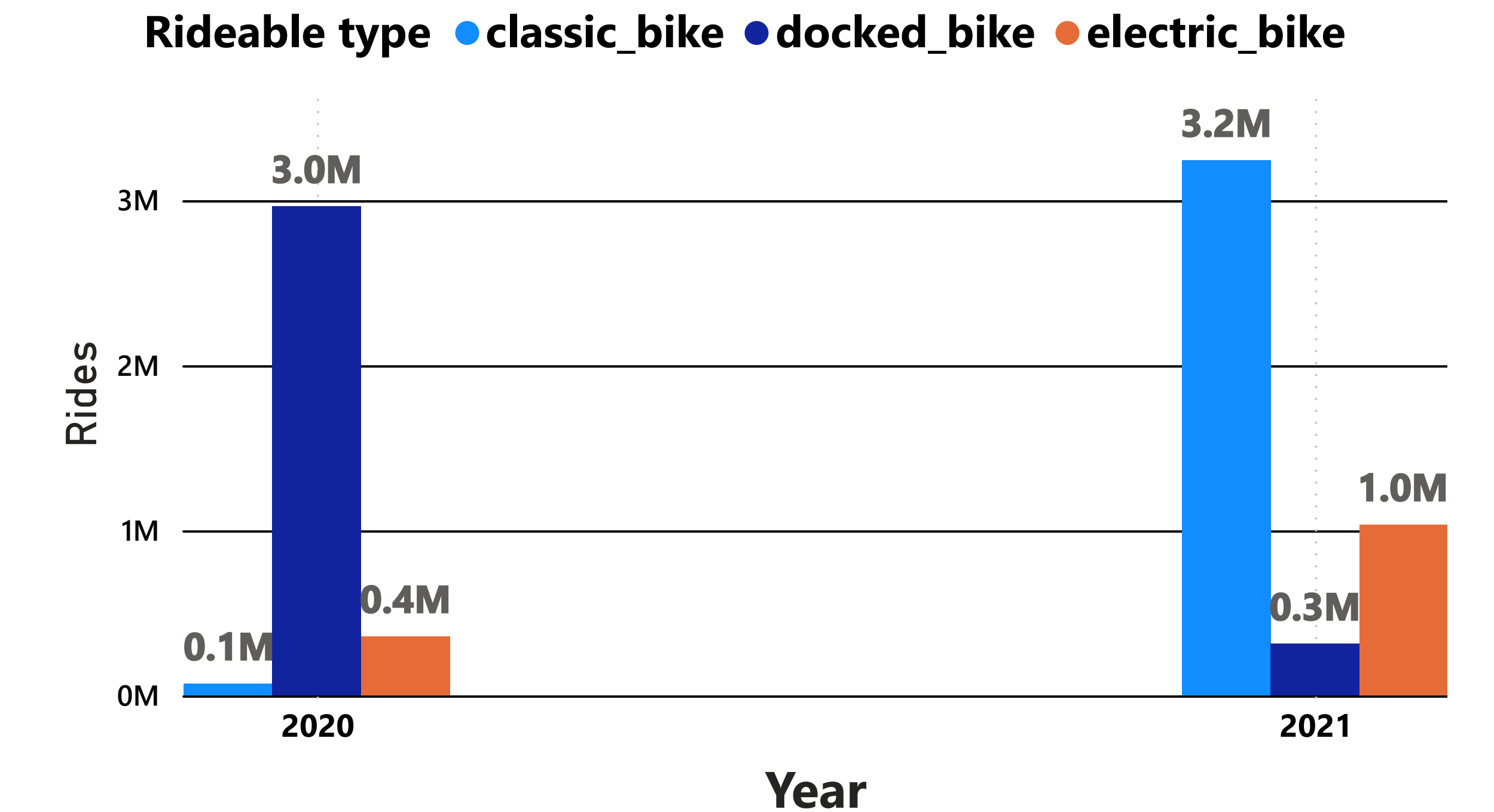


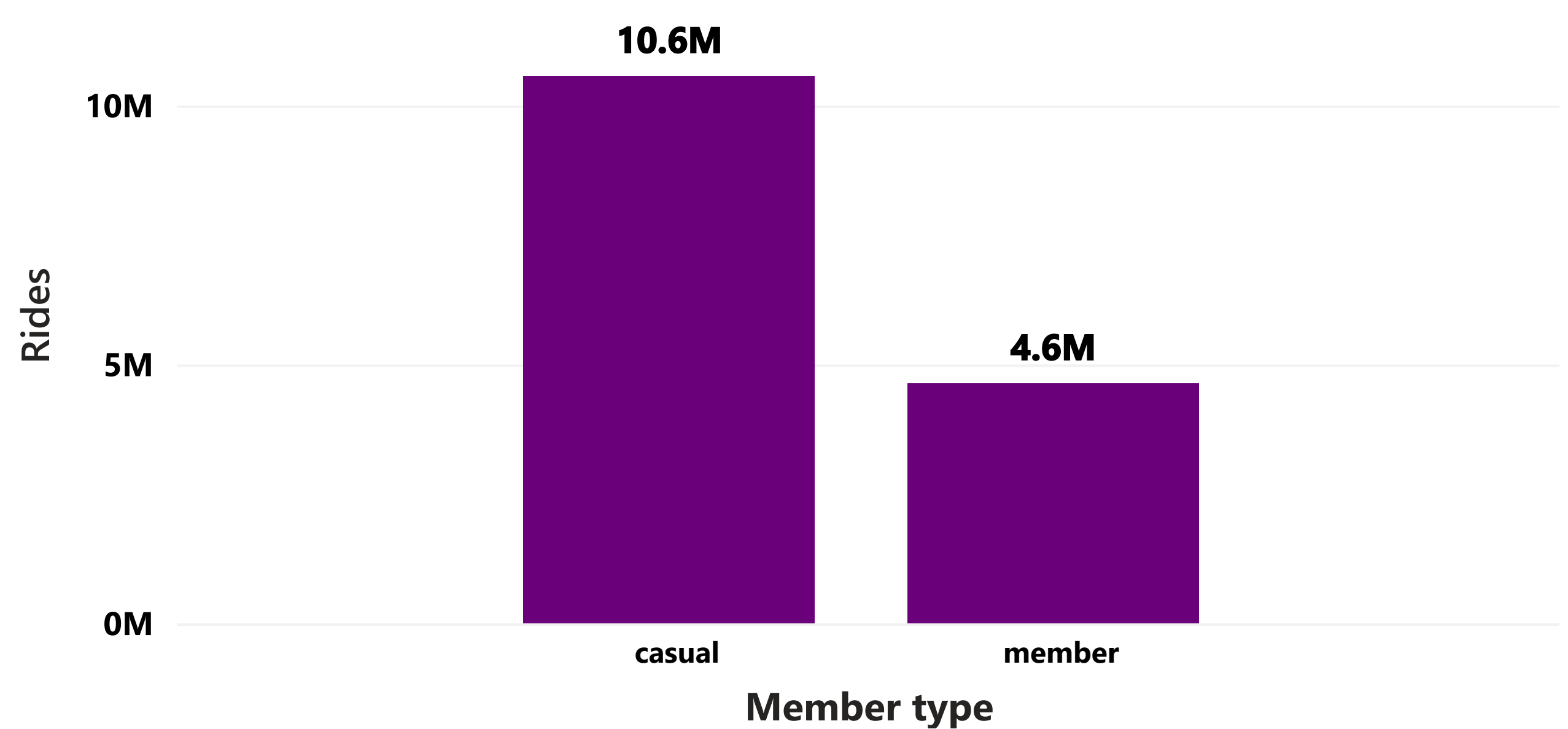
Rides by Year



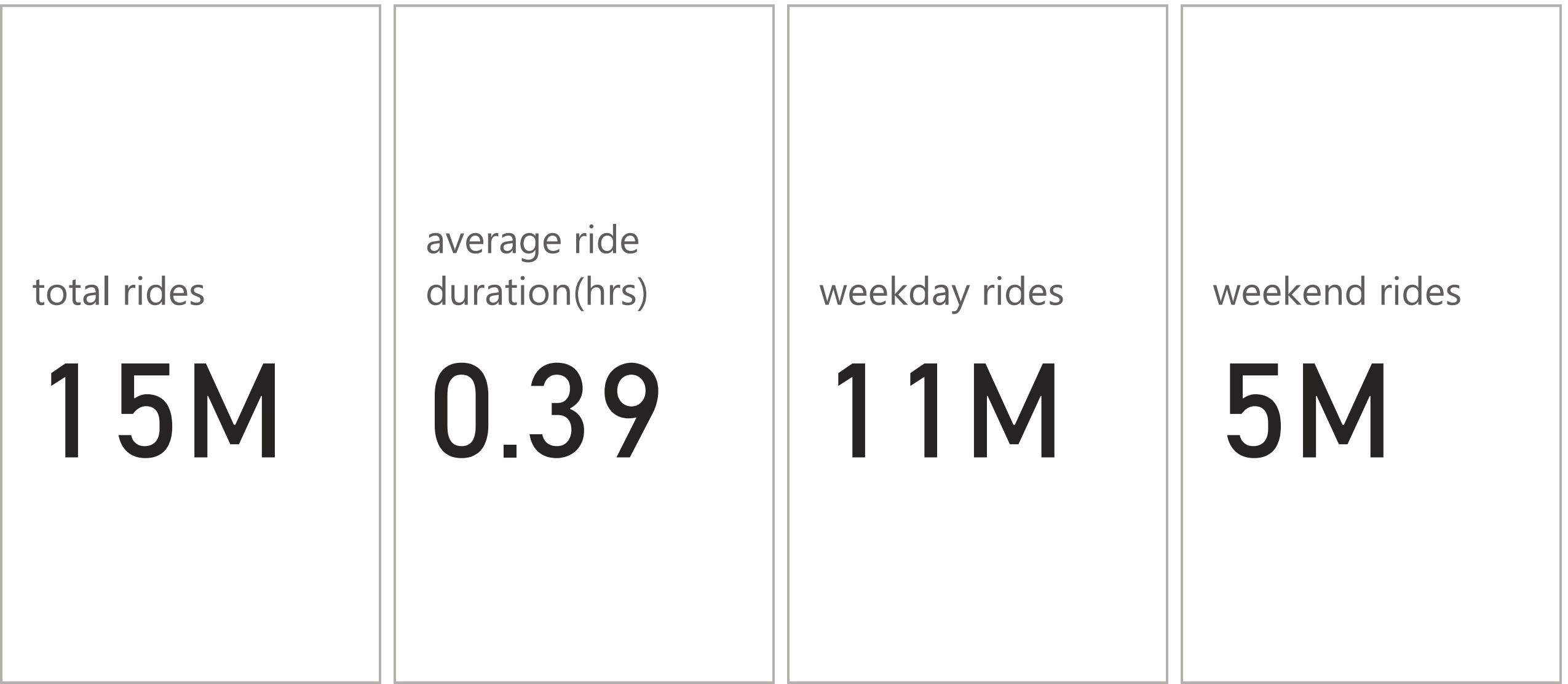
Rides by Year and rideable type



Rides by member type



Rides from 2018-2021



start_station_name	2018	2019	2020	2021	Total
Streeter Dr & Grand Ave	65,407	56,753	35,093	80,319	237,572
Canal St & Adams St	62,550	53,705	14,758	16,620	147,633
Clinton St & Madison St	51,592	49,180	18,279	23,756	142,807
Clinton St & Washington Blvd	48,595	47,598	13,250	19,831	129,274
Lake Shore Dr & Monroe St	34,705	40,024	28,958	24,451	128,138
Millennium Park	31,787	29,387	24,020	40,478	125,672
Theater on the Lake	30,379	28,712	29,395	35,801	124,287
Michigan Ave & Oak St	28,965	30,856	21,486	42,769	124,076
Kingsbury St & Kinzie St	34,520	32,798	22,169	32,155	121,642
Clark St & Elm St	23,262	24,793	31,582	39,498	119,135
Columbus Dr & Randolph St	35,102	37,229	23,597	22,927	118,855
Michigan Ave & Washington St	37,675	33,931	18,490	24,279	114,375
Lake Shore Dr & North Blvd	30,947	30,698	26,439	23,035	111,119
Wells St & Concord Ln	20,915	22,138	24,807	41,642	109,502
Dearborn St & Erie St	23,721	23,385	23,991	30,590	101,687
Daley Center Plaza	33,874	33,138	14,336	18,091	99,439
Wabash Ave & Grand Ave	20,852	23,443	21,932	31,264	97,491
Wells St & Huron St	19,111	23,567	22,680	29,843	95,201
Clark St & Armitage Ave	19,688	20,112	23,431	31,482	94,713
Indiana Ave & Roosevelt Rd	19,891	19,188	24,386	28,343	91,808
Franklin St & Monroe St	33,007	33,493	11,842	12,969	91,311
St. Clair St & Erie St	18,919	20,988	21,604	28,612	90,123
Clark St & Lincoln Ave	17,753	18,154	21,855	32,015	89,777
Michigan Ave & Lake St	21,981	21,662	20,574	24,778	88,995
Desplaines St & Kinzie St	19,054	21,559	21,233	24,654	86,500
Wells St & Elm St	12,871	14,861	22,205	36,054	85,991
Fairbanks Ct & Grand Ave	21,402	19,422	19,396	25,274	85,494
Broadway & Barry Ave	15,760	16,839	23,540	29,036	85,175
Shedd Aquarium	22,038	21,273	13,742	27,381	84,434
Canal St & Madison St	34,117	29,275	8,129	12,727	84,248
Wabash Ave & Roosevelt Rd	21,355	18,836	20,944	22,444	83,579
Orleans St & Merchandise Mart Plaza	29,008	23,424	10,754	18,711	81,897
Wilton Ave & Belmont Ave	17,833	17,877	17,960	26,214	79,884
Total	3,580,579	3,632,431	3,389,393	4,588,265	15,190,668