



HR Addons Project

training

Backend

Standards and Notes:

- Use Old Database - (HR DB and It does not include LMS)
- Multiple companies login SaaS كود واحد - عدة قواعد بيانات
- Language management (Users can add languages from web interface) database design
- Permissions management interface
- Repo: <https://github.com/Ahmad-Hilali/lms.b-wire.git>

LMS Module:



Quick Add Course:

- Name
- Type (self learning - Blended learning)

Manage Course:

Software git repository : <https://github.com/Ahmad-Hilali/lms.b-wire.git>
















B
General • 1 - ahdhilali

Publish

...

OVERVIEWMODULESESSIONSFILESMEMBERSNOTESDISCUSSIONFEEDBACK

B *I* U **T** 12 **A**           

Learning outcomes

What will the learner gain by attending this course. List the key learning takeaways.


About course

Explain what is covered in the course along with details on the course content.


Cancel

Submit

CREATED BY

 1 - ahdhilali
2020-04-10

COURSE ADMIN(S)

 1 - ahdhilali

Overview:

Write Overview (word editor)

Course Modules: (وحدات)

User have to create a batch (فصل\term) before managing module

Create batch: (batch Name - start date -end date - location - Capacity)

Add Module to a batch:

- Select batch to add to
- Module name
- Duration (minutes)
- unlocked / Locked until date:x
- Description

Add things to Module: (Sessions - Assignments - Tests - Files - Links)



Item	Duration	Locked	Score
First Module	160 Mins	Locked until 10-Apr-2020	
S1	Apr 10 • 30 Mins		0 / 0
Session 2	Apr 10 • 30 Mins		0 / 0
Assignment to do	Apr 10 • 0		0 / 0
Resources			
Class Notes - PDF	20 Mins		

Add Sessions: (Select module- session name- Trainer - description - start - end - location - locked/not - attachments)

Add Assignments (Select module - Name- Mark -Submission start & end time -locked?- Description - attachments)

Add Tests (Select module - Name- Marks -Submission start & end time -locked?- Description - attachments)

Add Files: (Select module -name - duration - lock?- ☐ Mark file as mandatory - ☐ Mark as introductory file....)

Add Members (Add members or approve applicants requests)

Add Notes

Discussion

Feedback

Press Publish \ Unpublish course

Course Settings:



Search Employee

Subscription

Course Settings

Basics

Name
Give a title that describes the course

B

Type
Select the type of course that reflects the mode, features and options available to the learner.

Blended learning

Allow unlimited registration
Select this option if you do not want to have a maximum limit for registrations

☐ Allow unlimited registration

Basics

Learning Objectives

Manage Batches

Applicable to

Branding

Permissions

- Basics:
 - Name & Course Code
 - Type
 - ☐ Allow unlimited registration
 - Category (Business - marketing - Finance - IT)
 - Duration X Days X Hours X minutes
 - Description
 - Course admin/admins (**from-DB**)
- Learning Objectives
 - Prerequisite skills (Enter basic level skills needed to be able to participate) - Level
 - Skills you will acquire (Define the proficiency the learner will acquire)- Level
- Course Batches
- Applicable to (**from-DB**)
 - ☐ Departments: This course is for users of the selected departments
 - ☐ Designations: This course is for users of the selected designations
 - ☐ Locations: This course is for users of the selected locations
 - **Or** ☐ Users: The course is for users selected here
- Permissions: (**from-DB**)

Course catalog:

lists all the courses you can enroll for.



System settings for creating courses

- ☐ Allowed course types ()
- ☐ Who can create a course (Specify the users who can create and publish new courses) (**from-DB**)
- ☐ Who can enroll (Specify if the learner can register or their manager or admin enrolls them) (**from-DB**)
- ☐ Who can unenroll (Specify if the learner can unenroll or their manager or admin unenrolls them) (**from-DB**)
- Grading:
 - Attendance : Enter the total marks to be allotted for attendance
 - Trainer: Enter the total marks to be allotted for trainer evaluation
 - Assessment: Enter the total marks to be allotted for assessment

LMS معلومات و تفاصيل الدرس:

- حالة الدرس: (قريباً - سابقاً - قادم اي تم تحديد مواعده)
- الوقت والتاريخ + المدة الزمنية
- عدد الحضور
- عدد الغياب
- تفاصيل الدرس
- محتوى الدرس
- ملخص الدرس
- تعليقات على الدرس
- أسئلة الطلاب على الدرس
- أسئلة استنتاجية من الدرس (يتم تعبئتها من قبل الاساتذ)