

Credit Card Transaction Report

Revenue

55M

Total Interest

8M

Count

656K

Amount

45M

Q4

Q3

Q2

Q1

Week Start Date

All

Silver

Blue

Gold

Platinum

F

M

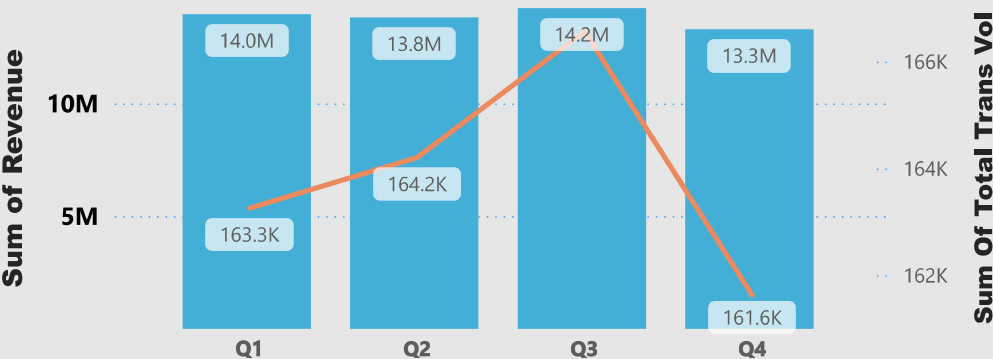
Med

Low

Hlgh

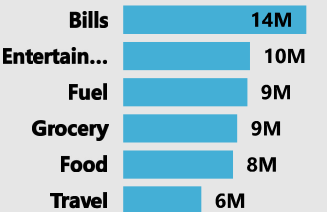
QTR Revenue and total trans count

● Sum of Revenue ● Sum of Total_Trans_Vol



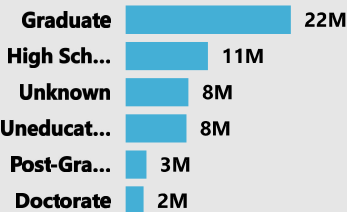
Card_Category	Sum of Revenue	Sum of Total_Trans_Amt	Sum of Interest_Earned
Blue	46139398	36957875	6495888
Gold	2454072	2024078	373784
Platinum	1135608	953314	161629
Silver	5586332	4586746	812081
Total	55315410	44522013	7843382

Revenue by Expenditure



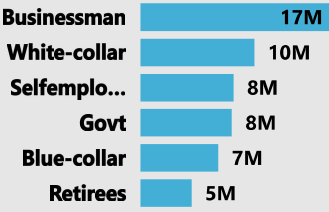
Sum of Revenue

Revenue by Education



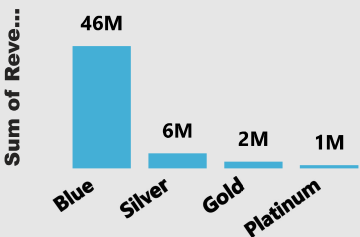
Sum of Revenue

Revenue by Job



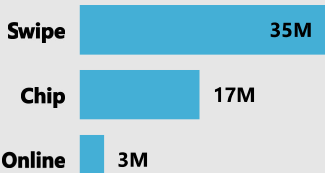
Sum of Revenue

Revenue by Card



Sum of Reve...

Revenue by Use chip



Sum of Revenue