



Manual Testing BLUESTONE

Project Based Experience Learning Program



SUBMITTED BY :

TEAM LEADER : MAKIREDDY PRASD REDDY

TEAM MEMBERS : Mannaru Dhanush Kumar Reddy

Manikyala sreenuvasulu yadav

Mandem Bhavana

Konka Maheshbabu


INTRODUCTION

BLUESTONE Manual Testing

BlueStone is India's leading destination for high quality fine jewellery with strikingly exquisite designs. We aim at revolutionizing the fine jewellery and lifestyle segment in India with a firm focus on craftsmanship, quality and customer experience. In a short span of time, BlueStone has built a large family of loyal consumers in India and abroad.

BlueStone is a web-based e commerce application and it deals with all type of jewellery items and it has both mobile app support for customers to track orders and easy access .

BLUESTONE HOME PAGE:



Link: <https://www.bluestone.com>

Project Flow:

- User can search the desired product from global search
- User can register once and continue shopping and track items while delivery
- User can get updates on need basis
- User can also continue shopping using mobile app

Modules Structure:

We have different modules in this all the modules are listed below,

- 10+1 MONTHLY PLAN
- WATCH JEWELLERY
 - Charm
 - Band
 - PIN
- RINGS
 - Popular Rings Types
 - By Price Range
 - By Metals & Stones
- EAR RINGS
 - Popular Earring Types
 - By Price Range
 - By Metals & Stones
- PENDANTS
 - Popular Pendant Types
 - By Price Range
 - By Metals & Stones
- SOLITAIRES
 - Solitaire Rings
 - Solitaire Pendants
 - Solitaire Earrings
 - Save the best model
 - Integrate with Web Framework
- ALL JEWELLERY
 - Shop by Category
 - Men's Jewellery
 - Kids' Jewellery
 - Platinum Jewellery
 - Gold Jewellery
 - Gemstone Jewellery
 - Diamond Jewellery
 - Pearl Jewellery
- GIFTS
 - Gift By occasion
 - By Price Range
 - Gifts For Special Someone
- COINS
 - Coins By Purity
 - Coins By Design
 - Silver Coins
- OFFERS
 - Up to 20% Off Making Charges
 - 25% Off Your first Gold Mine Installment
 - All Offers

Milestone 1: PRODUCT Module

Activity 1: Gold Mine text verification in terms of color ,font ,spacing between words, design and alignment

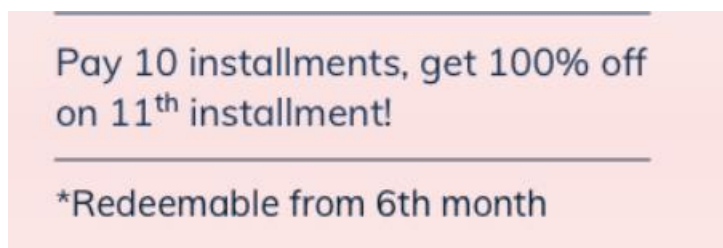


Link: <https://www.bluestone.com/goldmine.html?gmfidv=GMS25>

Activity 2: 10+1 , MONTHLY INSTALLMANET PLAN Text verification in terms of color ,font ,spacing between words, design and alignment



Activity 3: Verifying other text in terms of color ,font ,spacing between words, design and alignment



Activity 4.1: Verifying Monthly amount in terms of color ,font ,spacing between words, design and alignment

Activity 4.2: Verify user able to enter amount in field and application should accept the user to enter amount

Enter Monthly Amount
2000

You will pay
only ₹ 1500

Activity 4.3: Verify user able to enter some text in amount in field and verify application accepting the user to enter data

You are eligible for additional **25% DISCOUNT** on your first installment

Amount should only contain numbers
Test

Enter Email address

START NOW

Want to pay your Gold Mine Installment? [Click to Pay](#)

Activity 5.1: Verifying email address and START NOW button color and functionality and below text in terms of color, font, spacing between words, design and user able to enter email and verify the functionality of it.

Enter Email address
smartbridge@test.com

START NOW

Want to pay your Gold Mine Installment? [Click to Pay](#)

Activity 5.2: Verifying enter email address field validation when user enter invalid email

You are eligible for additional **25% DISCOUNT** on your first installment

Amount should only contain numbers
Test

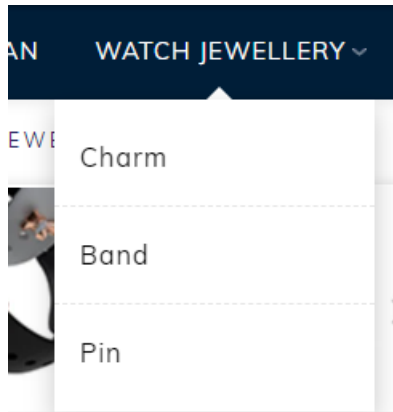
Please enter a valid email
smartbridge

START NOW

Want to pay your Gold Mine Installment? [Click to Pay](#)

Milestone 2: WATCH JEWELLERY

Under Watch Jewellery for various watches with charm model , Band model, Watch PIN model



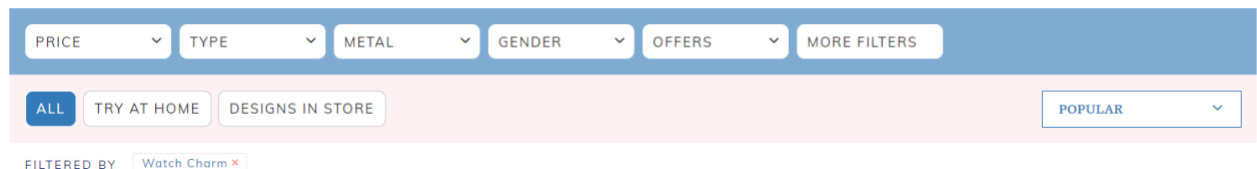
Link: <https://www.bluestone.com/jewellery/watch+jewellery.html>

Activity 1: Verifying Charm Model in terms of color ,font ,spacing between words, design and whole representation

HOME / JEWELLERY / WATCH CHARM JEWELLERY



JEWELLERY | 30 Designs



Link: <https://www.bluestone.com/jewellery/watch+charm.html>

Activity 1.1: Verifying all the text available on screen in terms of color ,font ,spacing between words, design

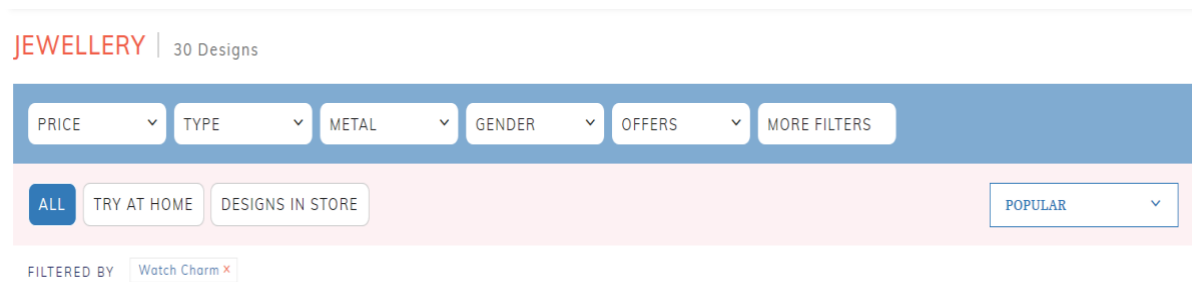
Verifying various text available on the screen to make sure all data is represented correct



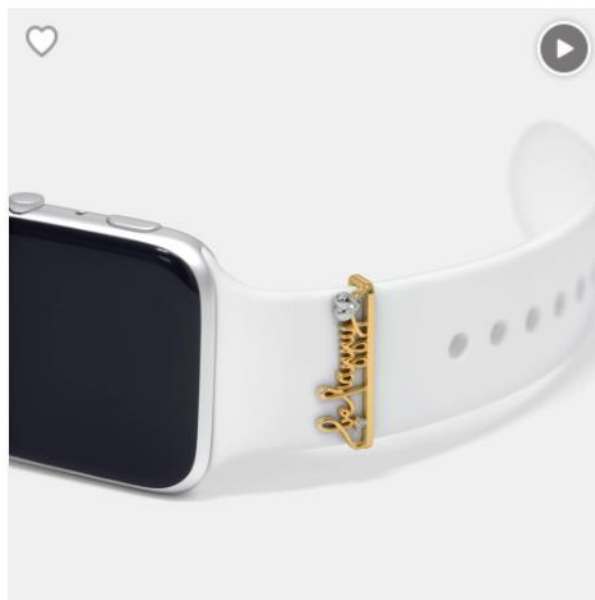
Activity 1.2: Verifying various filter types once we apply on filter how the

www.smartinternz.com

application is filtering out results and how the results are loading



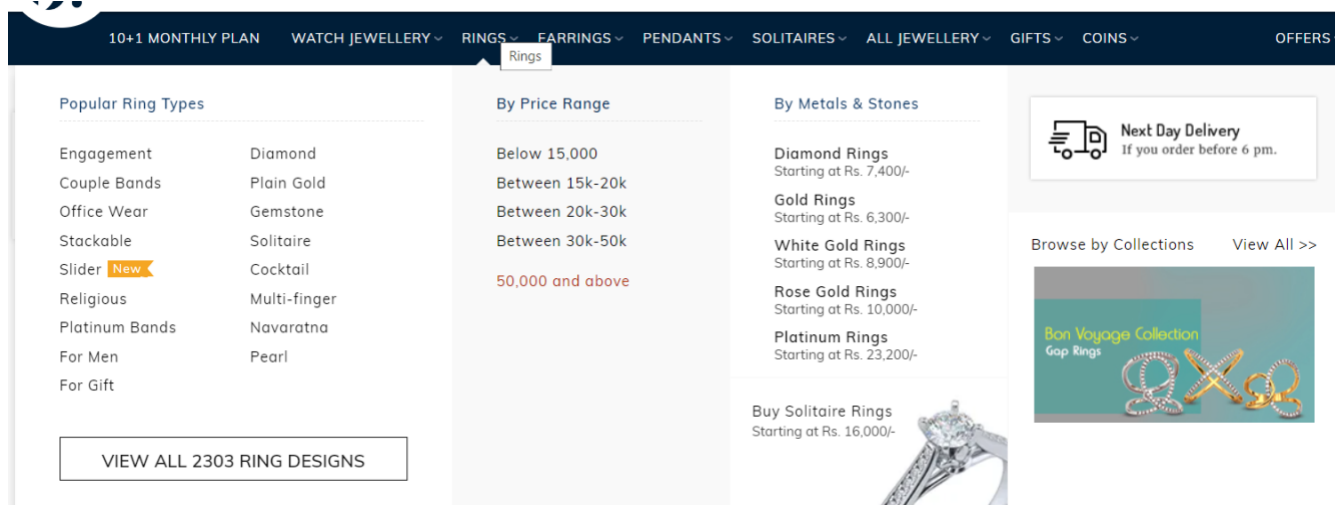
Activity 1.3: Verifying various images are loading properly and videos are playing when user trying to play it or not related to items
Verifying the different price for different Items



₹ 13,479

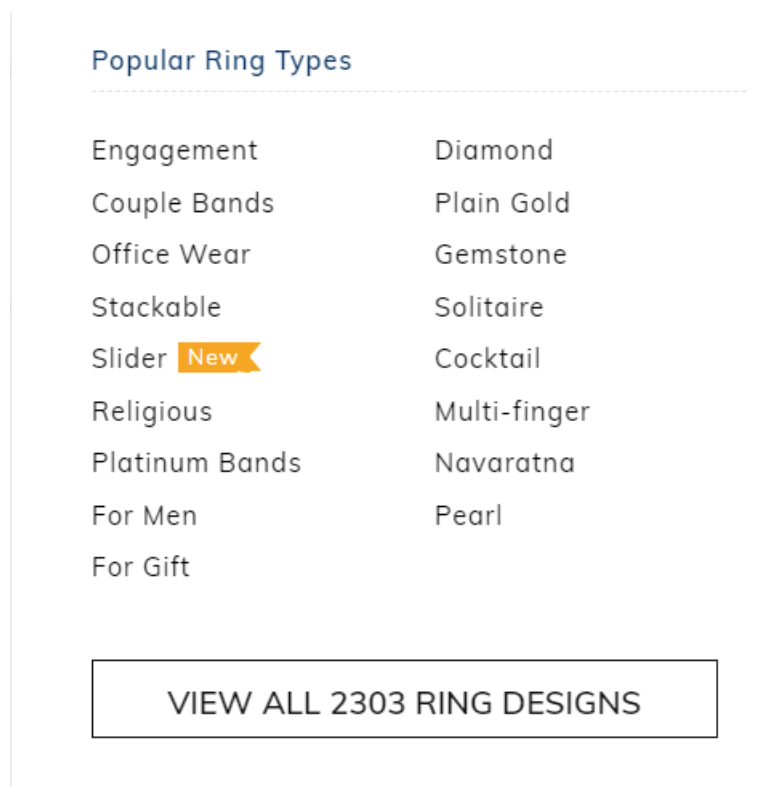
10% OFF ON MAKING CHARGE

Milestone 3: Verifying RINGS module and it's sub modules



Link: <https://www.bluestone.com/jewellery/rings.html>

Activity 1: Verifying Rings sub modules like Popular Ring Types and all links are redirecting to pages or not and all links are clickable and having any tags beside to existing types



Activity 2: Verifying link functionalities for each individual sub modules

Verifying each and every sub module links functionality, upon clicking each link is it

navigating to desired pages are not

Activity 2.1: Verifying links are navigating to desired page

In simple words, when user clicks on sub module links it has to navigate to desired link and show the products accordingly

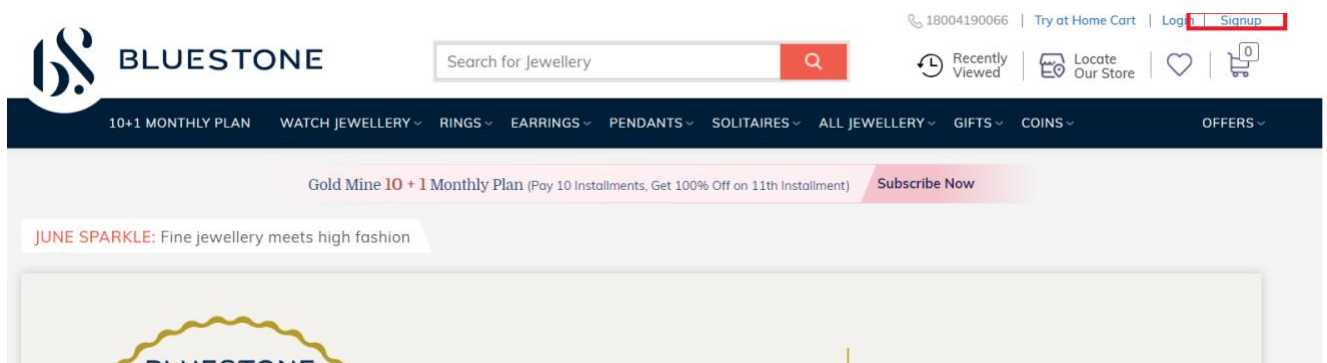
Activity 2.2: Verifying user able to load more results by clicking on 'VIEW ALL <<NUMBER>> RING DESIGNS

When User clicks on 'VIEW ALL <<NUMBER>> RING DESIGNS', it has to load all rings designs available and show images of rings with rates of that particular ring

Milestone 4: Verifying Signup link functionality

Activity 1: Verifying user is able to click on Signup link and able to see link on top right corner

Verify user is able to see color, font, and words alignment of 'Signup' text



Link: <https://www.bluestone.com/>

Activity 2.1: Verifying user able to enter all required information in the Signup form and able to complete signup process with all positive and negative data

A screenshot of the BlueStone website's 'HELLO THERE, SIGNUP HERE' form. The form is displayed in a dark blue modal window. It contains three input fields for 'Name', 'Email', and 'Mobile Number'. Below these fields is a checkbox labeled 'I accept BlueStone Terms of Service and Privacy Policy.' and a large red 'CREATE ACCOUNT' button. At the bottom of the modal, there is a link 'Already Have an Account? Login' and a blue button with the Facebook logo and the text 'SIGNUP WITH FACEBOOK'.

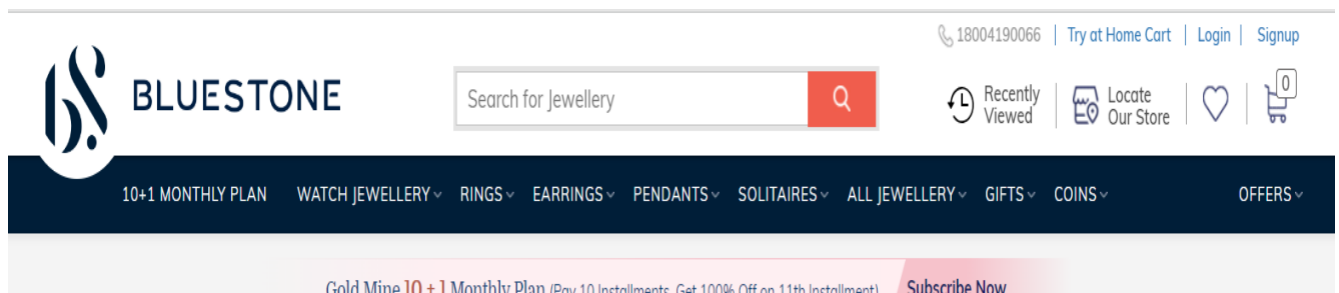
Link: <https://www.bluestone.com/>

Activity 2.2: Verifying user able to Signup with facebook account if user is having a facebook account

Milestone 5: Verifying Login link functionality

Activity 1: Verifying user is able to click on Login link and able to see link on top right corner

Verify user is able to see color ,font, and words alignment of ‘Login text



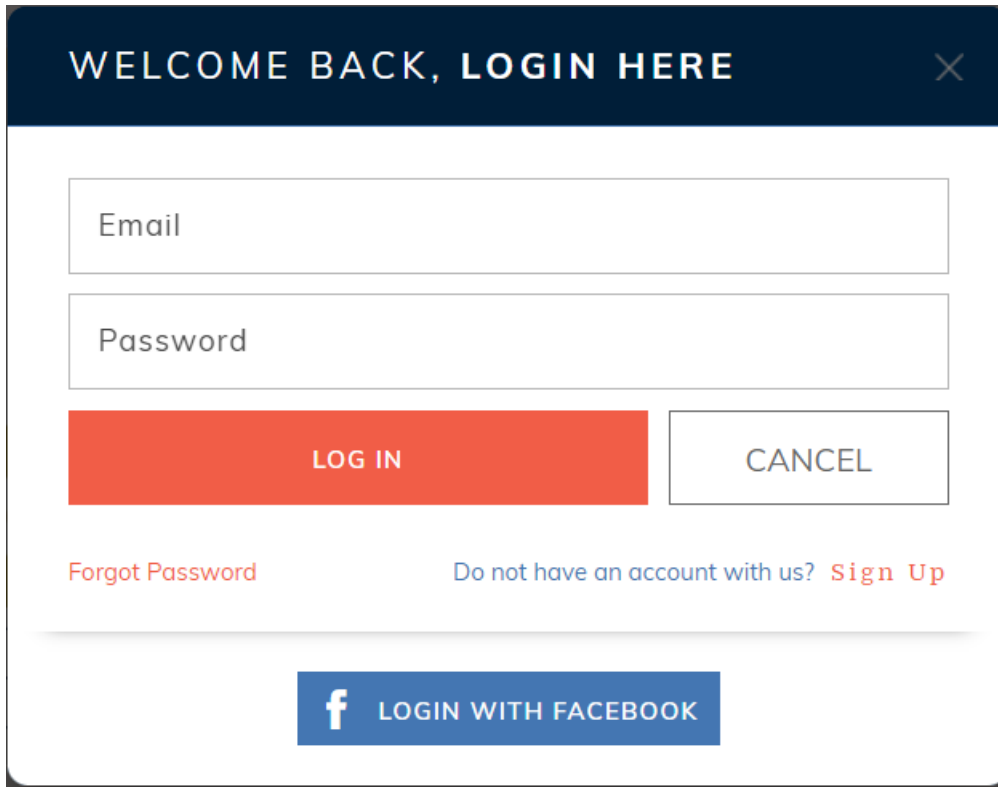
Link: <https://www.bluestone.com/>

Activity 2.1: Verifying user able to enter all required information in the Login form and able to login successfully with all positive and negative data

A screenshot of the Bluestone login form. The form has a dark blue header with the text "WELCOME BACK, LOGIN HERE" and a close button. Below the header, it says "Please enter your phone number or email address below. We will send you the OTP." There is a text input field labeled "Email or Phone Number" and a red "SUBMIT" button. Below the input field, it says "Do not have an account with us? Sign Up". At the bottom, there are two buttons: "LOG IN WITH EMAIL" and "LOGIN WITH FACEBOOK".

Link: <https://www.bluestone.com/>

Activity 2.2: Verifying user able to login with email account in the Login form and able to login successfully with all positive and negative data

A login form with a dark blue header bar containing the text "WELCOME BACK, LOGIN HERE" and a close icon. Below the header are two input fields: "Email" and "Password". Under the "Password" field is a red "LOG IN" button and a white "CANCEL" button. Below these buttons are two links: "Forgot Password" and "Do not have an account with us? Sign Up". At the bottom is a blue button with a Facebook logo and the text "LOGIN WITH FACEBOOK".

WELCOME BACK, LOGIN HERE

Email

Password

LOG IN CANCEL

Forgot Password Do not have an account with us? Sign Up

f LOGIN WITH FACEBOOK

Link: <https://www.bluestone.com/>

Final Testing Areas:

1. Test the Home page elements color, font, alignment, design
2. Test the global search
3. Test the Try Home Cart , Login, Signup link functionality
4. Test the recently viewed ,Locate store, favorites, Cart functionality
5. Test each and every module and sub module functionality is it navigating to desired page
6. Test videos related to jewellery items playing correctly or not
7. Test price for each item
8. Test filters to load results is correctly working or not
9. Test all dropdowns are correctly loading the results
10. Test loading results from dropdown are accurate or not
11. Test browser compatibility
12. Test user is able to navigate to Top section when user at bottom by clicking on TOP button
13. Test user is able to chat with executive

