

blinkit Dashboard

1,202K
Total Sales

141
Avg Sales

3.92
Avg Rating

9K
No of Items

Total Sales

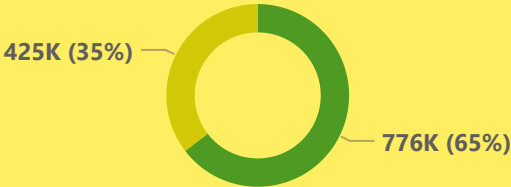
Avg Sales

No of Items

Avg Rating

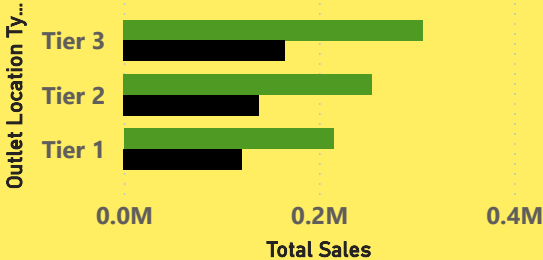
Total Sales by Item Fat Content

Low Fat Regular

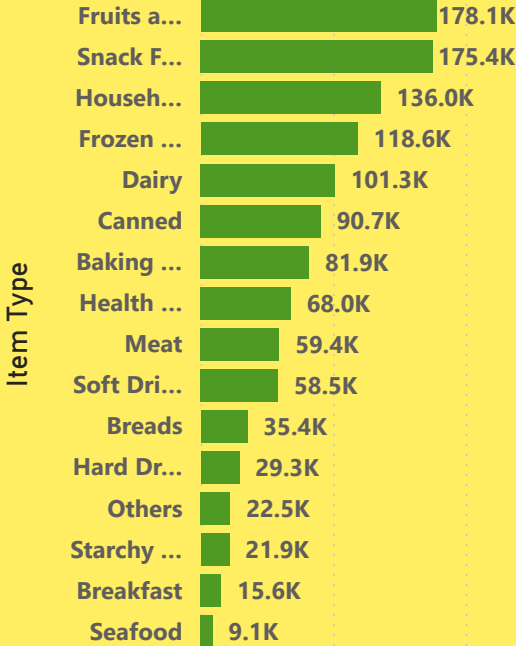


Fat by Outlet

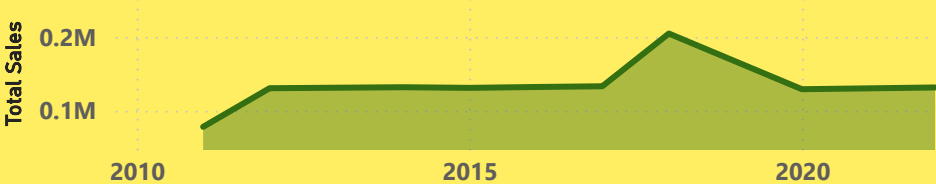
Low Fat Regular




Total Sales by Item Type



Total Sales by Outlet Establishment Year



Total Sales by Outlet Location Type



Outlet Type	Total Sales	Avg Sales	No of Items	Avg Rating
Supermarket Type1	7,87,549.89	141.21	5577	3.92
Grocery Store	1,51,939.15	140.29	1083	3.93
Supermarket Type2	1,31,477.78	141.68	928	3.93
Supermarket Type3	1,30,714.67	139.80	935	3.91