

CAR SALES DASHBOARD

YTD Total Sales
\$70.8M 23.59%
\$371.2M
MTD Total Sales : \$54.28M

YTD Avg Price
(\$0.22K) -0.79%
\$28.0K
MTD Avg Price : \$28.26K

YTD Cars Sold
2.62K 19.73%
13.3K
MTD Cars Sold : \$1.92K

Filter

Body Style

All

Dealer_Na...

All

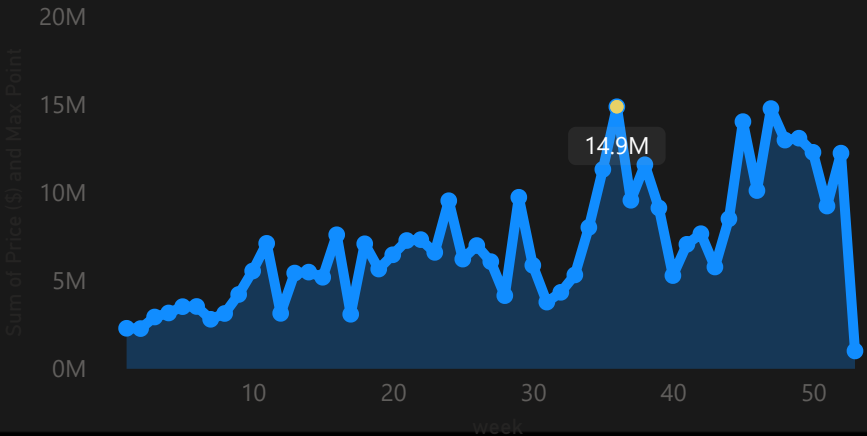
Transmissi...

All

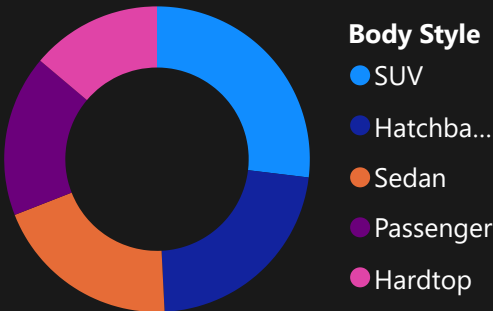
Engine

All

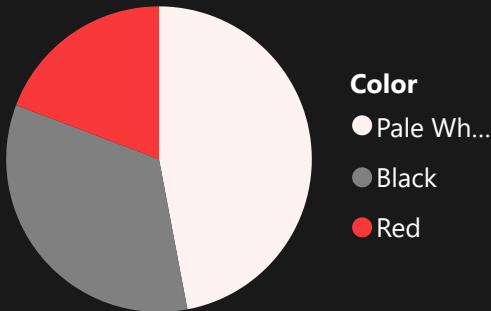
YTD Sales Weekly Trends



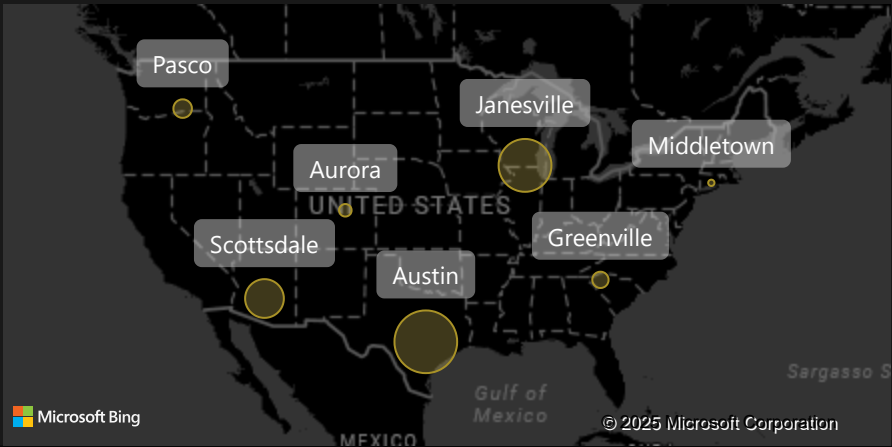
Total YTD sales by Body Style



Total YTD sales by Color



YTD Cars Sold by Dealer_Region



Company Wise Sales Trends

Company	YTD Avg Price	YTD Cars Sold	total YTD sales	%GT total YTD sales
Acura	\$0M	376.0	\$9M	2.52%
Audi	\$0M	259.0	\$6M	1.55%
BMW	\$0M	445.0	\$11M	3.08%
Buick	\$0M	243.0	\$8M	2.11%
Cadillac	\$0M	363.0	\$15M	4.13%
Chevrolet	\$0M	1043.0	\$27M	7.30%
Chrysler	\$0M	618.0	\$16M	4.31%
Dodge	\$0M	949.0	\$25M	6.74%
Ford	\$0M	886.0	\$25M	6.85%
Honda	\$0M	202.0	\$11M	2.91%