

# Personal Portfolio Website

A PROJECT REPORT

BACHELOR OF SCIENCE

(Computer Science)

SUBMITTED BY

**Malla Lavanya Lahari**

Team Id: LTVIP2023TMID03388



**Sri Vivekananda Degree College**

(Recognised by Andhra University)

SRI VIVEKANANDA DEGREE COLLEGE,  
KASIMKOTA,VISHAKAPATNAM,  
ANDHRAPRADESH, INDIA.

## **INTRODUCTION**

Personal Portfolio Website provides brief information about the professional background of an individual. This project comprises of three files. First is an HTML file for creating markup of the application on the web. Then CSS file is used to provide more styles to the website. Then JS file is used to give a proper functionality to the application through JavaScript.

---



## **DECLARATION**

This is to verify that project report entitled “Personal Portfolio Website” which is submitted by me in partial fulfillment of the requirement for the award of degree B. Tech in Computer Science and Engineering to SRM Institute of Science and Technology, Modinagar, Ghaziabad, Uttar Pradesh comprises only my original work and due acknowledgement has been in the text to all other material used.

**Date:**

**Name of Student**

# BASIC SECTIONS OF A PORTFOLIO WEBSITE



## **SOFTWARE USED**

Code Editor I used for this project is VS Code. It is used to code complex piece of programs and to develop complex projects. Further technologies I used for this project are HTML5, CSS and JS.

### **2.1 HTML5**

It is the code for creating web pages, using tags and other commands that a browser reads and converts into the normal web pages that people see.

### **2.2 CSS**

CSS is the language for describing the presentation of Web pages, including colours, layout, and fonts.

### **2.3 JS**

JavaScript is a text-based programming language used both on the client-side and server-side that allows you to make web pages interactive. It gives web pages interactive elements that engage a user.

## Result / Output

### Home Section:

It displays my name, my current work, status and where I am from on the topic also has navigation bar which displays other tabs of my website and my contact detail shortcuts on top right.



## About Section:

It displays a quick introduction for me and provides my skills and education.







## Contact Details Section:






This section has all the links listed below :

1. Facebook
2. Twitter
3. Whatsapp
4. Instagram
5. Linked In

**Contact Me**

 [contact@example.com](mailto:contact@example.com)

 [0987654321](tel:0987654321)

[Home](#)

Your Name

Your Email

Your Message

[Submit](#)

[X](#)

[Home](#)

[About](#)

[Contact](#)



## ADVANTAGES AND DISADVANTAGES

ADVANTAGES:\_\_\_\_ Reflects your personality and creativity. An online is an excellent reflection of who you are as a person and professional. You can choose how to present yourself, what achievements to list, etc. Again, design and layout are essential here.

DISADVANTAGES:\_\_\_\_ Faculty time required to prepare the portfolio assignment and assist students as they prepare them. Logistics are challenging. Students must retain and compile their own work, usually outside of class. Motivating students to take the portfolio seriously may be difficult.

## **Applications:**

Linking google drive files like my images and my documents.

Spacing out the elements properly using CSS.

Choosing background was a major challenge as it had to be formal.

## **Conclusion:**

At last to conclude, I have developed a simple and basic personal portfolio using HTML 5, CSS, JAVASCRIPT using VS Code as IDE which I would continue to maintain in future too.

## **Future Scope:**

The scope of a standard portfolio is defined by its component projects and programmes whereas the scope of a structured portfolio is defined by the strategic objectives it is designed to achieve.