



**SESI SENAI**

# TEC. MULTIMÍDIA

WEB – Cascade Style Sheet – CSS

- **Na aula anterior!**
- Menu Vertical;
- Marcação de Página.



**CSS**





CHOCALATERIA SÃO MATHEUS

OK



HOME

DOCES ▾

OVOS ▾

CACHO DE UVA ▾

SOBRE

SPECIAL OFFER

**EASTER**  
*Sale*

DISCOUNT UP TO 50%

SHOP NOW



Entre em Contato  
☎ 14-99999.1111  
✉ contato@abc.com

Rua do Limoeiro, nº 110 - Bairro do Limão  
Santa Cruz do Rio Pardo - SP



# TEC. MULTIMÍDIA

## WEB – Cascade Style Sheet – CSS



```
.prod{
  margin: 0;
  padding: 0;
  width: 100%;
  height: 600px;
  background-color: #533a26;
}
.prod img{
  border-radius: 5px;
  float: left;
  margin: 30px;
  width: 340px;
  border: solid rgb(0, 0, 0) 1px;
}
.banner{
  margin-bottom: -5px;
}
.banner img{
  width: 100%;
}
```

```
<main>
  <div class="banner">
    <figure>
      
    </figure>
  </div>
  <div class="prod">
    <figure>
      
    </figure>
    <figure>
      
    </figure>
    <figure>
      
    </figure>
    <div class="clear"></div>
    <figure>
      
    </figure>
    <figure>
      
    </figure>
    <figure>
      
    </figure>
  </div>
</main>
```

# TEC. MULTIMÍDIA

## WEB – Cascade Style Sheet – CSS



```
.top11{
  background-color: #fde8b3;
  height: 60px;
  padding: 40px;
}
.esq_1 {
  float: left;
  width: 200px;
  font-family: Georgia, 'Times New Roman', Times, serif;
  color: #3d2a1b;
}
.esq_2 {
  float: left;
  width: 700px;
  font-family: Georgia, 'Times New Roman', Times, serif;
  color: #3d2a1b;
}
.dir_2{
  float: right;
  margin-right: 100px;
  margin-top: -10px;
}
```

```
<footer>
  <div class="top11">
    <div class="esq_1">
      <dl>
        <dt><h3>Entre em Contato</h3></dt>
        <dd> 14-99999.1111</dd>
        <dd> contato@abc.com</dd>
      </dl>
    </div>
    <div class="esq_2">
      <h2>
        Rua do Limoeiro, nº 110 - Bairro do Limão <br> Santa Cruz do Rio Pardo - SP
      </h2>
    </div>
    <div class="dir_2">
      
    </div>
  </div>
</footer>
```



# TEC. MULTIMÍDIA

WEB – Cascade Style Sheet – CSS

## ○ Novo Conteúdo!

- Layout Fixo vs. Layout Líquido;
- Imagens Líquidas;
- Max-width e Min-width;
- Estilização de tabelas e forms.

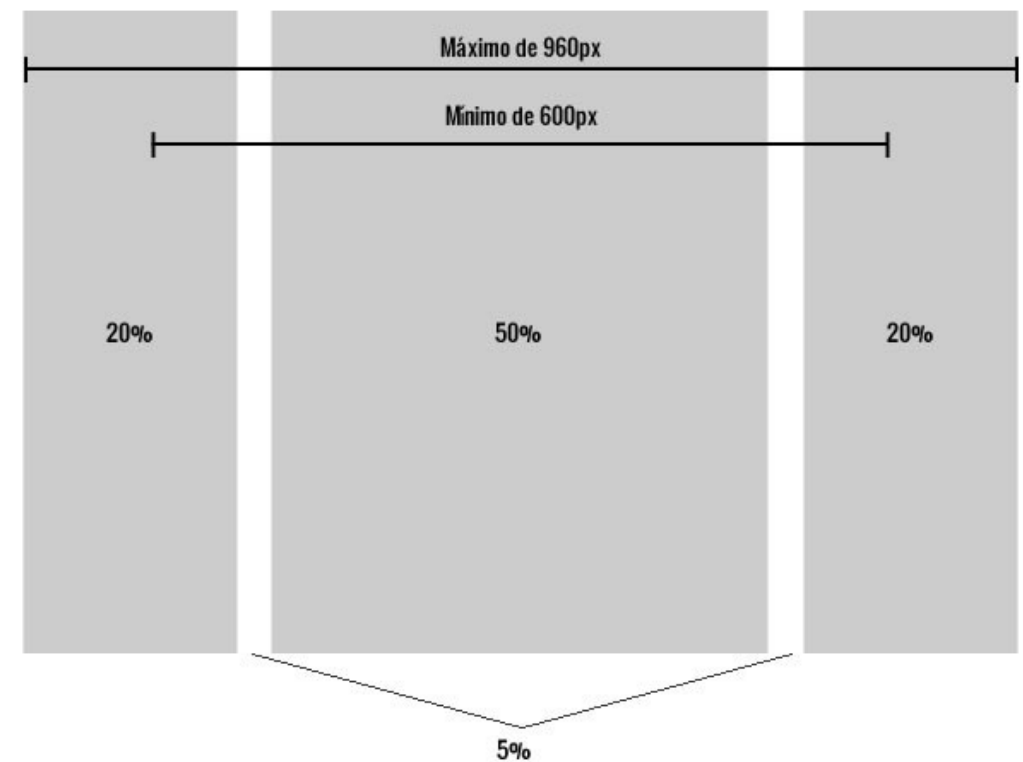
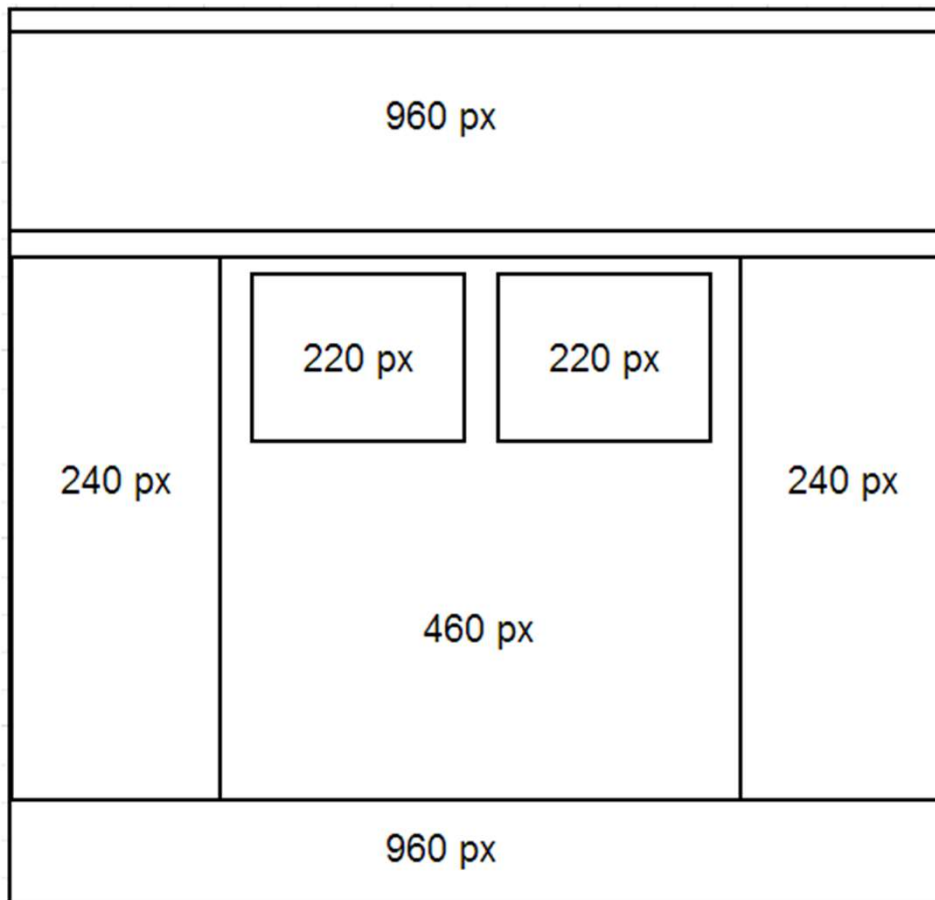


CSS



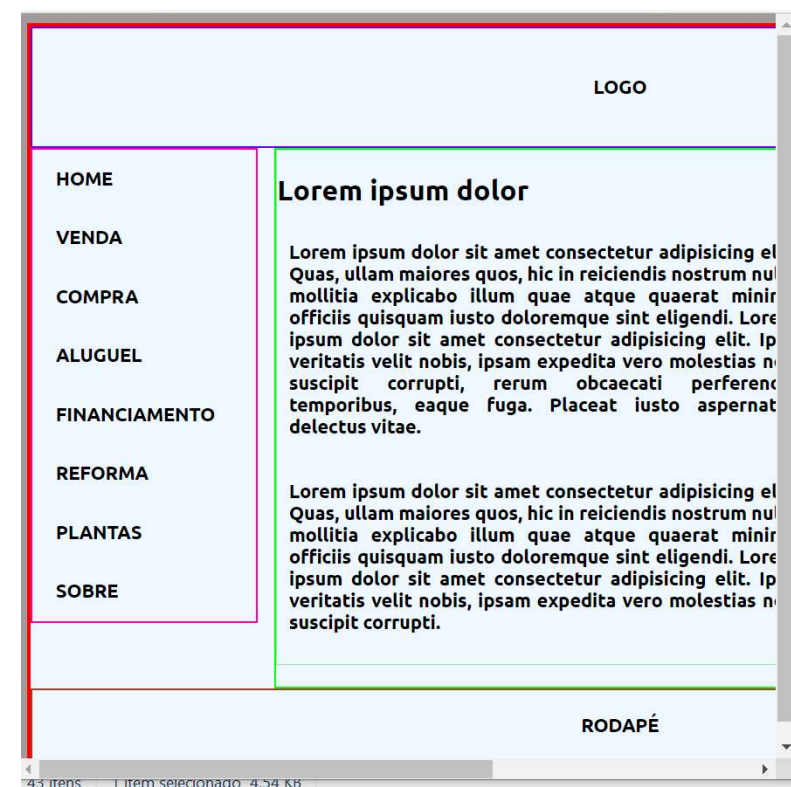
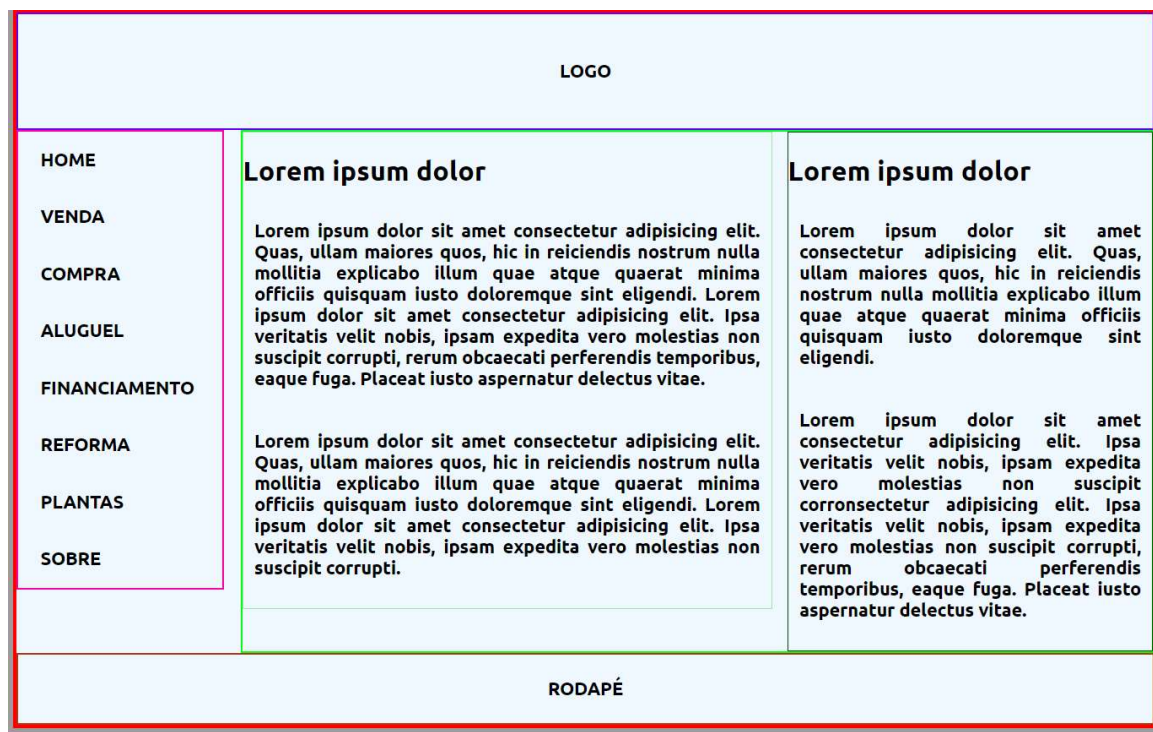
# TEC. MULTIMÍDIA

## WEB – Cascade Style Sheet – CSS



# TEC. MULTIMÍDIA

## WEB – Cascade Style Sheet – CSS





# TEC. MULTIMÍDIA

## WEB – Cascade Style Sheet – CSS



LOGO		
HOME	<h2> Lorem ipsum dolor </h2> <p> Lorem ipsum dolor sit amet consectetur adipisicing elit. Quas, ullam maiores quos, hic in reiciendis nostrum nulla mollitia explicabo illum quae atque quaerat minima officiis quisquam iusto doloremque sint eligendi. Lorem ipsum dolor sit amet consectetur adipisicing elit. Ipsa veritatis velit nobis, ipsam expedita vero molestias non suscipit corrupti, rerum obcaecati perferendis temporibus, eaque fuga. Placeat iusto aspernatur delectus vitae. </p> <p> Lorem ipsum dolor sit amet consectetur adipisicing elit. Quas, ullam maiores quos, hic in reiciendis nostrum nulla mollitia explicabo illum quae atque quaerat minima officiis quisquam iusto doloremque sint eligendi. Lorem ipsum dolor sit amet consectetur adipisicing elit. Ipsa veritatis velit nobis, ipsam expedita vero molestias non suscipit corrupti. </p>	<h2> Lorem ipsum dolor </h2> <p> Lorem ipsum dolor sit amet consectetur adipisicing elit. Quas, ullam maiores quos, hic in reiciendis nostrum nulla mollitia explicabo illum quae atque quaerat minima officiis quisquam iusto doloremque sint eligendi. </p> <p> Lorem ipsum dolor sit amet consectetur adipisicing elit. Ipsa veritatis velit nobis, ipsam expedita vero molestias non suscipit corrupti, rerum obcaecati perferendis temporibus, eaque fuga. Placeat iusto aspernatur delectus vitae. </p>
VENDA		
COMPRA		
ALUGUEL		
FINANCIAMENTO		
REFORMA		
PLANTAS		
SOBRE		
RODAPE		

LOGO		
HOME	Lorem ipsum dolor  Lorem ipsum dolor sit amet consectetur adipisicing elit. Quas, ullam maiores quos, hic in reiciendis nostrum nulla mollitia explicabo illum quae atque quaerat minima officiis quisquam iusto doloremque sint eligendi. Lorem ipsum dolor sit amet consectetur adipisicing elit. Ipsa veritatis velit nobis, ipsam expedita vero molestias non suscipit corrupti, rerum obcaecati perferendis temporibus, eaque fuga. Placeat iusto aspernatur delectus vitae.  Lorem ipsum dolor sit amet consectetur adipisicing elit. Quas, ullam maiores quos, hic in reiciendis nostrum nulla mollitia explicabo illum quae atque quaerat minima officiis quisquam iusto doloremque sint eligendi. Lorem ipsum dolor sit amet consectetur adipisicing elit. Ipsa veritatis velit nobis, ipsam expedita vero molestias non suscipit corrupti, rerum obcaecati perferendis temporibus, eaque fuga. Placeat iusto aspernatur delectus vitae.	Lorem ipsum dolor  Lorem ipsum dolor sit amet consectetur adipisicing elit. Quas, ullam maiores quos, hic in reiciendis nostrum nulla mollitia explicabo illum quae atque quaerat minima officiis quisquam iusto doloremque sint eligendi.  Lorem ipsum dolor sit amet consectetur adipisicing elit. Quas, ullam maiores quos, hic in reiciendis nostrum nulla mollitia explicabo illum quae atque quaerat minima officiis quisquam iusto doloremque sint eligendi.
VENDA		
COMPRA		
ALUGUEL		
FINANCIAMENTO		
REFORMA		
PLANTAS		
SOBRE		

# TEC. MULTIMÍDIA

WEB – Cascade Style Sheet – CSS



## Vamos codificar juntos!



```
<!DOCTYPE html>
<html lang="pt-br">
<head>
  <meta charset="UTF-8">
  <meta http-equiv="X-UA-Compatible" content="IE=edge">
  <meta name="viewport" content="width=device-width, initial-scale=1.0">
  <title>Layout Fixo</title>
  <style>
    @import url('https://fonts.googleapis.com/css2?family=Ubuntu:wght@700&display=swap');
    body{
      background-color: rgb(160, 156, 156);
      font-family: 'Ubuntu', sans-serif;
    }
    #container{
      width: 1000px;
      margin: 0 auto;
      background-color: aliceblue;
      border: solid red 3px;
    }
    .cabe{
      border: solid rgb(98, 0, 255) 2px;
      height: 100px;
      text-align: center;
      line-height: 100px;
    }
    .menu{
      border: solid rgb(255, 0, 162) 2px;
      width: 190px;
      float: left;
      height: 400px;
    }
    .menu ul{
      margin: 0;
      padding: 0;
      text-indent: 20px;
      list-style: none;
      height: 50px;
    }
  </style>
</head>
<body>
  <div id="container">
    <div class="cabe">
      <h1>Layout Fixo</h1>
    </div>
    <div class="menu">
      <ul>
        <li><a href="#">Home</a></li>
        <li><a href="#">Sobre</a></li>
        <li><a href="#">Contato</a></li>
      </ul>
    </div>
  </div>
</body>
</html>
```

```
.menu ul a{
    text-decoration: none;
    color: black;
    line-height: 50px;
}
.menu ul li:hover{
    background-color: grey;
}
.conteudo{
    border: solid rgb(0, 255, 17) 2px;
    width: 790px;
    float: right;
}
.cont_01{
    border: solid rgb(162, 227, 160) 1px;
    width: 450px;
    float: left;
}
.conteudo p{
    padding: 10px;
    text-align: justify;
}
.cont_02{
    border: solid rgb(5, 57, 14) 1px;
    width: 300px;
    float: right;
}
.roda{
    border: solid rgb(179, 55, 17) 2px;
    height: 60px;
    text-align: center;
    line-height: 60px;
}
.clear{
    clear: both;
}
```

```
<body>
  <div id="container">
    <div class="cabe">
      LOGO
    </div>
    <div class="menu">
      <ul>
        <li><a href="#">HOME</a></li>
        <li><a href="#">VENDA</a></li>
        <li><a href="#">COMPRA</a></li>
        <li><a href="#">ALUGUEL</a></li>
        <li><a href="#">FINANCIAMENTO</a></li>
        <li><a href="#">REFORMA</a></li>
        <li><a href="#">PLANTAS</a></li>
        <li><a href="#">SOBRE</a></li>
      </ul>
    </div>
    <div class="conteudo">
      <div class="cont_01">
        <h2>Lorem ipsum dolor</h2>
        <p>Lorem ipsum dolor sit amet consectetur adipisicing elit. Quas, ullam maiores quos, hic in reiciendis nostrum nulla mollitia explicabo illum quae atque quaerat minima officiis quisquam iusto doloremque sint eligendi.

        Lorem ipsum dolor sit amet consectetur adipisicing elit. Ipsa veritatis velit nobis, ipsam expedita vero molestias non suscipit corrupti, rerum obcaecati perferendis temporibus, eaque fuga. Placeat iusto aspernatur delectus vitae.
        </p>
        <p>
        Lorem ipsum dolor sit amet consectetur adipisicing elit. Quas, ullam maiores quos, hic in reiciendis nostrum nulla mollitia explicabo illum quae atque quaerat minima officiis quisquam iusto doloremque sint eligendi.

        Lorem ipsum dolor sit amet consectetur adipisicing elit. Ipsa veritatis velit nobis, ipsam expedita vero molestias non suscipit corrupti.
        </p>
      </div>
    </div>
  </div>
```



```
<div class="cont_02">
  <h2>Lorem ipsum dolor</h2>
  <p>Lorem ipsum dolor sit amet consectetur adipisicing elit.
Quas, ullam maiores quos, hic in reiciendis nostrum nulla mollitia explicabo
illum quae atque quaerat minima officiis quisquam iusto doloremque sint
eligendi.
  </p>
  <p>
    Lorem ipsum dolor sit amet consectetur adipisicing elit. Ipsa
    veritatis velit nobis, ipsam expedita vero molestias non suscipit
    corronsectetur adipisicing elit. Ipsa veritatis velit nobis, ipsam expedita
    vero molestias non suscipit corrupti, rerum obcaecati perferendis temporibus,
    eaque fuga. Placeat iusto aspernatur delectus vitae.
  </p>
</div>
</div>
<div class="clear"></div>
<div class="roda">
  RODAPÉ
</div>
</div>
</body>
</html>
```





**Agora vamos transformar em layout líquido.**



# TEC. MULTIMÍDIA

## WEB – Cascade Style Sheet – CSS



# TEC. MULTIMÍDIA

## WEB – Cascade Style Sheet – CSS



```
#container{  
  width: 92%;  
  margin: 0 auto;  
  background-color: #aliceblue;  
  min-width: 750px;  
  max-width: 1000px;  
}
```

```
.menu{  
  width: 18%;  
  height: 400px;  
  float: left;  
}
```


```
.conteudo{  
  width: 80%;  
  float: right;  
}  
  
.cont_01{  
  width: 58%;  
  float: left;  
}  
  
.cont_02{  
  width: 40%;  
  float: right;  
}
```





**Agora é com vocês, codifique o layout fluido com imagens líquidas.**

**Use as imagens disponíveis no Google Classroom.**





```

<!DOCTYPE html>
<html lang="pt-br">
<head>
  <meta charset="UTF-8">
  <meta http-equiv="X-UA-Compatible" content="IE=edge">
  <meta name="viewport" content="width=device-width, initial-scale=1.0">
  <title>Layout Líquido</title>
  <style>
    @import url('https://fonts.googleapis.com/css2?family=Ubuntu:wght@700&display=swap');
    body{
      background-color: #rgb(160, 156, 156);
      font-family: 'Ubuntu', sans-serif;
    }
    #container{
      width: 92%;
      margin: 0 auto;
      background-color: #aliceblue;
      min-width: 750px;
      max-width: 1000px;
    }
    .cabe{
      height: 200px;
      text-align: center;
      line-height: 200px;
      background: #225992 url(Imagem/cabecalho2.jpg) no-repeat center;
    }
    .menu{
      width: 18%;
      height: 400px;
      float: left;
    }
    .menu ul{
      margin: 0;
      padding: 0;
      text-indent: 20px;
      list-style: none;
      height: 50px;
    }
  </style>
</head>

```

```

    .menu ul a{
      text-decoration: none;
      color: #black;
      line-height: 50px;
    }
    .menu ul li:hover{
      background-color: #grey;
    }
    .conteudo{
      width: 80%;
      float: right;
    }
    .cont_01{
      width: 58%;
      float: left;
    }
    .conteudo p{
      padding: 10px;
      text-align: justify;
    }
    .cont_02{
      width: 40%;
      float: right;
    }
    .roda{
      height: 60px;
      text-align: center;
      line-height: 60px;
      clear: both;
    }
    img.img-noticia{
      width: 94%;
      padding: 2%;
    }
  </style>

```

```

</head>

```

```
<body>
  <div id="container">
    <div class="cabe">
      LOGO
    </div>
    <div class="menu">
      <ul>
        <li><a href="#">HOME</a></li>
        <li><a href="#">VENDA</a></li>
        <li><a href="#">COMPRA</a></li>
        <li><a href="#">ALUGUEL</a></li>
        <li><a href="#">FINANCIAMENTO</a></li>
        <li><a href="#">REFORMA</a></li>
        <li><a href="#">PLANTAS</a></li>
        <li><a href="#">SOBRE</a></li>
      </ul>
    </div>
    <div class="conteudo">
      <div class="cont_01">
        <h2>Lorem ipsum dolor</h2>
        
        <p>Lorem ipsum dolor sit amet consectetur adipisicing elit. Quas, ullam maiores quos, hic in reiciendis nostrum nulla mollitia explicabo illum quae atque quaerat minima officiis quisquam iusto doloremque sint eligendi.
        Lorem ipsum dolor sit amet consectetur adipisicing elit. Ipsa veritatis velit nobis, ipsam expedita vero molestias non suscipit corrupti, rerum obcaecati perferendis temporibus, eaque fuga. Placeat iusto aspernatur delectus vitae.
        </p>
        <p>
        Lorem ipsum dolor sit amet consectetur adipisicing elit. Quas, ullam maiores quos, hic in reiciendis nostrum nulla mollitia explicabo illum quae atque quaerat minima officiis quisquam iusto doloremque sint eligendi.
        Lorem ipsum dolor sit amet consectetur adipisicing elit. Ipsa veritatis velit nobis, ipsam expedita vero molestias non suscipit corrupti.
        </p>
      </div>
      <div class="cont_02">
        <h2>Lorem ipsum dolor</h2>
        <p>Lorem ipsum dolor sit amet consectetur adipisicing elit. Quas, ullam maiores quos, hic in reiciendis nostrum nulla mollitia explicabo illum quae atque quaerat minima officiis quisquam iusto doloremque sint eligendi.
        </p>
      </div>
    </div>
  </div>
</body>
```

```
</div>
<div class="cont_02">
  <h2>Lorem ipsum dolor</h2>
  <p>Lorem ipsum dolor sit amet consectetur adipisicing elit. Quas, ullam maiores quos, hic in reiciendis nostrum nulla mollitia explicabo illum quae
  atque quaerat minima officiis quisquam iusto doloremque sint eligendi.
  </p>
  <p>
  Lorem ipsum dolor sit amet consectetur adipisicing elit. Ipsa veritatis velit nobis, ipsam expedita vero molestias non suscipit corronsectetur
  adipisicing elit. Ipsa veritatis velit nobis, ipsam expedita vero molestias non suscipit corrupti, rerum obcaecati perferendis temporibus, eaque
  fuga. Placeat iusto aspernatur delectus vitae.
  </p>
</div>
</div>
<div class="roda">
  RODAPÉ
</div>
</div>
</body>
</html>
```





**SESI SENAI**

# TEC. MULTIMÍDIA

## WEB – Cascade Style Sheet – CSS

### ○ Estilização de tabelas.

#### Tabela Estilizada

F U N C I O N Á R I O S				
CÓDIGO	NOME	IDADE	CIDADE	SALÁRIO
001	João	26 anos	Ourinhos	R\$ 5.400,00
002	Maria	25 anos	Ipaussu	R\$ 7.300,00
003	José	21 anos	Canitar	R\$ 3.100,00
004	Antônia	32 anos	SCRPardo	R\$ 5.400,00



```
table{
  font-family: Verdana, Geneva, Tahoma, sans-serif;
  width: 600px;
  border-collapse: collapse;/*separate*/
}
th, td , caption{
  padding: 10px;
}
th, caption{
  text-transform: uppercase;
  border-top: 2px solid black;
  border-bottom: 1px solid green;
}
th{
  text-align: left;
}
caption{
  font-size: 1.5em;
  letter-spacing: 1.1em;
  font-weight: 900;
}
tr.alternado{
  background-color: rgb(232, 230, 230);
}
tr:hover{
  background-color: yellowgreen;
}
.numero{
  text-align: right;
}
```



```
<!DOCTYPE html>
<html lang="pt">
<head>
  <meta charset="UTF-8">
  <meta http-equiv="X-UA-Compatible" content="IE=edge">
  <meta name="viewport" content="width=device-width, initial-scale=1.0">
  <title>Tabela e Formulário</title>
  <style>
    table{
      font-family: Verdana, Geneva, Tahoma, sans-serif;
      width: 600px;
      border-collapse: collapse; /*separate*/
    }
    th, td , caption{
      padding: 10px;
    }
    th, caption{
      text-transform: uppercase;
      border-top: 2px solid black;
      border-bottom: 1px solid green;
    }
    th{
      text-align: left;
    }
    caption{
      font-size: 1.5em;
      letter-spacing: 1.1em;
      font-weight: 900;
    }
    tr.alternado{
      background-color: rgb(232, 230, 230);
    }
    tr:hover{
      background-color: yellowgreen;
    }
    .numero{
      text-align: right;
    }
  </style>
</head>
```

```

<body>
  <h1>Tabela Estilizada</h1>
  <table>
    <caption>Funcionários</caption>
    <thead>
      <tr>
        <th>Código</th>
        <th>Nome</th>
        <th>Idade</th>
        <th>Cidade</th>
        <th class="numero">Salário</th>
      </tr>
    </thead>
    <tbody>
      <tr class="alternado">
        <td>001</td>
        <td>João </td>
        <td>26 anos</td>
        <td>Ourinhos</td>
        <td class="numero">R$ 5.400,00</td>
      </tr>
      <tr>
        <td>002</td>
        <td>Maria</td>
        <td>25 anos</td>
        <td>Ipaussu</td>
        <td class="numero">R$ 7.300,00</td>
      </tr>
    </tbody>
  </table>

```

```

      <tr class="alternado">
        <td>003</td>
        <td>José</td>
        <td>21 anos</td>
        <td>Canitar</td>
        <td class="numero">R$ 3.100,00</td>
      </tr>
      <tr>
        <td>004</td>
        <td>Antônia</td>
        <td>32 anos</td>
        <td>SCRPardo</td>
        <td class="numero">R$ 5.400,00</td>
      </tr>
    </tbody>
  </table>
</body>
</html>

```

# TEC. MULTIMÍDIA

## WEB – Cascade Style Sheet – CSS



### ○ **Estilização de formulários.**

#### Formulário Estilizado

##### Dados do Contato

Nome:

e-Mail:

URL:

##### Comentários

Mensagem:

##### Lembrar de mim?

☐ Sim ☐ Não

Enviar dados

```
body{
  font-family: 'Gill Sans', 'Gill Sans MT', Calibri, 'Trebuchet MS', sans-serif;
  background-color: grey;
}
#container{
  margin: 0 auto;
  width: 50%;
  background-color: white;
  border-radius: 5px;
  padding: 30px;
}
fieldset{
  background-color: rgb(227, 224, 224);
  border: 1px solid rgb(171, 170, 170);
  margin: 10px;
}
legend{
  font-weight: bold;
}
label{
  display: block;
  cursor: pointer;
}
.cont{
  display: inline;
  cursor: pointer;
}
.cc{
  width: 100%;
}
textarea{
  width: 100%;
  height: 80px;
  resize: none;
}
.bot{
  margin: 10px 0 0 10px;
}
```



```

<!DOCTYPE html>
<html lang="pt-br">
<head>
  <meta charset="UTF-8">
  <meta http-equiv="X-UA-Compatible" content="IE=edge">
  <meta name="viewport" content="width=device-width, initial-scale=1.0">
  <title>Formulário Estilizado</title>
  <style>
    body{
      font-family: 'Gill Sans', 'Gill Sans MT', Calibri, 'Trebuchet MS',
sans-serif;
      background-color: grey;
    }
    #container{
      margin: 0 auto;
      width: 50%;
      background-color: white;
      border-radius: 5px;
      padding: 30px;
    }
    fieldset{
      background-color: rgb(227, 224, 224);
      border: 1px rgb(171, 170, 170) solid;
      margin: 10px;
    }
    legend{
      font-weight: bold;
    }
    label{
      display: block;
      cursor: pointer;
    }
    .cont{
      display: inline;
      cursor: pointer;
    }
  }

```

```

    .cc{
      width: 100%;
    }
    textarea{
      width: 100%;
      height: 80px;
      resize: none;
    }
    .bot{
      margin: 10px 0 0 10px;
    }
  </style>
</head>

```

```

<body>
  <div id="container">
    <h1>Formulário Estilizado</h1>
    <form method="post" action="#">
      <fieldset>
        <legend>Dados do Contato</legend>
        <div>
          <label for="nome">Nome:</label>
          <input class="cc" type="text" nome="nome" id="nome">
        </div>
        <div>
          <label for="email">e-Mail:</label>
          <input class="cc" type="text" nome="email" id="email">
        </div>
        <div>
          <label for="url">URL:</label>
          <input class="cc" type="text" nome="url" id="url">
        </div>
      </fieldset>
      <fieldset>
        <legend>Comentários</legend>
        <div>
          <label for="meng">Mensagem:</label>
          <textarea name="mensagem" id="meng"></textarea>
        </div>
      </fieldset>
    </form>
  </div>
</body>
</html>

```

```

      <fieldset>
        <legend>Lembrar de mim?</legend>
        <div>
          <input type="radio" name="lembrar" id="sim"
value="sim">
          <label class="cont" for="sim"> Sim</label>
          <input type="radio" name="lembrar" id="nao"
value="sim">
          <label class="cont" for="nao"> Não</label>
        </div>
      </fieldset>
      <div class="bot">
        <button type="submit">Enviar dados</button>
      </div>
    </form>
  </div>
</body>
</html>

```


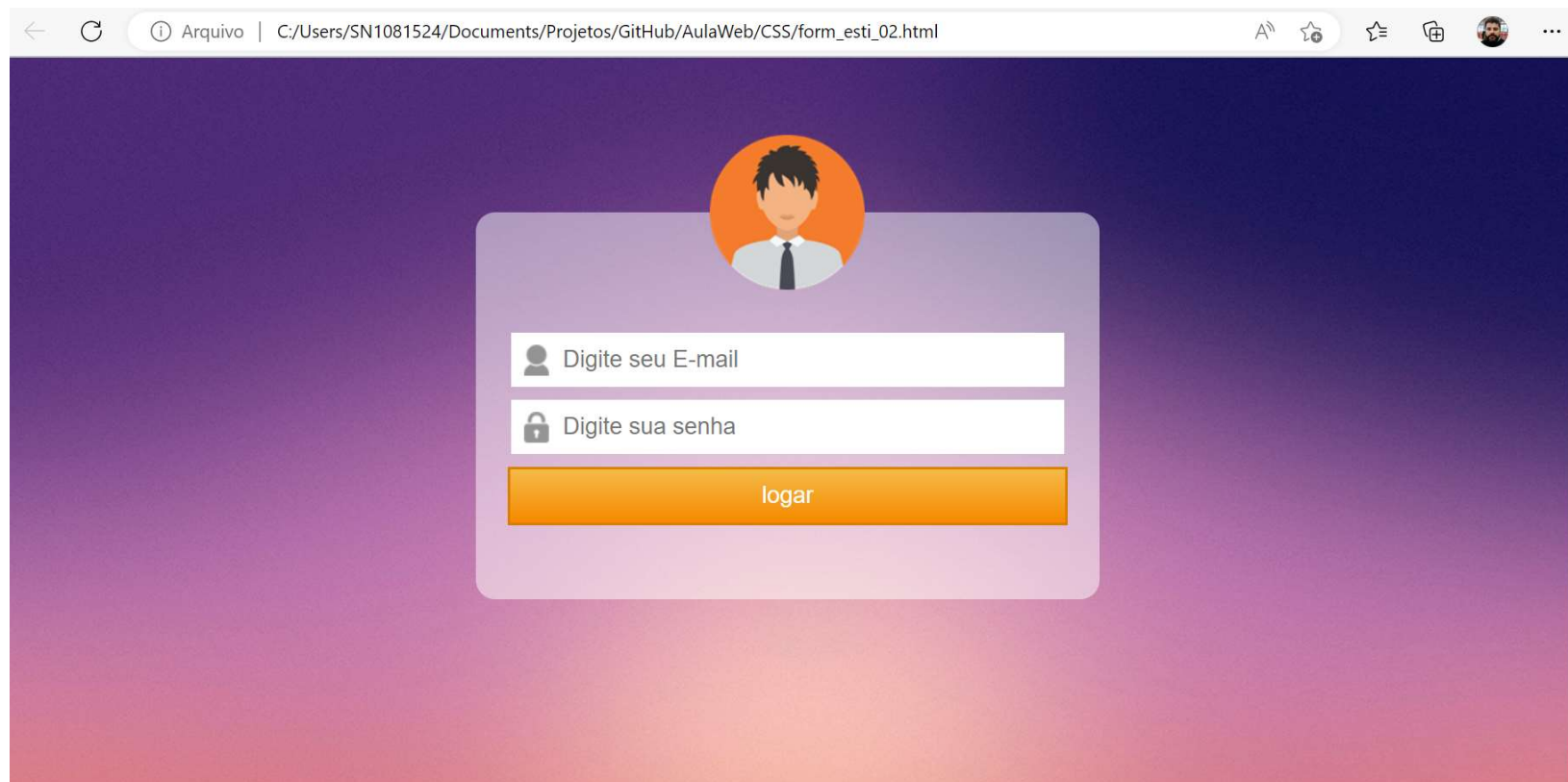


# TEC. MULTIMÍDIA

WEB – Cascade Style Sheet – CSS



## ○ Exercício.html



```
<!DOCTYPE html>
<html lang="pt-br">
<head>
  <meta charset="UTF-8">
  <meta http-equiv="X-UA-Compatible" content="IE=edge">
  <meta name="viewport" content="width=device-width, initial-scale=1.0">
  <title>Página de Login</title>
  <style>
    body{
      font-family: 'Trebuchet MS', 'Lucida Sans Unicode', 'Lucida Grande', 'Lucida Sans', Arial, sans-serif;
      background-color: #643d87;
      background-image: url(Imagem/fundo.jpg);
    }
    #principal{
      width: 40%;
      height: 300px;
      background-color: rgba(255, 255, 255, 0.5);
      margin: 0 auto;
      margin-top: 120px;
      border-radius: 15px;
      min-width: 400px;
      max-width: 600px;
      text-align: center;
    }
    #principal img{
      width: 120px;
      margin-top: -60px;
      margin-bottom: 30px;
    }
  </style>

```

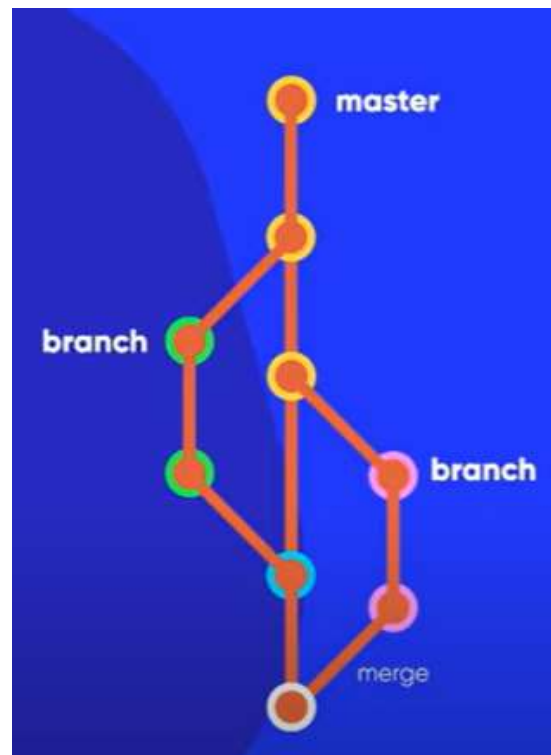
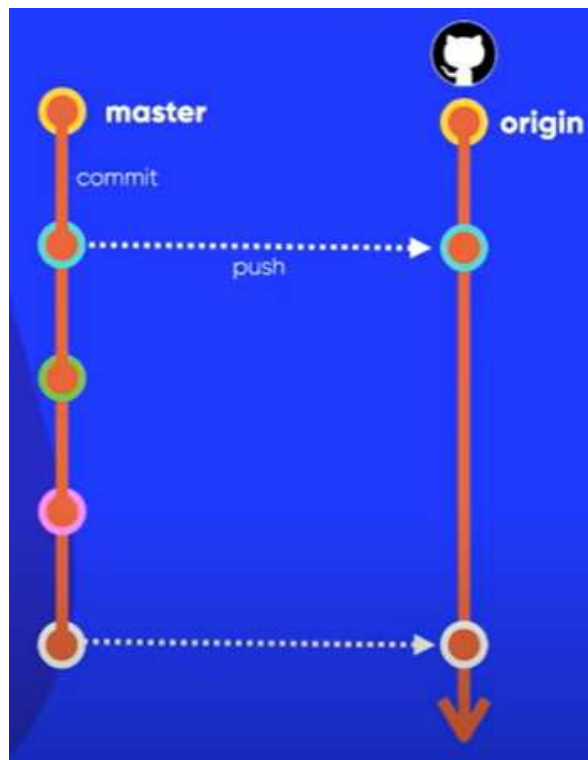
```
input{
  width: 80%;
  height: 40px;
  font-size: 18px;
  margin-bottom: 10px;
  background-color: #fff;
  padding-left: 40px;
  border: none;
}
input.email{
  background-image: url(Imagem/icone-usuario.png);
  background-repeat: no-repeat;
  background-position: 10px;
}
input.senha{
  background-image: url(Imagem/icone-cadeado.png);
  background-repeat: no-repeat;
  background-position: 10px;
}
input.submit{
  color: #fff;
  background-color: #f79300;
  border: 2px solid #db7d00;
  padding: 5px 20px;
  height: 45px;
  width: 90%;
  background: linear-gradient(to bottom, #f5bb47, #f68a00);
}
</style>
```

```
<body>
  <div id="principal">
    
    <form method="post" action="#">
      <div>
        <input class="email" type="text" name="email" id="email" placeholder="Digite seu E-mail" required>
      </div>
      <div>
        <input class="senha" type="password" name="senha" id="senha" placeholder="Digite sua senha"
        required>
      </div>
      <div>
        <input class="submit" type="submit" value="logar">
      </div>
    </form>
  </div>
</body>
</html>
```

# TEC. MULTIMÍDIA

WEB – Cascade Style Sheet – CSS

## ○ Versionamentos – Branch e Merge



- **Branch** – permite criar e excluir ramificações.
- **Merge** - unifica algum histórico bifurcado.



Curso em Vídeo ✓  
1,97 mi de inscritos

# TEC. MULTIMÍDIA

WEB – Cascade Style Sheet – CSS



## Vamos Testar!!







## Seleção sub15 inicia mundial



Lorem ipsum dolor sit amet consectetur adipisicing elit. Cupiditate voluptatem fugiat eum inventore laboriosam sed officiis a exercitationem consequuntur sequi quo explicabo in architecto dignissimos quibusdam aperiam, pariatur optio obcaecati. Lorem, ipsum dolor sit amet consectetur adipisicing elit. Iusto quam perspiciatis adipisci quaerat, repellendus aliquam, et quia velit ut hic similique. Itaque numquam consectetur et distinctio quaerat autem dignissimos reiciendis! Lorem ipsum dolor sit amet consectetur adipisicing elit. Labore,

recusandae! Ex inventore quibusdam iure eum assumenda laborum velit sint quas, fuga obcaecati optio voluptates, veniam laboriosam adipisci saepe eligendi soluta!

[Leia mais...](#)

## VAR será investigado por MPF

Lorem ipsum dolor sit amet consectetur adipisicing elit. Cupiditate voluptatem fugiat eum inventore laboriosam sed officiis a exercitationem consequuntur sequi quo explicabo in architecto dignissimos quibusdam aperiam, pariatur optio obcaecati. Lorem, ipsum dolor sit amet consectetur adipisicing elit. Iusto quam perspiciatis adipisci quaerat, repellendus aliquam, et quia velit ut hic similique. Itaque numquam consectetur et distinctio quaerat autem dignissim



Lorem ipsum dolor sit amet consectetur adipisicing elit. Labore, recusandae!

Ex inventore quibusdam iure eum assumenda laborum velit sint quas, fuga obcaecati optio voluptates, veniam laboriosam adipisci saepe eligendi soluta! Lorem ipsum dolor sit amet consectetur adipisicing elit. Labore, recusandae! Ex inventore quibusdam iure eum assumenda laborum velit sint quas, fuga obcaecati optio voluptates, veniam laboriosam adipisci saepe eligendi soluta!

[Leia mais...](#)

### Coluna do Zé Adauto



Lorem, ipsum dolor sit amet consectetur adipisicing elit. Doloremque minima, quod voluptatum ad ullam aliquid aliquam. Dolor maiores adipisci, sequi repudiandae quisquam asperiores veniam esse ab voluptatum inventore.

[Leia mais...](#)

Anúncios Google

Não exibir mais este anúncio

Anúncio? Por quê? @





DEPARTAMENTO REGIONAL  
**DE SÃO PAULO**

[www.sp.senai.br](http://www.sp.senai.br)