

Credit Card Transaction Report

Count

656K

Amt

45M

Revenue

55M

Total Interest

8M

Week_Start_Date

All

F M

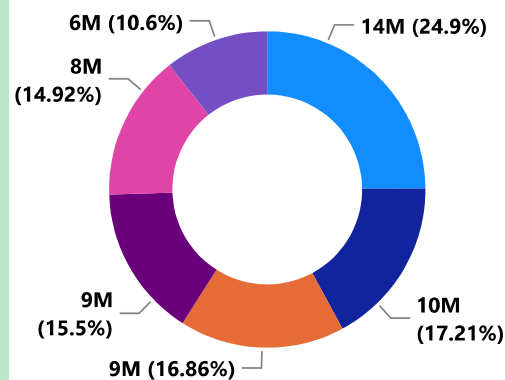
Q4 Q3 Q2 Q1

Silver Blue Gold Platinum

Card_Category	Sum of Total_Trans_Amt	Sum of Revenue	Sum of Interest_Earned
Blue	36957875	46139398	6495888
Silver	4586746	5586332	812081
Gold	2024078	2454072	373784
Platinum	953314	1135608	161629
Total	44522013	55315410	7843382

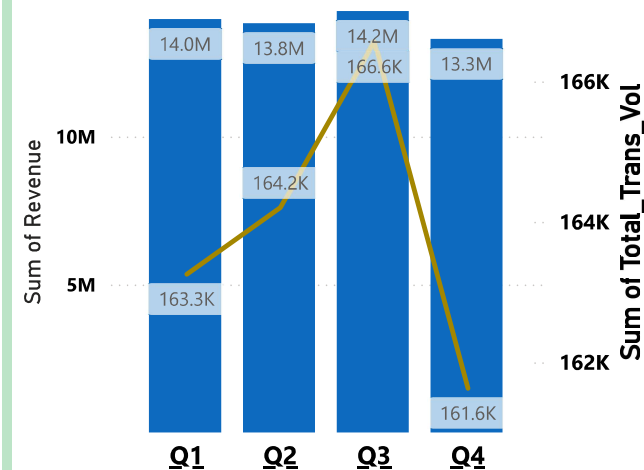
Sum of Revenue by exp_type

Bills Entertainment Fuel Grocery Food

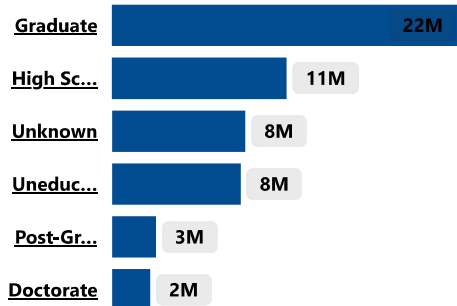


QTR Revenue and Total Trans count

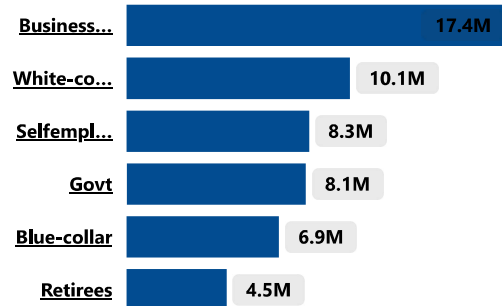
Sum of Revenue Sum of Total_Trans_Vol



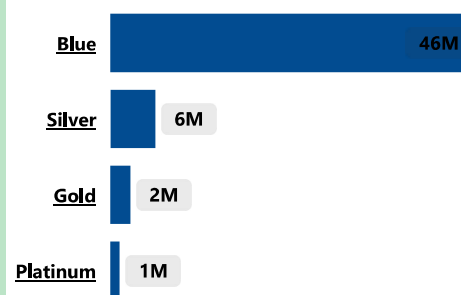
Revenue by Education Class



Revenue by Profession



Revenue by Card Type



Sum of Revenue by chip

