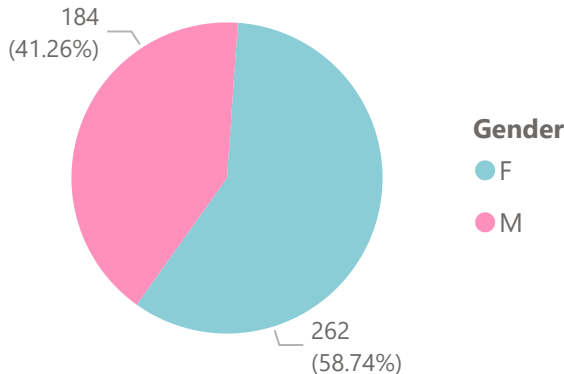
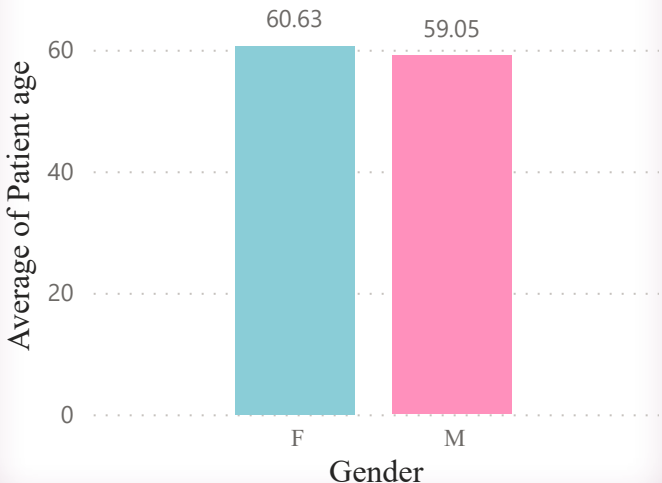


PATIENT HEALTH TEST ANALYSIS

Smoker Distribution by Gender



Average of Patient age by Gender



BMI Category

- ☐ Normal Weight
- ☒ Obese
- ☐ Overweight
- ☐ Underweight

Average Heart Rate

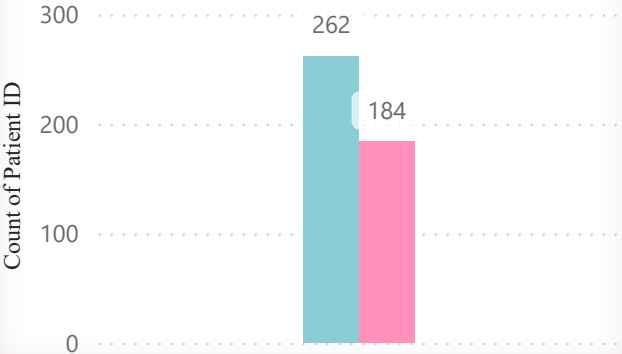
170.08

Average Blood Pressure

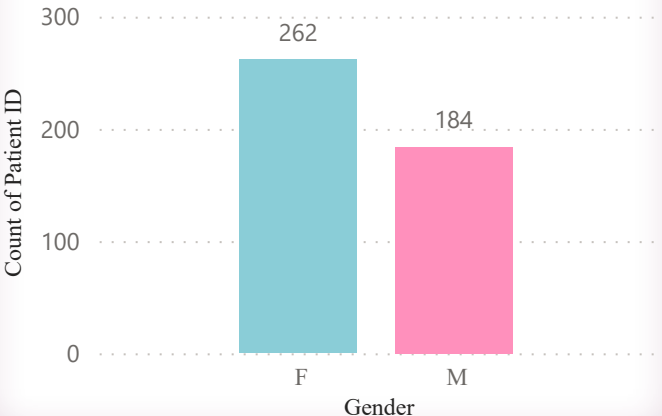
96.37

BMI Category Distribution Analysis by Age Group

Gender ● F ● M



Distribution of Patients by Age Group



Age Group

- ☐ Adult
- ☒ Old
- ☐ Teenagers

Average Patient Age

59.98

Total Patients

446

Patient ID

☐ (Blank)

☐ 0

☐ 1

☐ 2

☐ 3

☐ 4

☐ 5

☒ 6

☐ 7

☐ 8

☐ 9

☐ 17

☐ 20

☐ 24

☐ 25

☐ 27

☐ 29

☐ 46

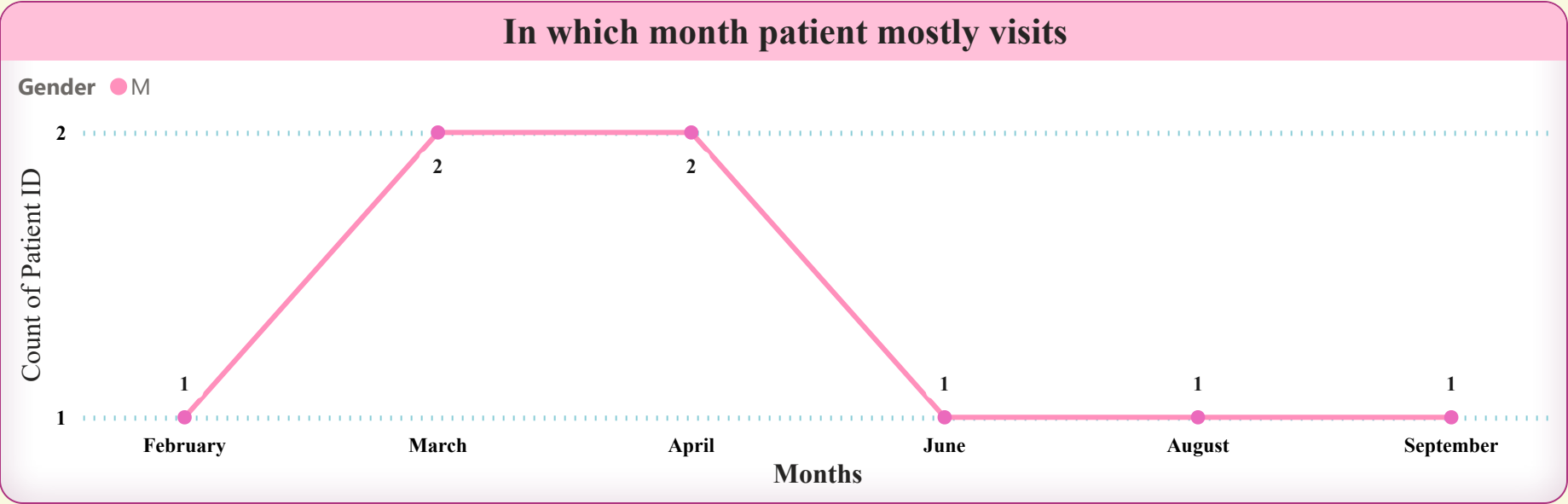
☐ 47

☐ 50

General Details of Patient						
6	60	M	No	19.03	2023	Qtr 1
Patient ID	Patient age	Gender	Smoker	BMI	Year	Quarter

Blood Test Report of Patient				
129	62	56	53	0.70
Cholesterol	LDL (mg/dl)	HDL (mg/dl)	triglyceride (mg/dl)	serum creatinine (mg/dl)

11	83	20	1	14.00
ALT (U/I)	fasting blood sugar (...)	AST (U/I)	Urine protein	hemoglobin (g/dl)



Patient ID

☐ (Blank)

☐ 0

☐ 1

☐ 2

☐ 3

☐ 4

☐ 5

☒ 6

☐ 7

☐ 8

Months

☐ (Blank)

☐ January

☐ February

☐ March

☐ April

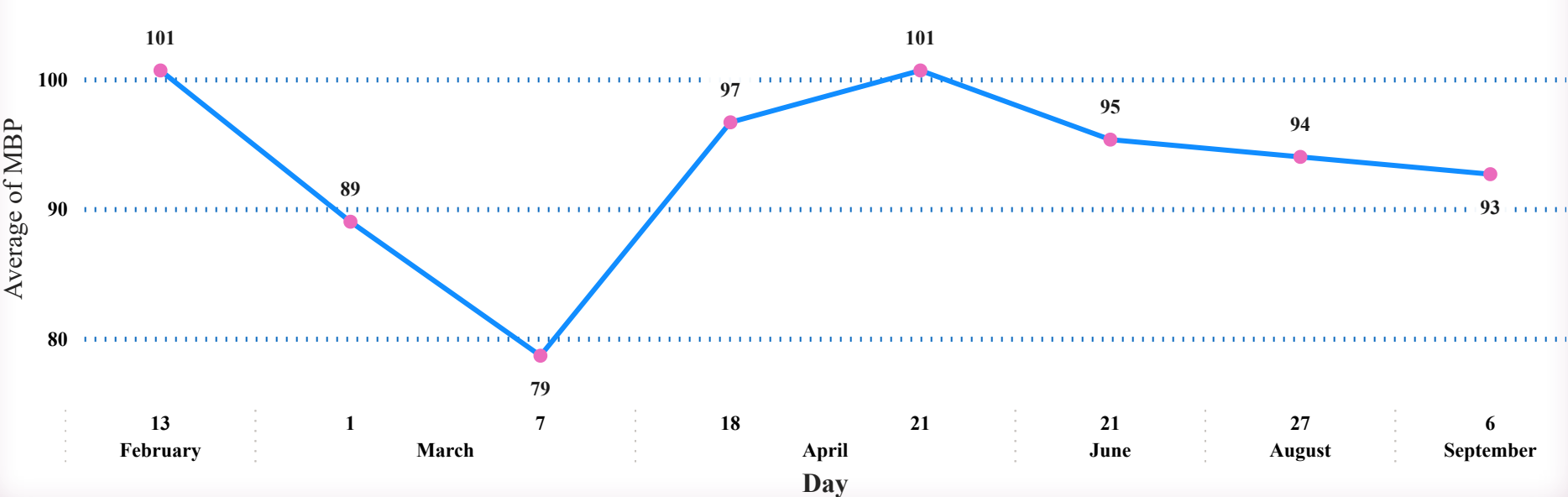
☐ May

☐ June

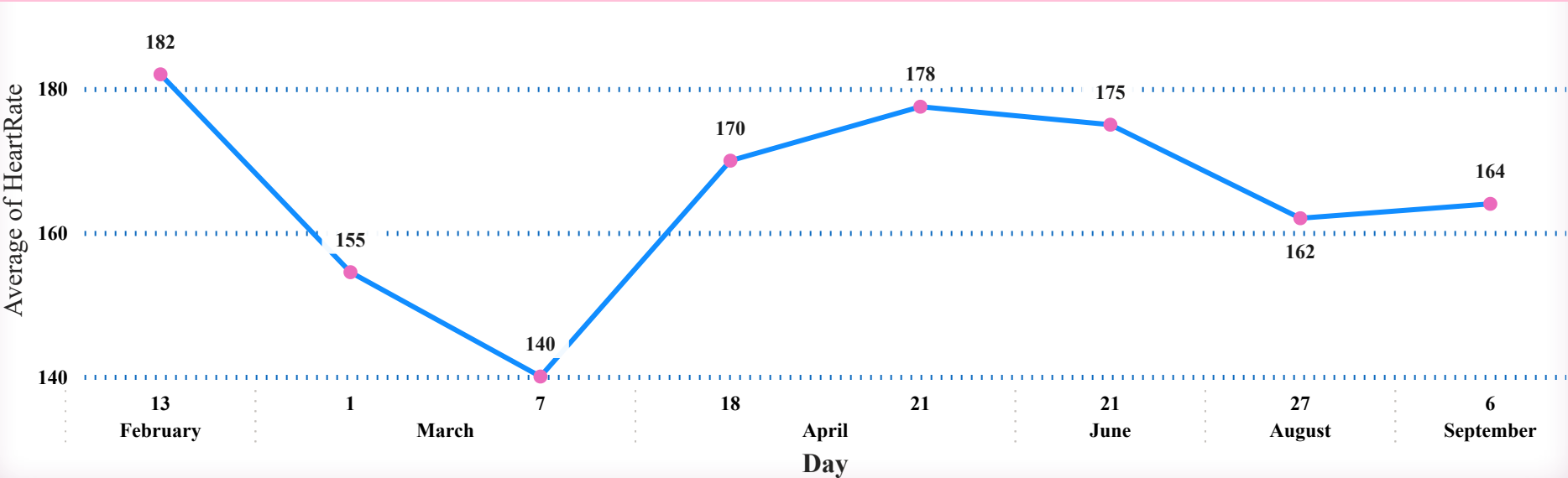
☐ July

☐ August

Average Mean Blood Pressure Analysis by Day of Week and Month



Average Heart Rate Analysis by Day of Week, Month, and Day"



Patient ID

☐ (Blank)

☐ 0

☐ 1

☐ 2

☐ 3

☐ 4

☐ 5

☒ 6

☐ 7

☐ 8

Months

☐ (Blank)

☐ January

☐ February

☐ March

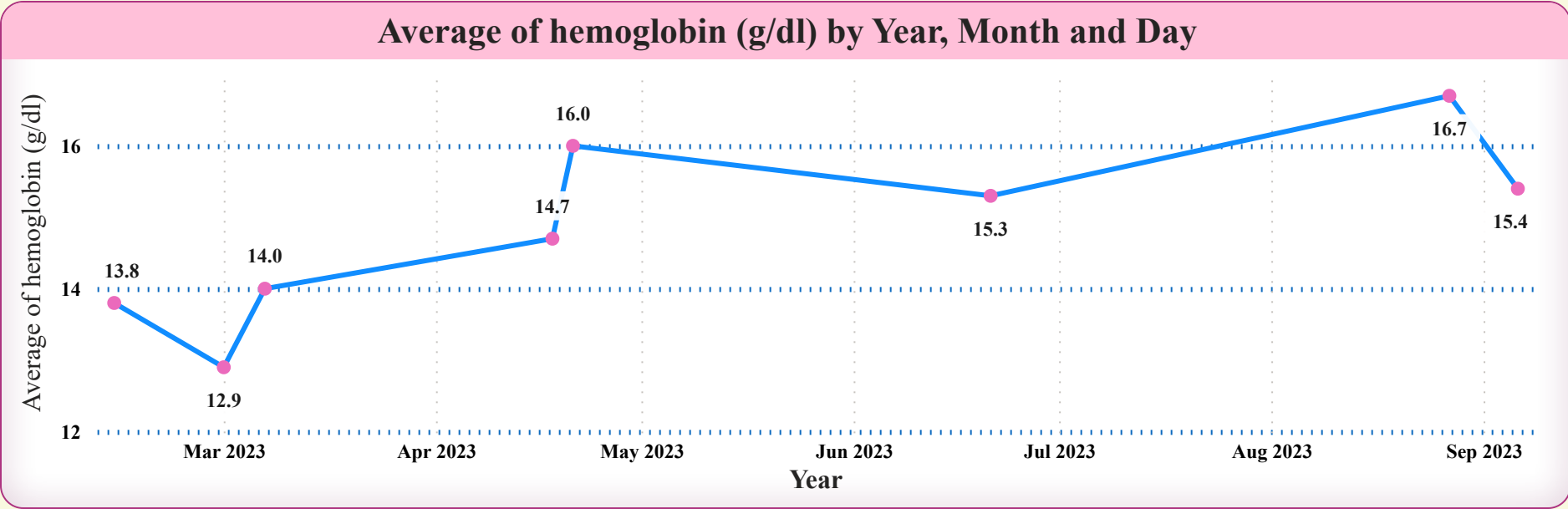
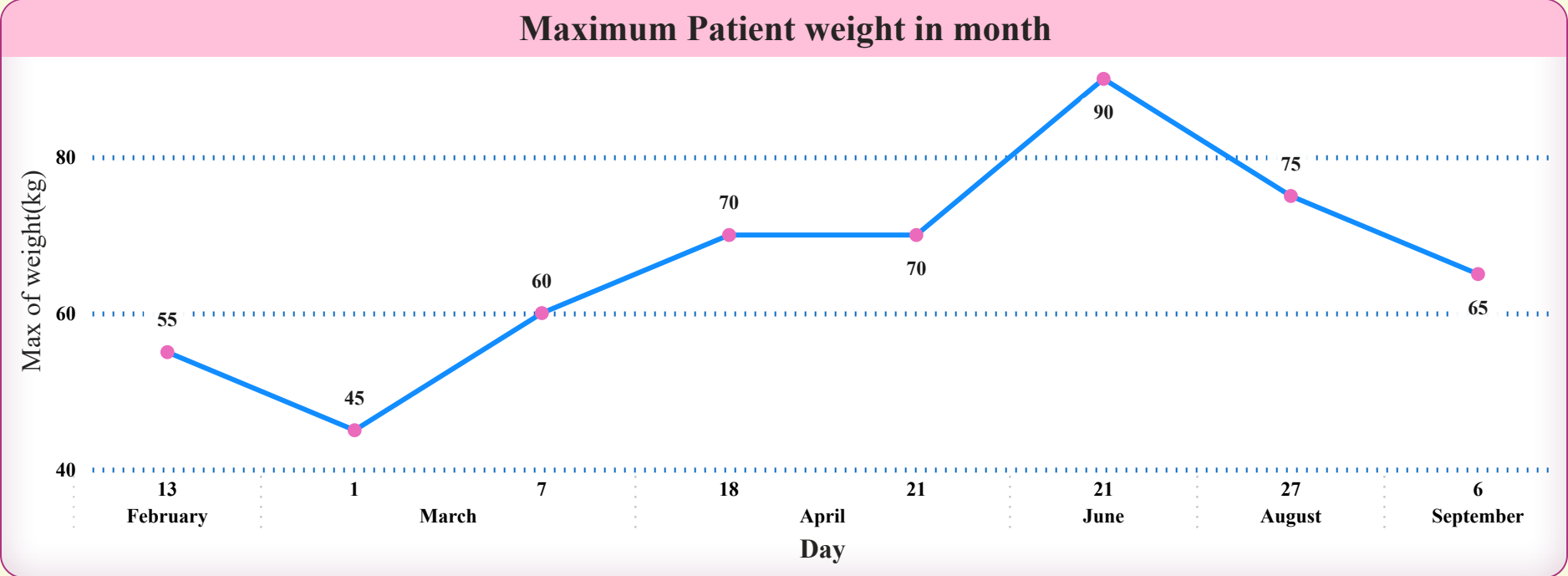
☐ April

☐ May

☐ June

☐ July

☐ August



Patient ID

☐ (Blank)

☐ 0

☐ 1

☐ 2

☐ 3

☐ 4

☐ 5

☒ 6

☐ 7

Months

☐ (Blank)

☐ January

☐ February

☐ March

☐ April

☐ May

☐ June

☐ July

☐ August

☐ September

BLOOD PRESSURE REPORT							
DayOfWeekColumn	Patient ID	Year	Month	Day	relaxation (mm hg)	systolic (mm hg)	BloodPressureCategory
Friday	6	2023	April	21	83	136	Stage 1 High (130-139/80-89)
Monday	6	2023	February	13	80	142	Stage 1 High (130-139/80-89)
Sunday	6	2023	August	27	80	122	Stage 1 High (130-139/80-89)
Tuesday	6	2023	March	7	64	108	Normal (Below 120/80)
Tuesday	6	2023	April	18	80	130	Stage 1 High (130-139/80-89)
Wednesday	6	2023	March	1	75	117	Normal (Below 120/80)
Wednesday	6	2023	June	21	74	138	Stage 1 High (130-139/80-89)
Wednesday	6	2023	September	6	76	126	Elevated (120-129/80)

