

# Credit Card Customer Report

weekly Report

All

Medium

739.67M

low

739.10M

High

738.20M

M

91M

F

75M

Total Revenue

166M

Interest

23.53M

Customer

30.32K

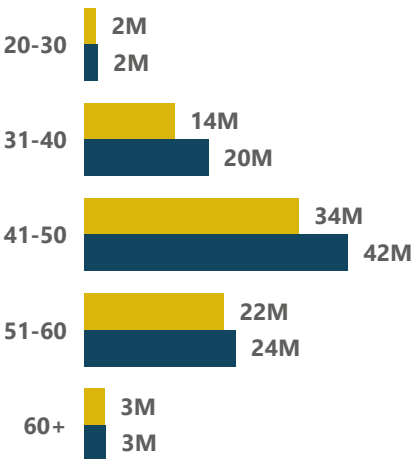
CSS

3.19

customer_job	Sum of Revenue	Sum of interest_earned	Average of income	Count of personal_loan
Selfemployeed	24785273	33,59,225.43	29247.88	2575
Businessman	52163497	76,18,170.93	98348.20	1901
Blue-collar	20712836	28,58,401.71	45764.51	1579
White-collar	30343968	43,23,221.79	67399.52	1542
Govt	24335104	34,80,049.11	58212.45	1525
Total	152340678	2,16,39,068.97	57798.66	9122

## Revenue by Age Group

gender ● F ● M



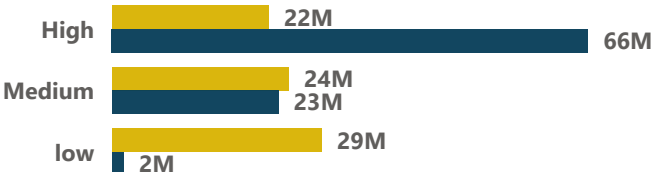
## Age Group

60+	41-50	31-40	51-60	20-30
742.02M	739.04M	738.80M	738.69M	737.40M

Q4	Q3	Q2	Q1
796.68M	734.04M	715.38M	710.63M

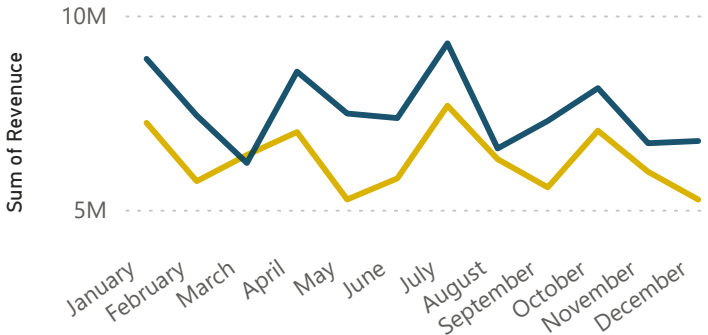
## Revenue by Customer Network

gender ● F ● M



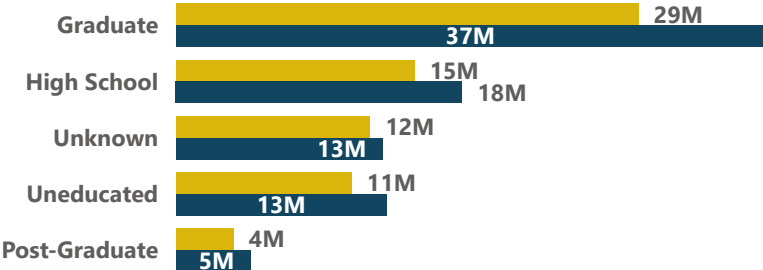
## Sum of Revenue by Month and gender

gender ● F ● M



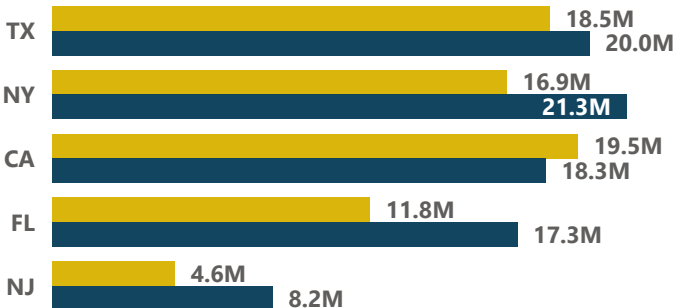
## Sum of Revenue by education\_level and gender

gender ● F ● M



## Revenue by State

gender ● F ● M



Quick measure