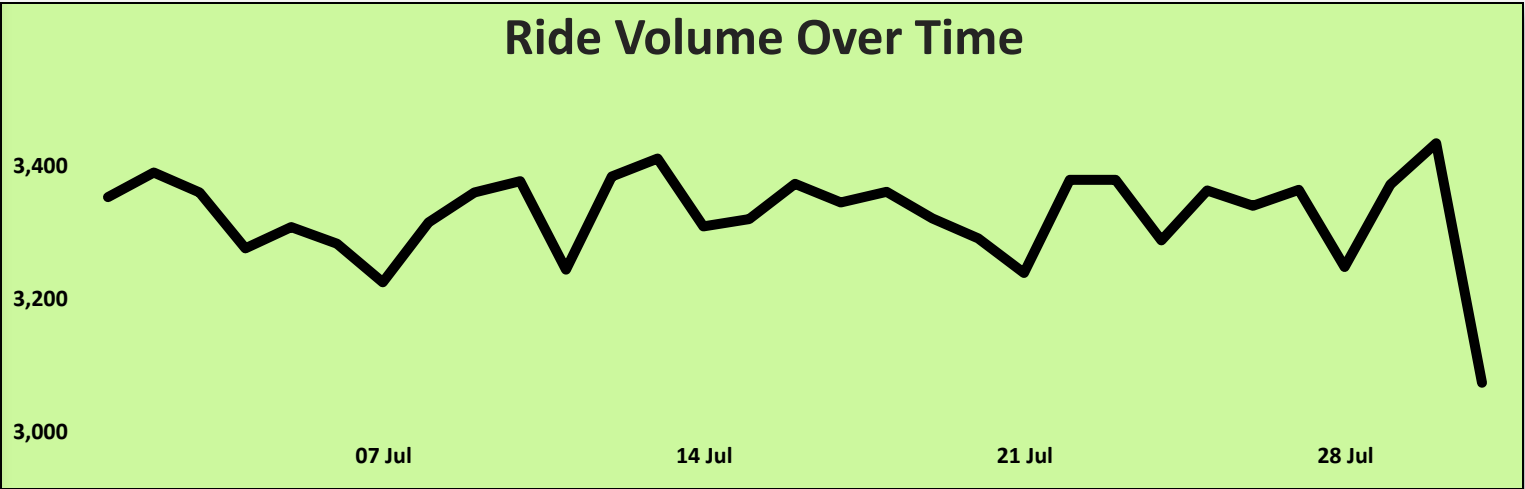


Total Bookings

103024

Date





Overall



Vehicle
Type



Cancellation



Revenue



Ratings

<u>Vehicle Type</u>	<u>Total Booking Value</u>	<u>Success Booking Value</u>	<u>Avg. Distance Travelled</u>	<u>Total Dist. Travelled</u>
Prime Sedan	8.30M	5.22M	25.01	234.54K
Prime SUV	7.93M	4.88M	24.88	223.85K
Prime Plus	8.05M	5.02M	25.03	227.19K
Mini	7.99M	4.89M	24.98	225.70K
Auto	8.09M	4.89M	10.04	92.04K
Bike	7.99M	4.97M	24.93	227.75K
E-Bike	8.18M	5.05M	25.15	230.84K



Overall



Vehicle
Type



Cancellation

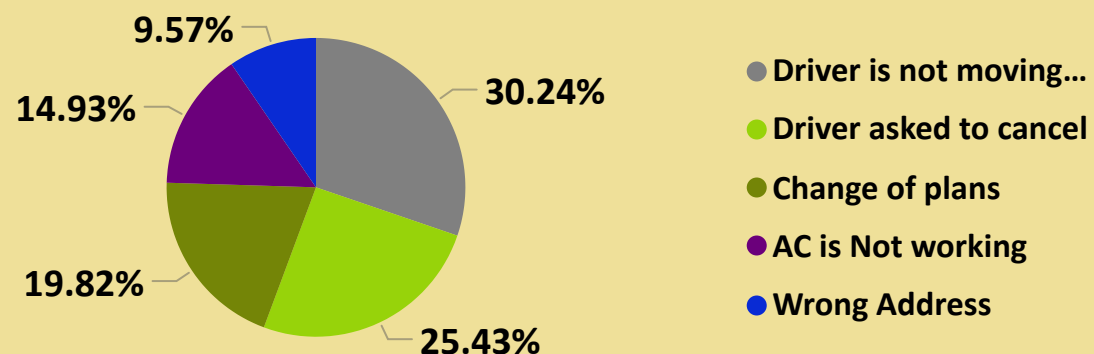


Revenue



Ratings

Cancelled Rides by Customer



Total Bookings

103024

Date

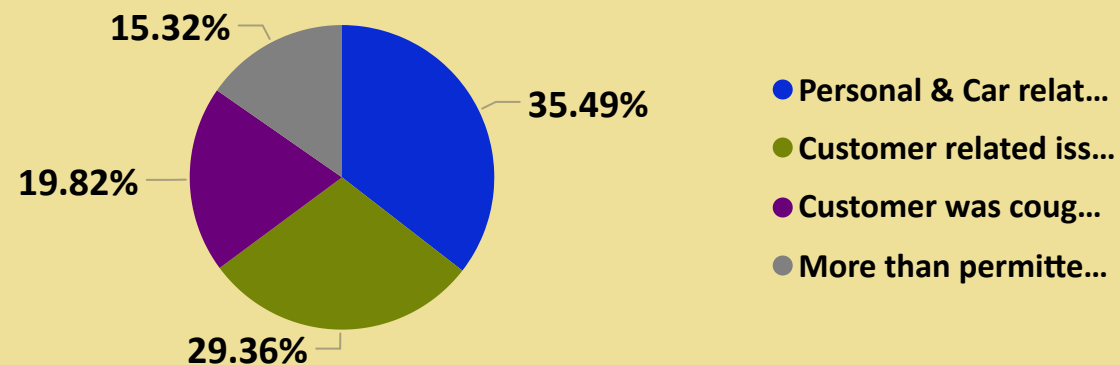
01-07-2024

31-07-2024

Successful Bookings

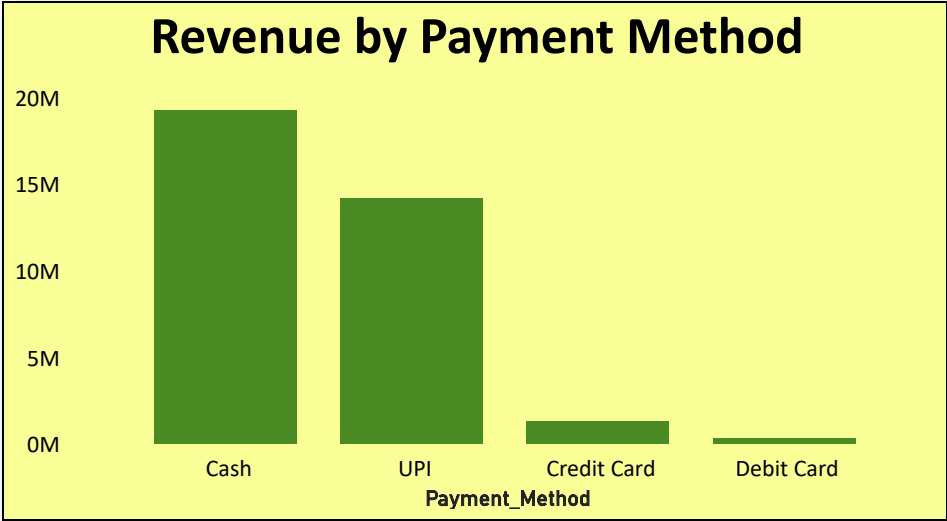
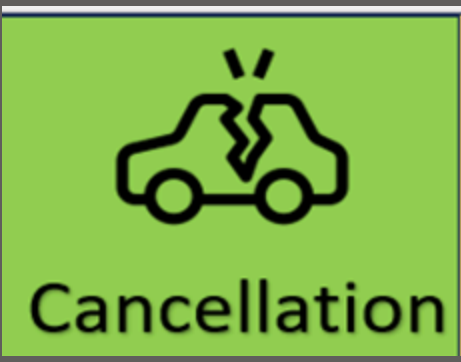
63967

Canceled Rides by Driver



Cancelled Bookings

28933



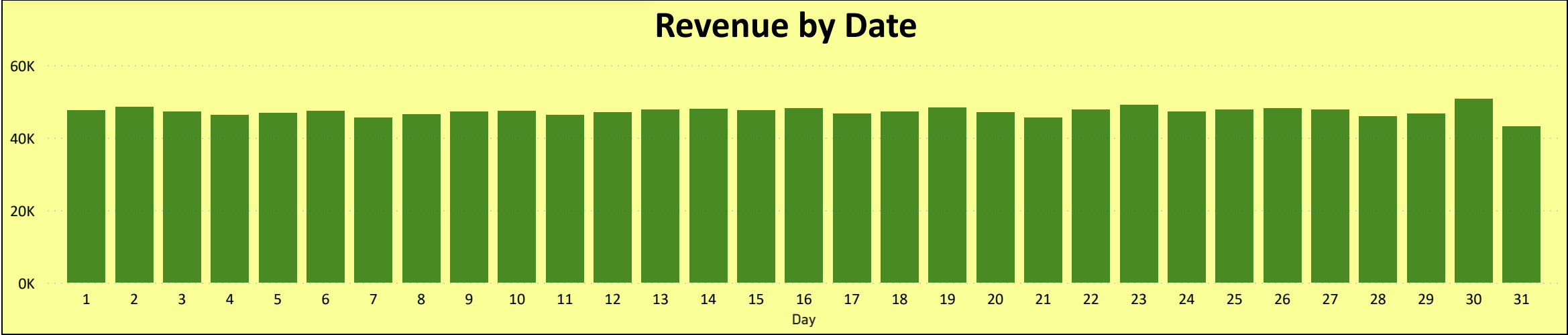
Top 5 Customers

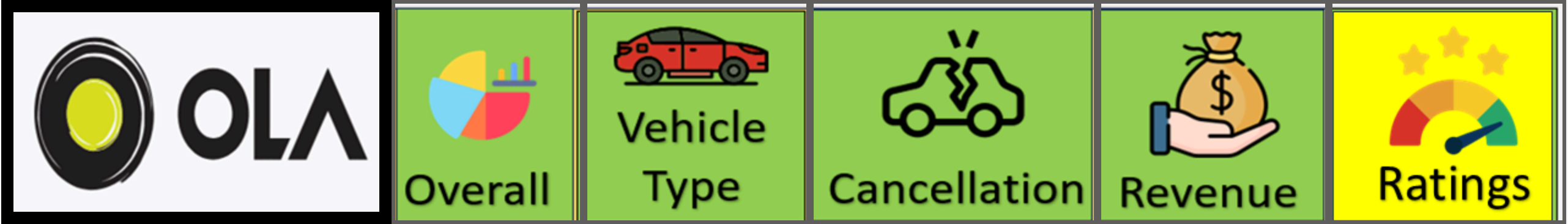
Customer_ID	Sum of Booking_Value
CID308763	6281
CID353074	6110
CID734557	6177
CID785112	8025
CID836942	6019
Total	32612

Date








01-07-2024

31-07-2024










Driver Ratings

Prime Sedan	Prime SUV	Prime Plus	Mini	Auto	Bike	E-Bike
						
3.99	4.01	4.00	3.99	4.00	3.98	4.01

Customer Ratings

Prime Sedan	Prime SUV	Prime Plus	Mini	Auto	Bike	E-Bike
						
4.00	4.00	4.01	4.00	4.00	3.99	3.99