




Uber Trip Analysis | [overview](#) [analysis](#)

104K 
Total Booking

\$1.6M 
total Booking...

\$15.0 
Avg Booking...

349k miles 
Total Trip Distance

3 miles 
Avg Trip Distance

16 min 
Avg Trip Time

overview

Time analysis

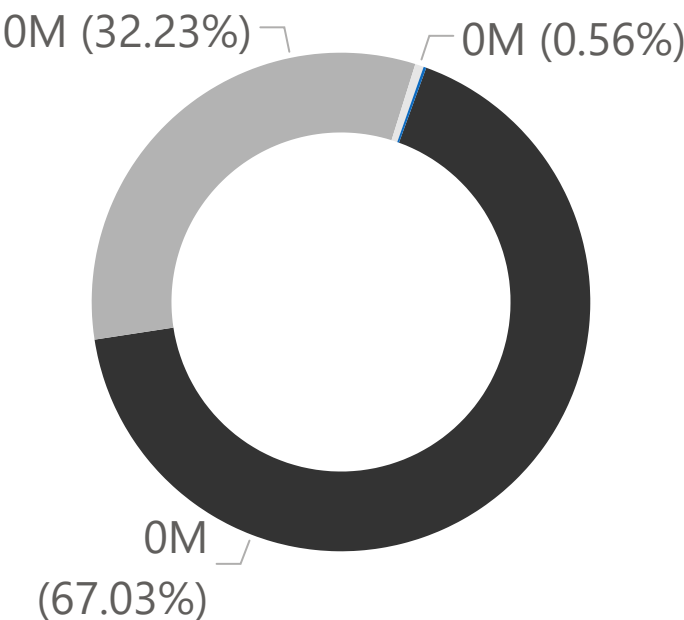
Details

Total Booking

total Booking Amount

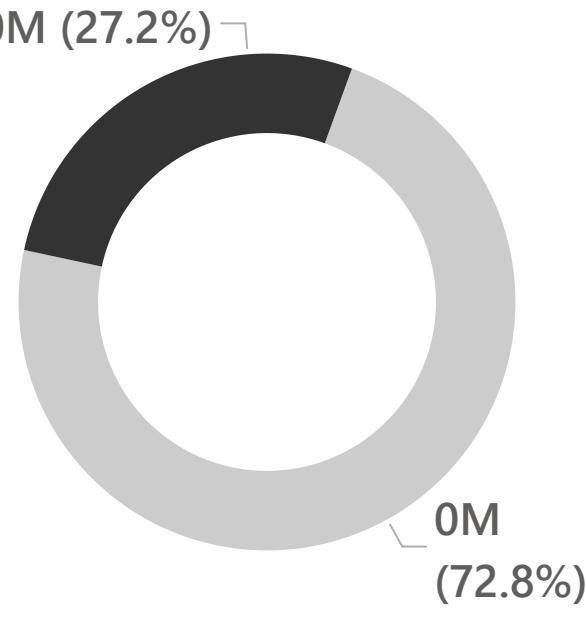
Total Trip Distance

Total Booking by Payment_type



- Uber Pay
- Cash
- Amazon Pay
- Google Pay

Total Booking by Trip Type(Day/ Night)



- Day Trip
- Night Trip

Date

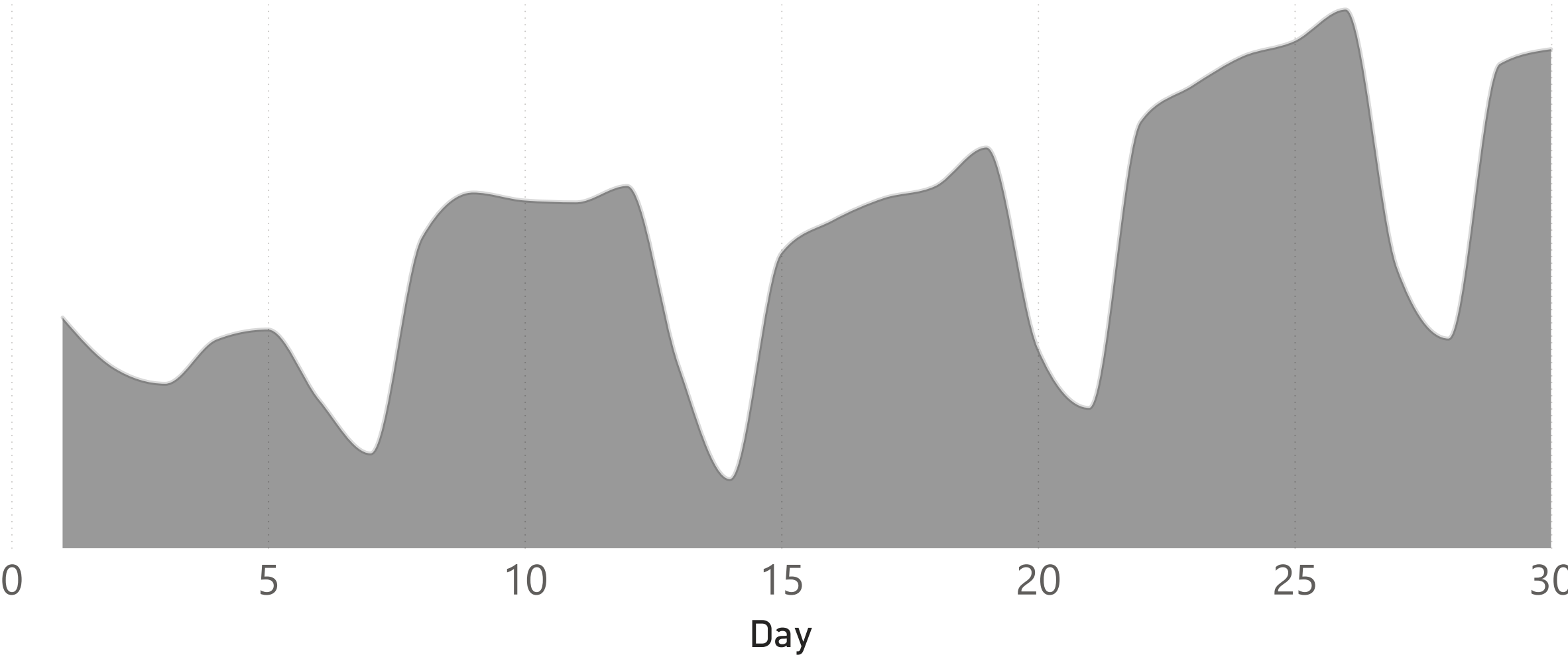
6/1/2024

6/30/2024

City

All

Total Booking by Day



Location Analysis

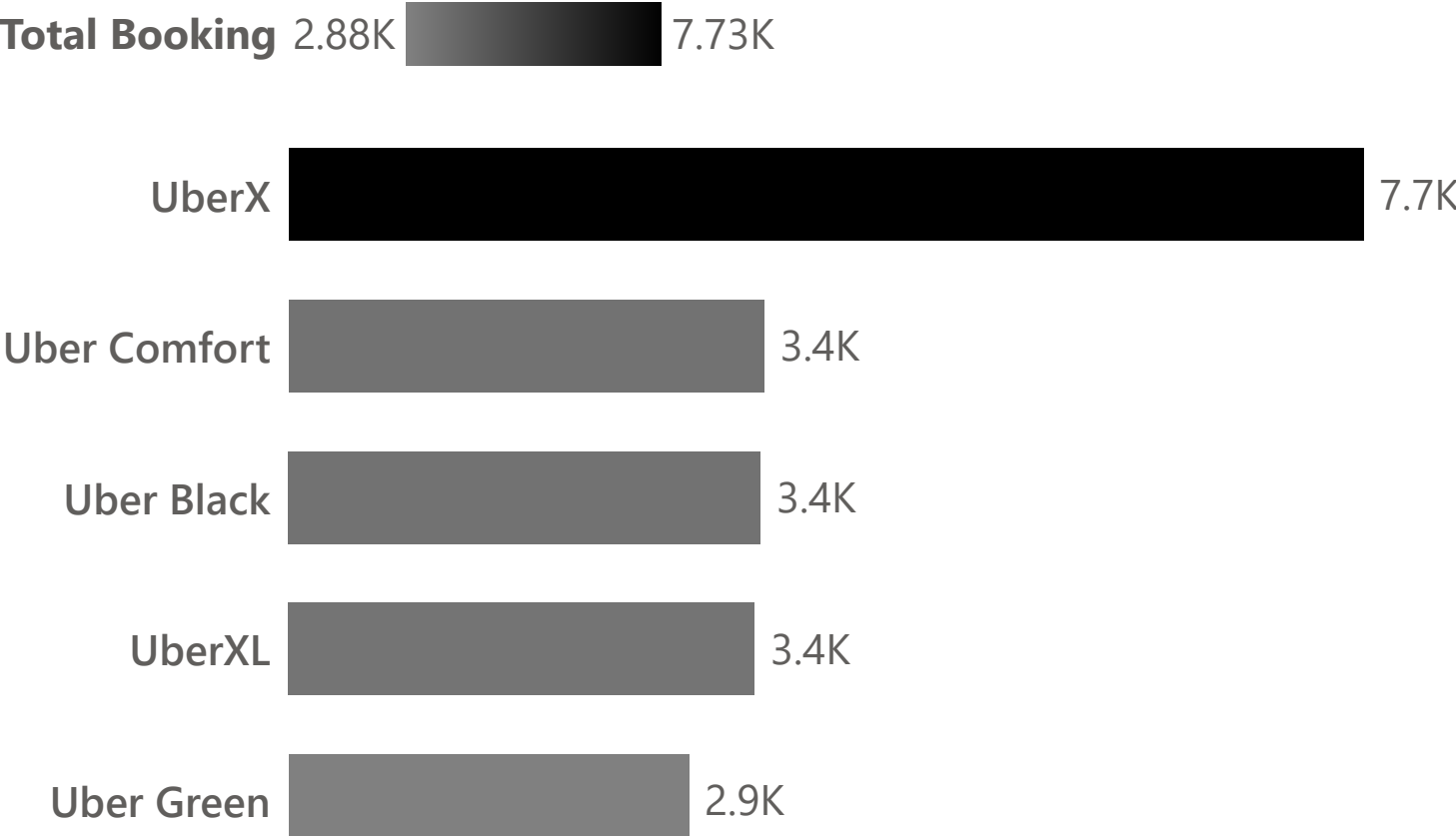
Most Frequent Dropoff Point
Upper East Side North

Most Frequent Pickup Point
Penn Station/Madison Sq West

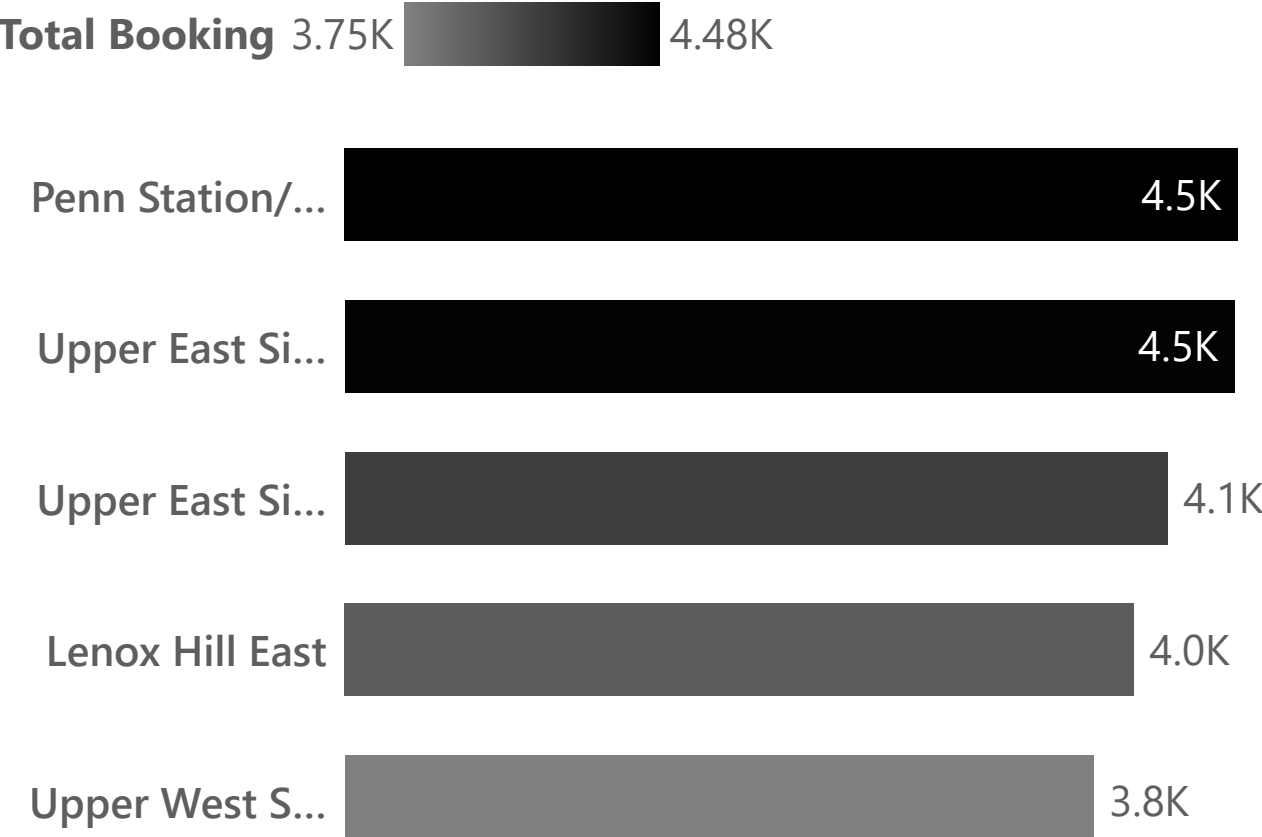
Farthest Trips

Pickup: Lower East Side → Drop-off: Crown Heights North (144.1 miles)

Count of PULocationID by Vehicle




Total Booking by Location



Vehicle Type Analysis

Vehicle	Total Booking	total Booking Amount	Avg Booking Amount	Total Trip Distance
UberX	38744	\$583,880	\$15	131,496
Uber Comfort	17078	\$253,995	\$15	56,790
Uber Black	16710	\$250,192	\$15	56,149
UberXL	16698	\$249,424	\$15	55,721
Uber Green	14498	\$216,181	\$15	48,778



Uber Trip Analysis | Time analysis

104K
Total Booking

\$1.6M
total Booking...

\$15.0
Avg Booking...

349k miles
Total Trip Distance

3 miles
Avg Trip Distance

16 min
Avg Trip Time

Time analysis

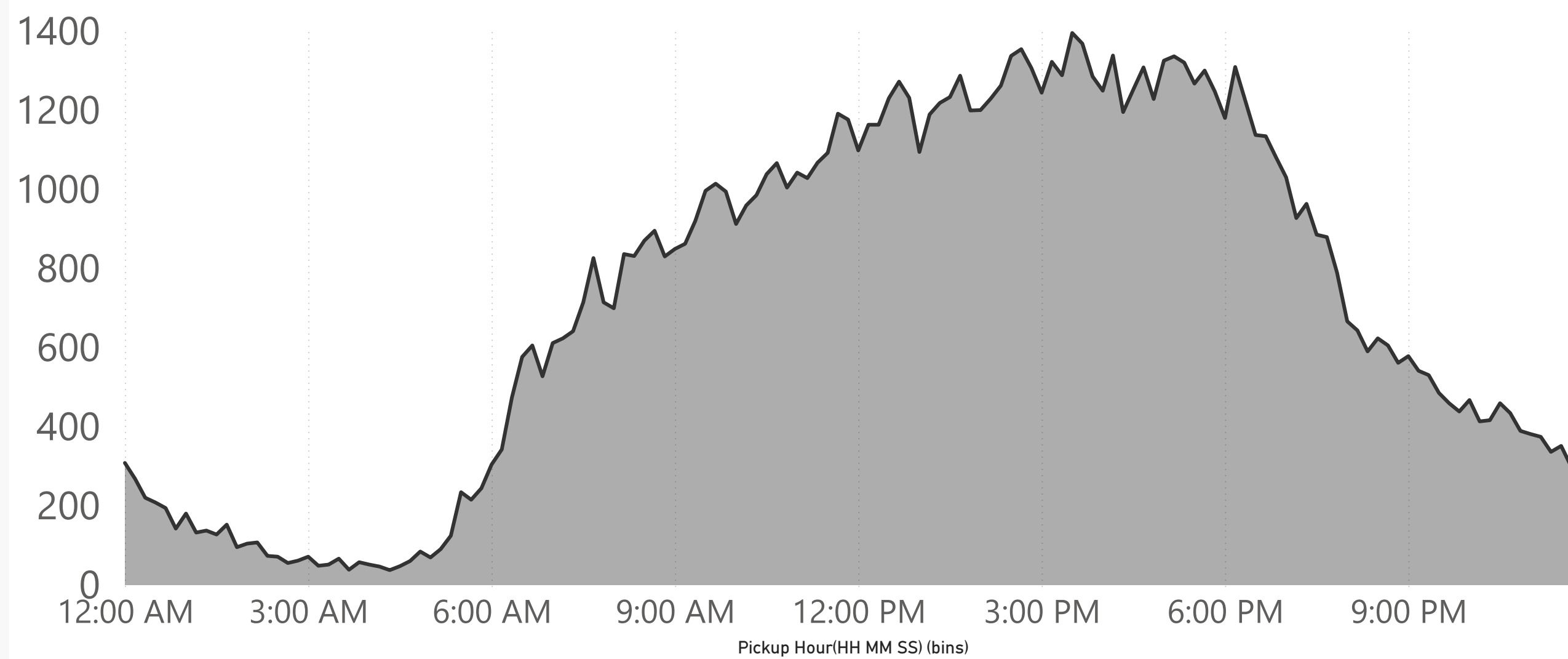
Details

Total Booking

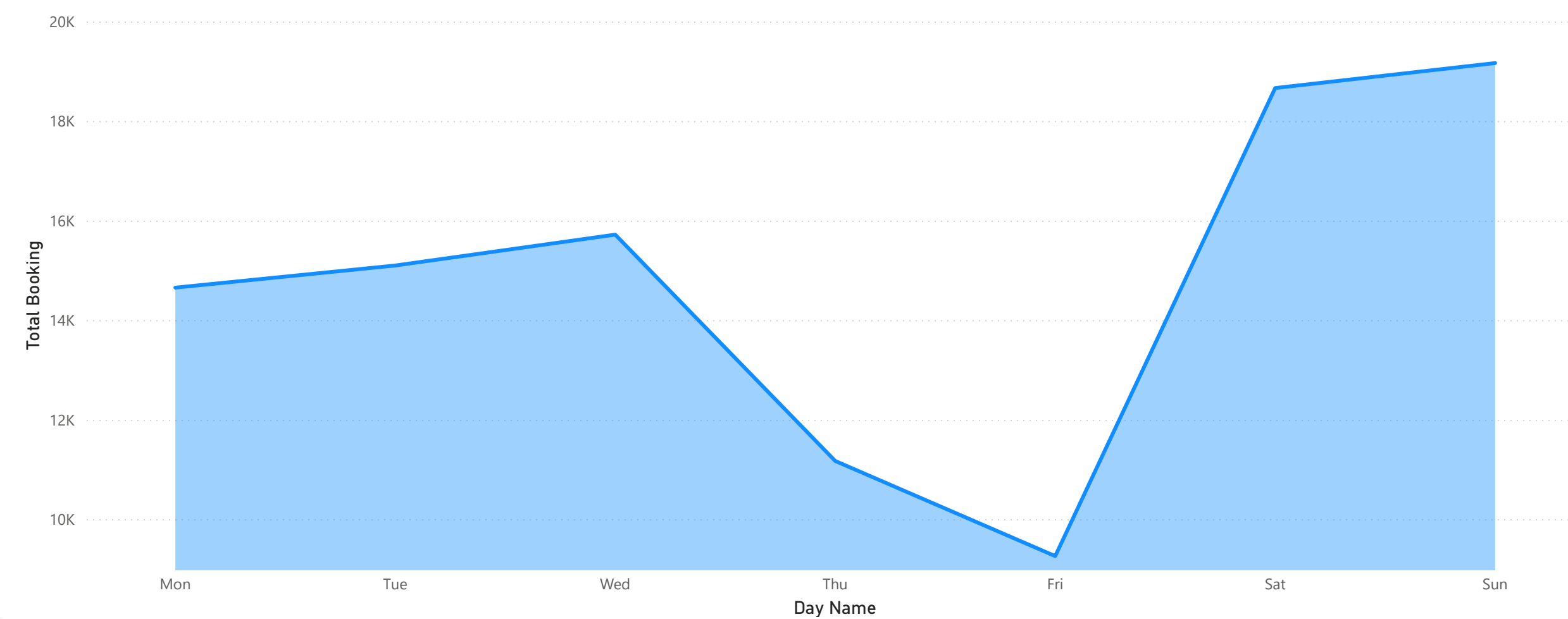
total Booking Amount

Total Trip Distance

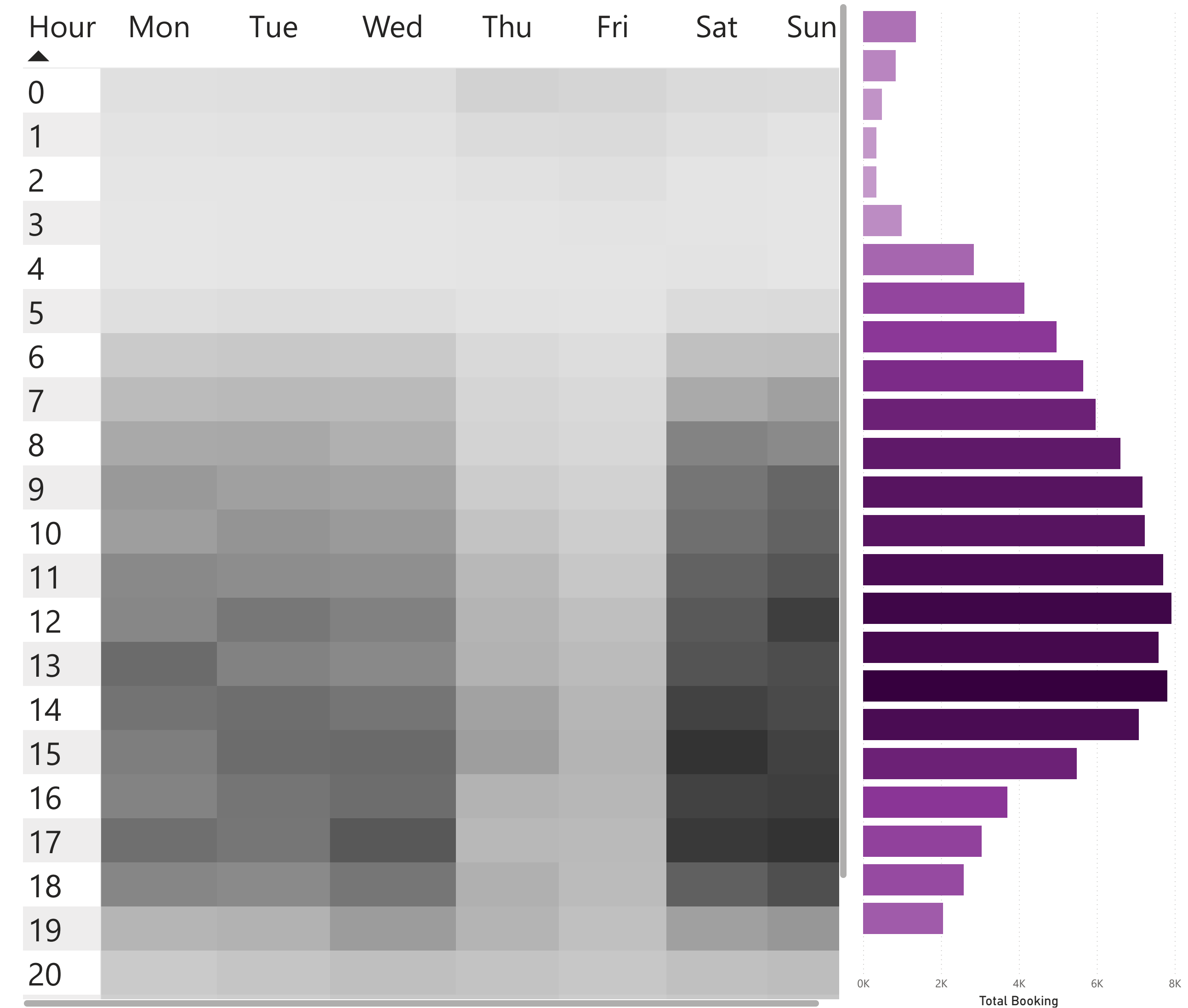
Total Bookings by Pickup Time




Total Bookings by Day Name



Total Bookings by Pickup Day & Hour





overview

Time analysis

Details



Uber Trip Analysis | Details



Trip ID	Pickup Date	Pickup Hour	Vehicle	Payment_type	No of Passenger	Trip Distance	Booking Value	Pickup Location	Total Booking
14618	5 June, 2024	4:38:02 PM	UberX	Uber Pay	2	16.78	\$52.3	Allerton/Pelham Gardens	1
15680	5 June, 2024	10:18:32 PM	UberX	Uber Pay	1	9.10	\$33.3	Allerton/Pelham Gardens	1
31941	11 June, 2024	8:07:17 AM	Uber Comfort	Cash	1	1.62	\$7.0	Allerton/Pelham Gardens	1
48403	15 June, 2024	9:28:36 PM	Uber Comfort	Cash	2	12.30	\$36.0	Allerton/Pelham Gardens	1
76612	22 June, 2024	7:29:36 PM	UberX	Uber Pay	2	14.35	\$43.3	Allerton/Pelham Gardens	1
88549	25 June, 2024	8:49:36 AM	Uber Comfort	Cash	1	8.30	\$25.5	Allerton/Pelham Gardens	1
96247	26 June, 2024	3:36:08 PM	UberXL	Cash	6	11.56	\$40.5	Allerton/Pelham Gardens	1
831	1 June, 2024	10:29:24 AM	UberX	Uber Pay	2	2.21	\$9.5	Alphabet City	1
2061	1 June, 2024	4:53:12 PM	UberXL	Uber Pay	2	2.35	\$17.1	Alphabet City	1
2380	1 June, 2024	5:59:58 PM	Uber Black	Amazon Pay	1	4.20	\$14.5	Alphabet City	1
2927	1 June, 2024	9:26:29 PM	UberX	Uber Pay	1	1.95	\$12.8	Alphabet City	1
3013	1 June, 2024	10:28:43 PM	Uber Comfort	Uber Pay	1	3.18	\$16.0	Alphabet City	1
3953	2 June, 2024	10:45:11 AM	Uber Comfort	Uber Pay	1	1.48	\$10.5	Alphabet City	1
5864	2 June, 2024	7:03:03 PM	Uber Black	Uber Pay	1	2.10	\$9.5	Alphabet City	1
8504	3 June, 2024	5:37:45 PM	Uber Comfort	Uber Pay	1	4.60	\$17.5	Alphabet City	1
9791	4 June, 2024	9:33:48 AM	UberX	Cash	1	1.10	\$7.0	Alphabet City	1
10147	4 June, 2024	11:30:58 AM	Uber Green	Uber Pay	1	3.25	\$15.2	Alphabet City	1
11098	4 June, 2024	3:26:36 PM	Uber Green	Cash	1	1.60	\$9.0	Alphabet City	1
Total					146478	348,933.81	\$1,553,672.8		103728