



blinkit

Outlet Location

All

Outlet Size

All

Item Type

All

1.2M

Sum of Sales



141

Average of Sales



3.9

Average of Rating



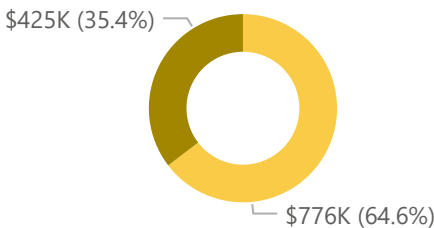
8,523

No of Items



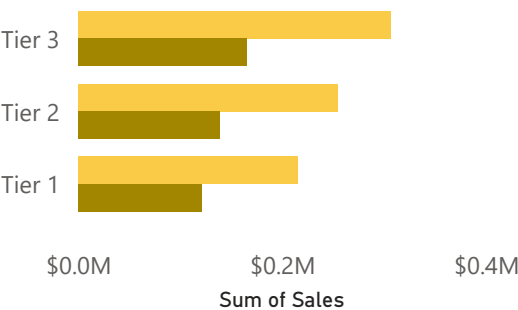
Fat Content

Low Regular



Fat by Outlet

Low Regular

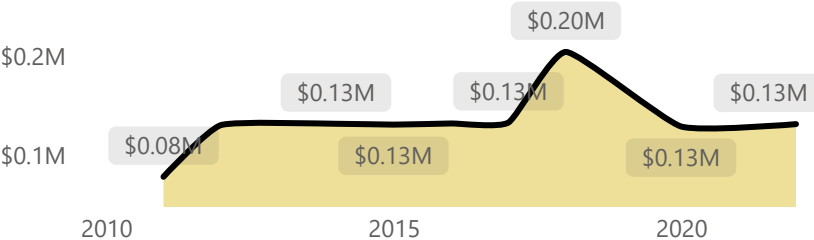


Item Type



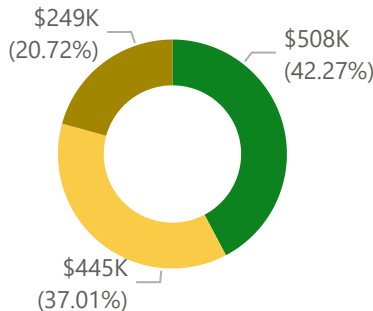
\$0.0M \$0.1M \$0.2M

Outlet Establishment

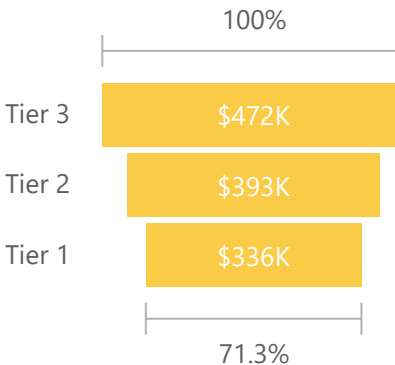


Outlet Size

Medium Small High



Outlet Location



Outlet Type	Sum of Sales	Average of Sales	Count of Item Identifier	Average of Rating	Sum of Item Visibility
Supermarket Type2	\$0.13M	\$142	8523	3.93	563.64
Supermarket Type1	\$0.79M	\$141	8523	3.92	563.64
Grocery Store	\$0.15M	\$140	8523	3.93	563.64
Supermarket Type3	\$0.13M	\$140	8523	3.91	563.64