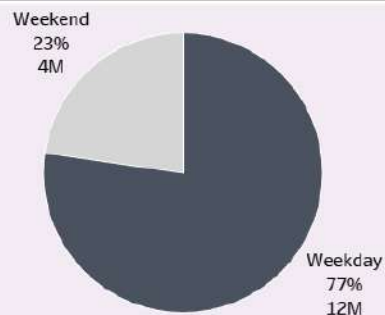



Olist Store Analysis

Total Sales
\$16.01MTotal Profit
\$2.42MTotal Customers
96KTotal Orders
99.4K


Weekday vs. Weekend Payment Statistics




Avg. No. of Days Taken for Oder Delivered at pet_shop



No. of Orders with Review score 5 and Payment a Credit Card



Avg. Price and Payment Values from Customers of Sao Paulo City



Year Wise Sales



Relationship Between Shipping Days and Review score



Year

- ☒
- (All)
-
- ☒
- 2016
-
- ☒
- 2017
-
- ☒
- 2018

Quarter

- ☒
- (All)
-
- ☒
- Q1
-
- ☒
- Q2
-
- ☒
- Q3
-
- ☒
- Q4

Weekday/Weekend

- ☒
- (All)
-
- ☒
- Weekday
-
- ☒
- Weekend

Review Score

5

Product Category Name English

(Multiple values)

Customer City

sao paulo



Type here to search



28°C Mostly sunny



ENG

19:00
14-10-2024