

Credit Card Transaction Report

Revenue

57M

Amount

46M

Total interest

8M

Count

667K

Card_Category	Sum of Revenue	Sum of Total_Trans_Amt	Sum of Interest_Earned
---------------	----------------	------------------------	------------------------

Blue	47188612	37840749	6614173
------	----------	----------	---------

Gold	2533682	2091362	384755
------	---------	---------	--------

Platinum	1135608	953314	161629
----------	---------	--------	--------

Silver	5659109	4647596	821923
--------	---------	---------	--------

Total	56517011	45533021	7982480
-------	----------	----------	---------

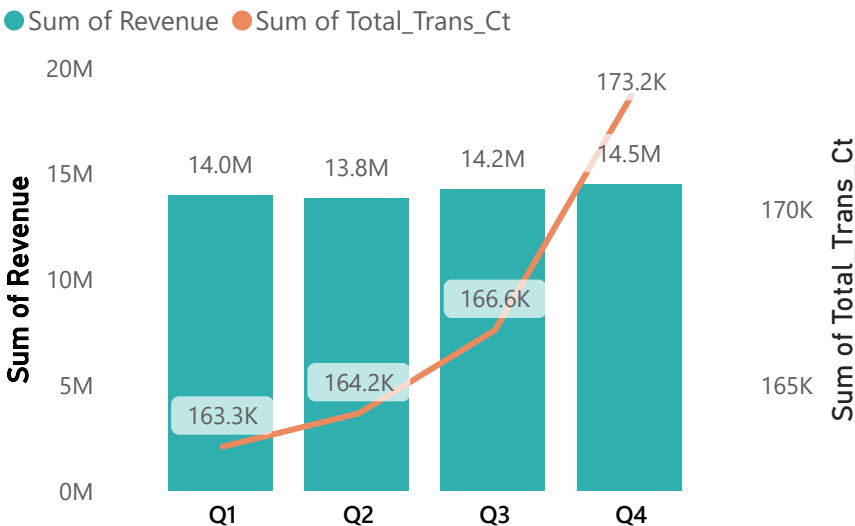
Q4

Q3

Q2

Q1

QTR Revenue and Total Trans Count



Week_Start_Date

All

F

M

Gold

Silver

Blue

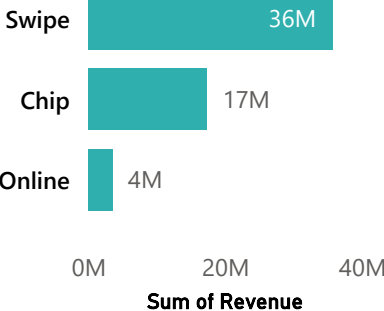
Platinum

Med

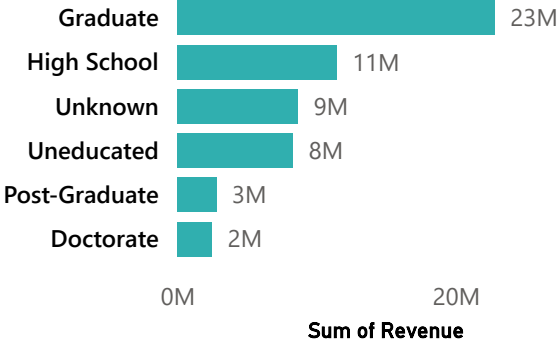
Low'

High

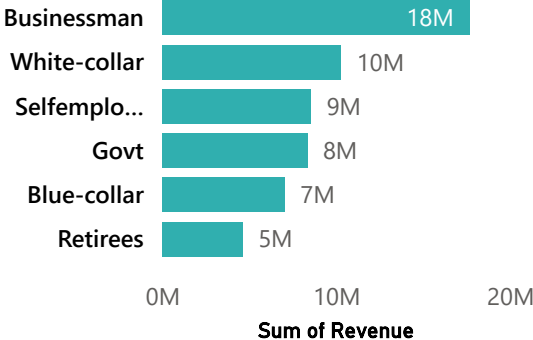
Revenue by Use_Chip



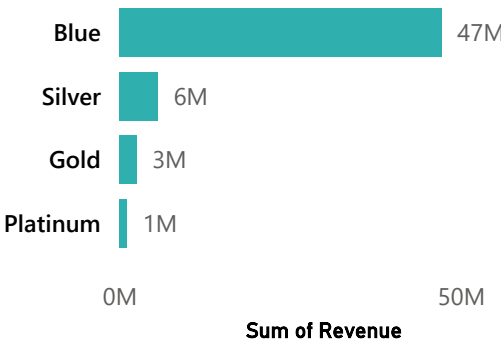
Revenue by Education level



Revenue by Customer Job



Revenue by Card_Category



Revenue by Expenditure Type

