



# Bank Customer Segmentation Analytics Dashboard

Total Customers

881893

Customer's Average Age

49.60

Total Transactions

1045170

Total Locations

9303

Average Age Gauge



Age Groups

All

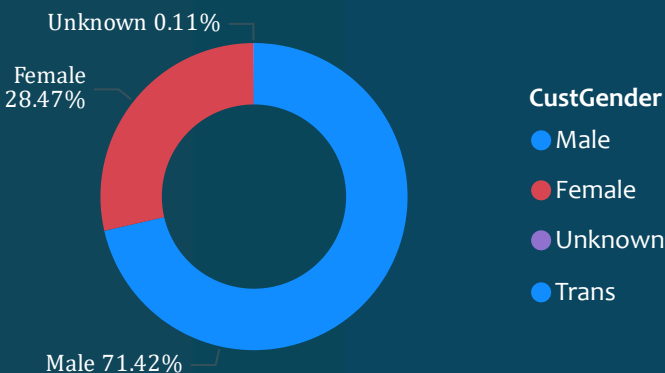
Gender

All

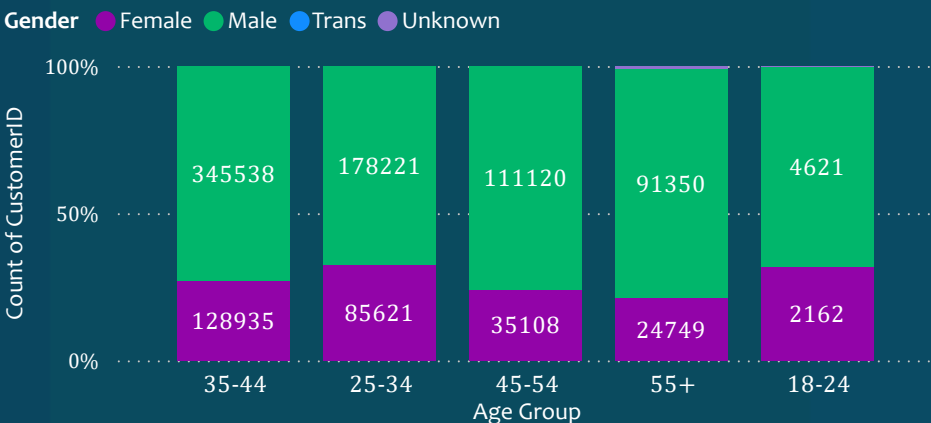
Location

All

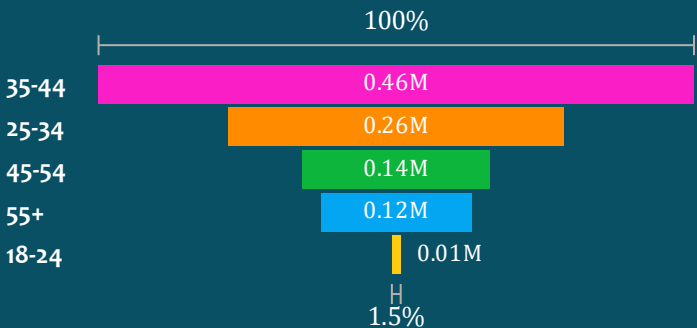
Customer Count Based on Gender



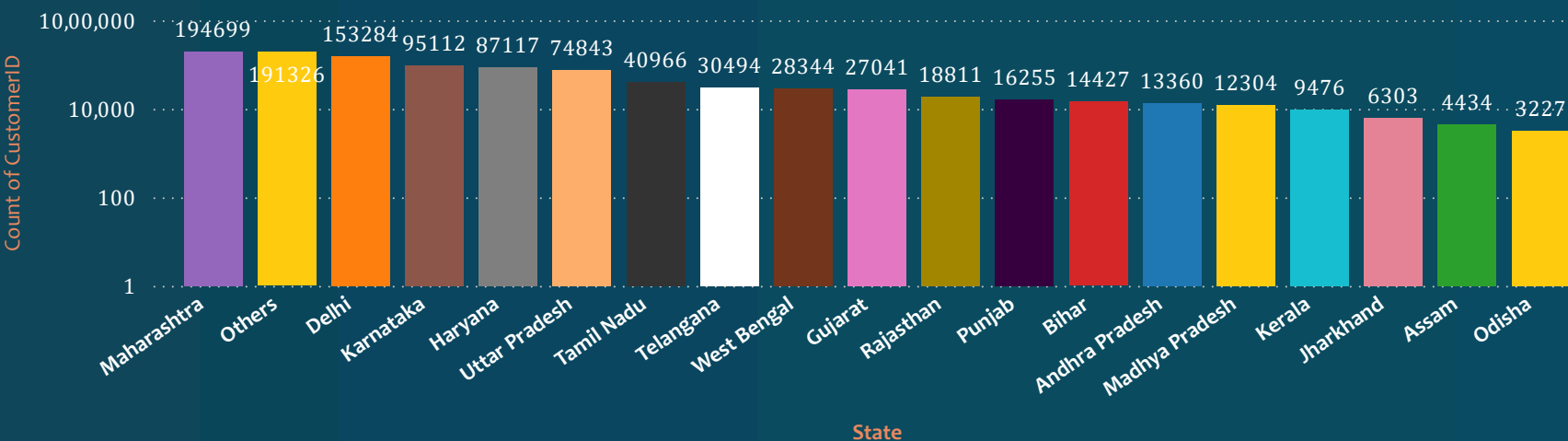
Count of CustomerID by Age Group and CustGender



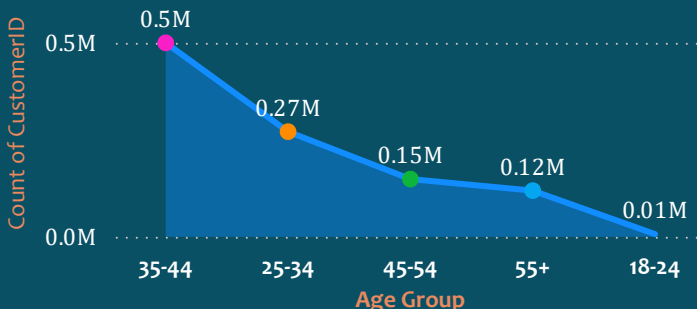
Customers in Different Age Groups



Customer Count by State



Customer Count by Age Group





Total Transaction Volume

1.64bn

Average Transaction Amount

1.57K

Highest Single Transaction Value

1.56M

Average of customer Account Balance

Average of CustAccountBalance

1,14,642.61

TransactionDate

All



TransactionAmount

0.00

15,60,034.99

TransactionHour

☐ 1 AM

☐ 1 PM

☐ 10 AM

☐ 10 PM

Days and at what Times do most Transactions occur

Day 00:00:00 00:00:01 00:00:02 00:00:03 00:00:04 00:00:05

9		5	1	1	1
8	1	1	3	2	1
13		2	2		1
14		1			1
15			1		
Total	3	10	9	4	6

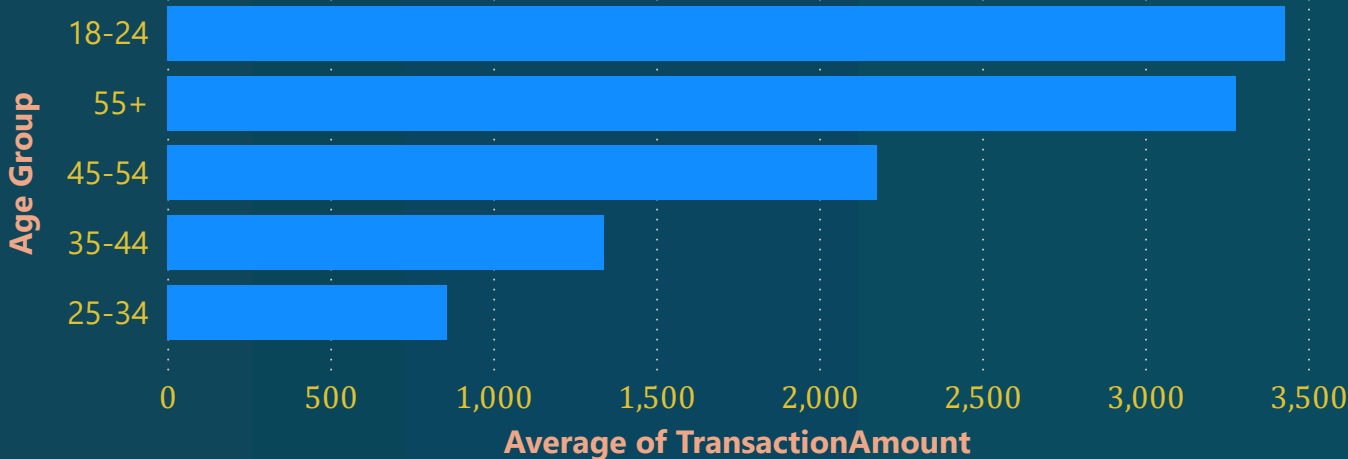
Daily Transaction activity including Amount and Time

CustomerID TransactionTime Sum of TransactionAmount

C7319271	13:27:11	
C6677159	20:49:02	
C4141768	20:27:59	
C8217728	23:37:15	
C1830891	19:00:43	

Total

Average of TransactionAmount by Age Group



Transaction Volume Changed OverTime

