

Summary

Overview

Details

BANK LOAN REPORT | SUMMARY

Total Loan Applications

38.6K

MTD

4.3K

MOM

6.9%

Total Funded Amount

\$435.8M

MTD

\$54.0M

MOM

13.0%

Total Received Amount

\$473.1M

MTD

\$58.1M

MOM

15.8%

Avg Interest Rate

12.0%

MTD

12.4%

MOM

3.5%

Avg DTI

13.3%

MTD

13.7%

MOM

2.7%

Ctrl + Click to Navigate

State

All



Grade

All

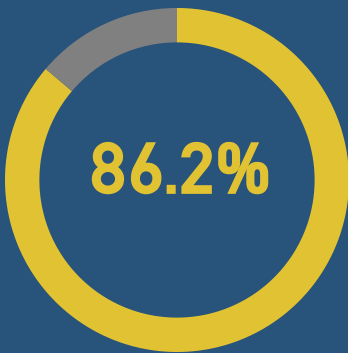


Purpose

All



GOOD LOAN ISSUED



Good Loan Applications

33.2K

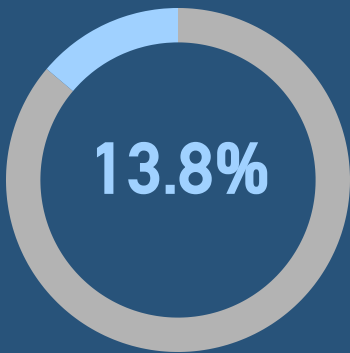
Good Loan Funded Amount

\$370.2M

Good Loan Received Amount

\$435.8M

BAD LOAN ISSUED



Bad Loan Applications

5.3K

Bad Loan Funded Amount

\$65.5M

Bad Loan Received Amount

\$37.3M

LOAN STATUS

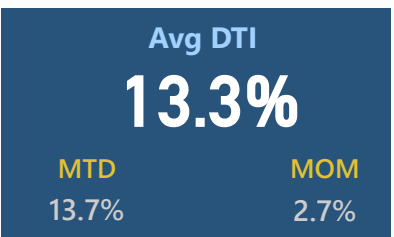
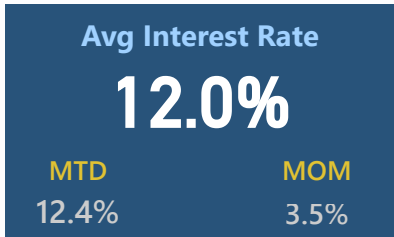
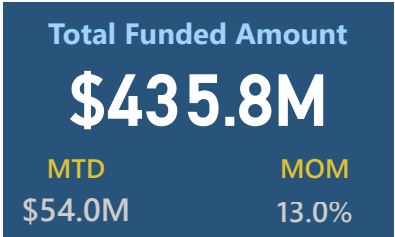
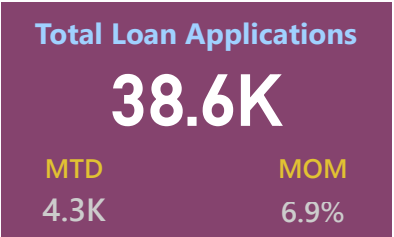
Loan Status	Total Loan Application	Total Funded Amount	Total Amount Received	MTD Funded Amount	MTD Total Amount Received	Avg Intrest Rate	Avg DTI
Fully Paid	32145	\$35,13,58,350	\$41,15,86,256	\$4,13,02,025	\$4,78,15,851	11.64%	13.17%
Charged Off	5333	\$6,55,32,225	\$3,72,84,763	\$87,32,775	\$53,24,211	13.88%	14.00%
Current	1098	\$1,88,66,500	\$2,41,99,914	\$39,46,625	\$49,34,318	15.10%	14.72%
Grand Total	38576	\$43,57,57,075	\$47,30,70,933	\$5,39,81,425	\$5,80,74,380	12.05%	13.33%

Summary

Overview

Details

BANK LOAN REPORT | OVERVIEW



Select Measure

Total Loan Applicati... ▾

State



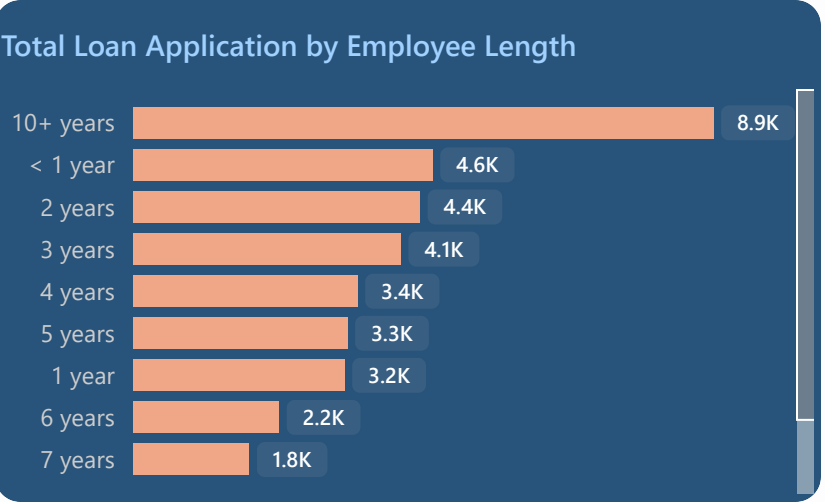
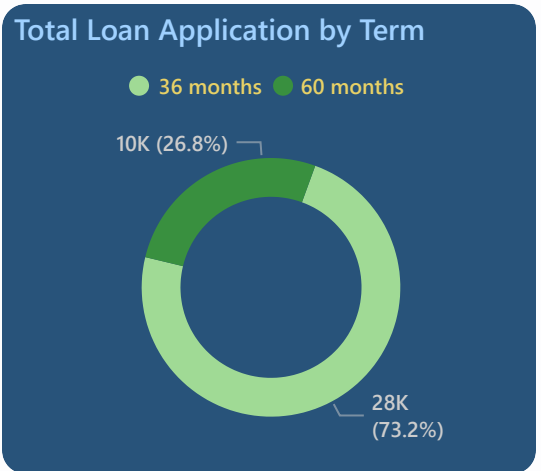
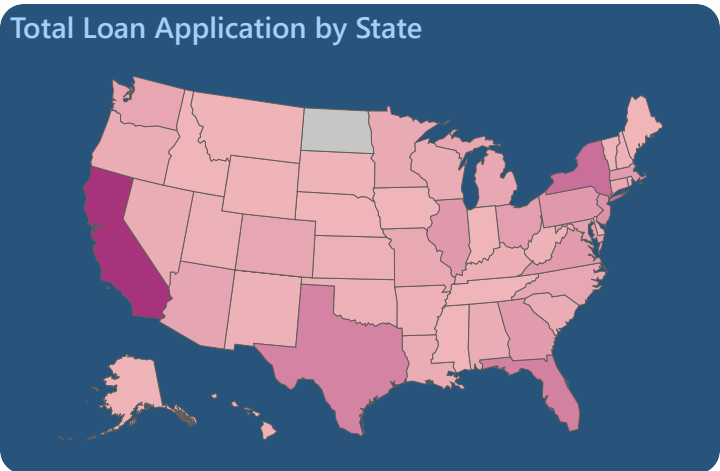
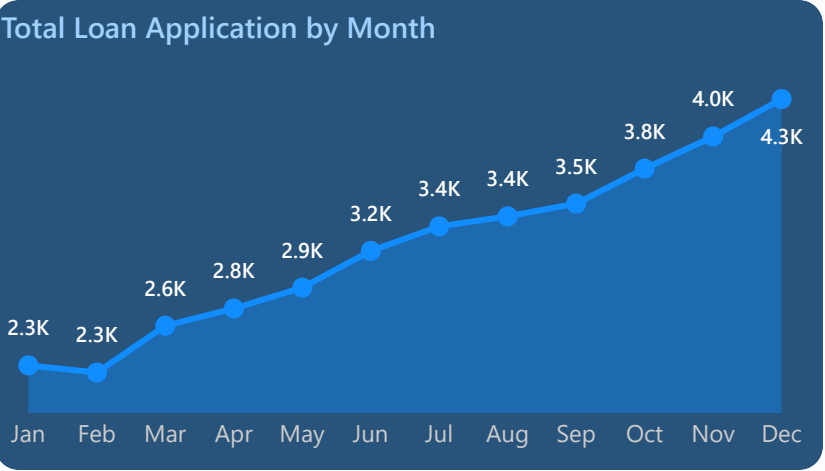
All ▾

Grade

All ▾

Good Vs Bad Loan

All ▾



Summary

Overview

Details

State

All

Grade

All

Purpose

All

BANK LOAN REPORT |

Total Loan Applications

38.6K

MTD 4.3K

MOM 6.9%

Total Funded Amount

\$435.8M

MTD \$54.0M

MOM 13.0%

Total Received Amount

\$473.1M

MTD \$58.1M

MOM 15.8%

Avg Interest Rate

12.0%

MTD 12.4%

MOM 3.5%

Avg DTI

13.3%

MTD 13.7%

MOM 2.7%

id	Purpose	Home Ownership	Grade	Sub Grade	Issue Date	Funded Amount	Int Rate	Installment	Amount Received
802401	Debt consolidation	RENT	F	F1	11 July 2021	\$35,000	0.20	1,305.19	\$23,396
737345	Debt consolidation	OWN	G	G1	11 April 2021	\$35,000	0.20	1,302.69	\$6,457
741236	Debt consolidation	MORTGAGE	E	E5	11 May 2021	\$35,000	0.20	1,295.21	\$39,727
810107	Debt consolidation	RENT	E	E4	11 July 2021	\$35,000	0.19	1,288.10	\$27,049
872736	Debt consolidation	MORTGAGE	E	E4	11 September 2021	\$35,000	0.19	1,288.10	\$45,955
1038229	Debt consolidation	RENT	E	E2	11 December 2021	\$35,000	0.19	1,283.50	\$46,206
879702	Debt consolidation	RENT	E	E1	11 September 2021	\$35,000	0.19	1,276.60	\$45,958
936915	Debt consolidation	RENT	E	E1	11 October 2021	\$35,000	0.19	1,276.60	\$37,414
1025160	Debt consolidation	MORTGAGE	E	E1	11 November 2021	\$35,000	0.19	1,276.60	\$45,279
755241	credit card	RENT	E	E2	11 May 2021	\$35,000	0.18	1,272.20	\$44,791
971188	Debt consolidation	MORTGAGE	D	D5	11 October 2021	\$35,000	0.18	1,269.73	\$45,710
988119	Debt consolidation	MORTGAGE	D	D5	11 November 2021	\$35,000	0.18	1,269.73	\$36,545
991612	credit card	RENT	D	D5	11 October 2021	\$35,000	0.18	1,269.73	\$36,864
995368	Debt consolidation	RENT	D	D5	11 October 2021	\$35,000	0.18	1,269.73	\$42,529
796251	Debt consolidation	OWN	E	E1	11 July 2021	\$35,000	0.18	1,265.16	\$45,546
700298	small business	MORTGAGE	E	E5	11 March 2021	\$35,000	0.18	1,263.23	\$45,476
880667	Debt consolidation	MORTGAGE	D	D4	11 September 2021	\$35,000	0.18	1,257.98	\$44,914
965848	house	MORTGAGE	D	D4	11 October 2021	\$35,000	0.18	1,257.98	\$43,300
758869	Debt consolidation	MORTGAGE	D	D5	11 May 2021	\$35,000	0.17	1,256.40	\$44,450
840806	credit card	MORTGAGE	D	D5	11 August 2021	\$35,000	0.17	1,256.40	\$42,382
867194	credit card	MORTGAGE	D	D5	11 September 2021	\$35,000	0.17	1,256.40	\$42,081
998591	other	MORTGAGE	D	D3	11 October 2021	\$35,000	0.17	1,252.56	\$45,092