

File Home Insert Page Layout Formulas Data Review View Help

Clipboard Font Alignment Number Conditional Formatting Cells Editing Add-ins

A1 CustomerID

	A	B	C	D	E
1	CustomerID	CustomerName	Segment	Country	City
2	BM-11575	Brendan Murry	Corporate	United States	Gaithersburg
3	BM-11575	Brendan Murry	Corporate	United States	Gaithersburg
4	BM-11575	Brendan Murry	Corporate	United States	Gaithersburg
5	LR-16915	Lena Radford	Consumer	United States	Los Angeles
6	CA-12310	Christine Abelman	Corporate	United States	San Antonio
7	CA-12310	Christine Abelman	Corporate	United States	San Antonio
8	CA-12310	Christine Abelman	Corporate	United States	San Antonio
9	BO-11350	Bill Overfelt	Corporate	United States	Broken Arrow
10	BO-11350	Bill Overfelt	Corporate	United States	Broken Arrow
11	EB-13975	Erica Bern	Corporate	United States	Charlotte
12	BP-11185	Ben Peterman	Corporate	United States	Philadelphia
13	BP-11185	Ben Peterman	Corporate	United States	Philadelphia
14	AJ-10795	Anthony Johnson	Corporate	United States	Jacksonville
15	AJ-10795	Anthony Johnson	Corporate	United States	Jacksonville
16	AJ-10795	Anthony Johnson	Corporate	United States	Jacksonville
17	DW-13480	Dianna Wilson	Home Office	United States	Oakland
18	NM-18520	Neoma Murray	Consumer	United States	Amarillo
19	NM-18520	Neoma Murray	Consumer	United States	Amarillo
20	JO-15145	Jack O'Briant	Corporate	United States	Franklin
21	JO-15145	Jack O'Briant	Corporate	United States	Franklin
22	VS-21820	Vivek Sundaresam	Consumer	United States	Raleigh

CustomerData

File Home Insert Page Layout Formulas Data Review View Help

Clipboard Font Alignment Number Conditional Formatting Format as Table Cell Styles Cells Editing Add-ons

A1 Order ID

	A	B	C	D	E	F
1	Order ID	Product ID	Customer ID	Order Date	Ship Mode	DeliveryTime
2	CA-2019-160304	FUR-BO-10004709	BM-11575	01-01-2019	Standard Class	30 mins
3	CA-2019-160304	FUR-BO-10004709	BM-11575	02-01-2019	Standard Class	45 mins
4	CA-2019-160304	TEC-PH-10000455	BM-11575	02-01-2019	Standard Class	25 mins
5	CA-2019-125206	OFF-ST-10003692	LR-16915	03-01-2019	First Class	40 mins
6	US-2019-116365	TEC-AC-10002217	CA-12310	03-01-2019	Standard Class	35 mins
7	US-2019-116365	TEC-AC-10002942	CA-12310	03-01-2019	Standard Class	30 mins
8	US-2019-116365	TEC-PH-10002890	CA-12310	03-01-2019	Standard Class	50 mins
9	CA-2019-105207	FUR-TA-10000617	BO-11350	03-01-2019	Standard Class	20 mins
10	CA-2019-105207	OFF-BI-10004364	BO-11350	03-01-2019	Standard Class	45 mins
11	US-2019-164630	TEC-CO-10000971	EB-13975	04-01-2019	Standard Class	60 mins
12	CA-2019-158211	OFF-AR-10004078	BP-11185	04-01-2019	Standard Class	35 mins
13	CA-2019-158211	OFF-BI-10002026	BP-11185	04-01-2019	Standard Class	25 mins
14	CA-2019-134474	TEC-AC-10001714	AJ-10795	05-01-2019	Second Class	20 mins
15	CA-2019-134474	OFF-AR-10003958	AJ-10795	05-01-2019	Second Class	30 mins
16	CA-2019-134474	TEC-PH-10002923	AJ-10795	05-01-2019	Second Class	25 mins
17	CA-2019-101938	OFF-AR-10003696	DW-13480	07-01-2019	Standard Class	30 mins
18	CA-2019-158806	FUR-FU-10004270	NM-18520	07-01-2019	Standard Class	40 mins
19	CA-2019-158806	OFF-PA-10004621	NM-18520	07-01-2019	Standard Class	20 mins
20	US-2019-100461	FUR-BO-10002545	JO-15145	08-01-2019	Standard Class	30 mins
21	US-2019-100461	OFF-BI-10001460	JO-15145	08-01-2019	Standard Class	50 mins
22	US-2019-137295	OFF-BI-10004236	VS-21820	08-01-2019	Standard Class	20 mins

OrderData

adf.azure.com/en/authoring/pipeline/pipeline1?factory=%2Fsubscriptions%2F4976bcff-7a1e-4f3e-b1cb-57789dd43f38%2FresourceGroups%2FcloudPr...

Microsoft Azure | Data Factory > finalnewprojectadf | Search factory and documentation | devansh.21b1541079@abes.ac.in

>> Data Factory > Validate all > Publish all 9

dataflow1

Validate > Data flow debug > Debug Settings

order
Import data from orderData

+

join1
Inner join on 'order' and 'product'

+

customer

+

join2
Inner join on 'join1' and 'customer'

+

filter1
Columns: 23 total

+

Filter settings > Optimize > Inspect > Data preview

Description

Filtering rows using expressions on columns 'row_number'

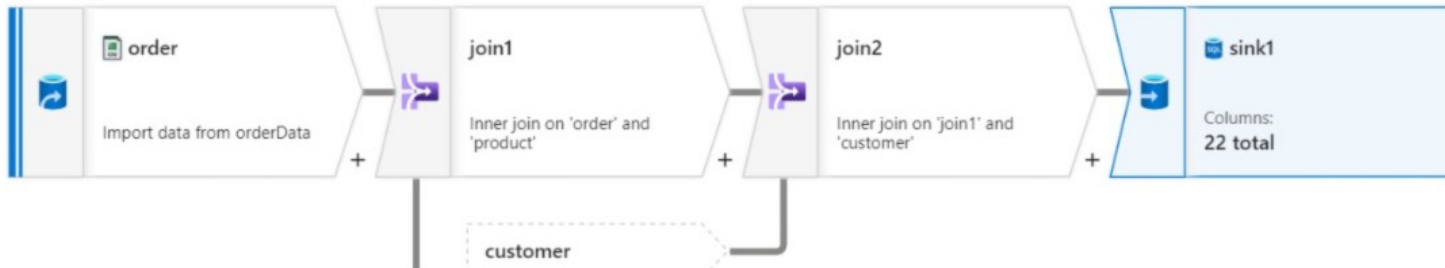
Reset

Incoming stream *

join2

Filter on *

row_number <= '25'



Sink Settings Errors Mapping Optimize Inspect Data preview ●

Incoming stream * join2 ▾

Sink type *

Dataset

Inline

Cache

Dataset * AzureSqlTable1 ▾ 🔍 Testing connection... ✎ Open + New

Options ☒ Allow schema drift ⓘ ☐ Validate schema ⓘ

Microsoft Azure | Synapse Analytics | finalprojectcloud

Search

devansh.21b1541079@abes.ac.in

»

Synapse live

Validate all

Publish all

source

SQL script 1

Other users in your workspace may have access to modify this item. Do not use this item unless you trust all users who may have access to the workspace.

Run

Undo

Publish

Query plan

Connect to

Built-in

Use database

master

Results

Messages

View

Table

Chart

Export results

Search

C1	C2	C3	C4	C5	C6	C7
1	CA-2019-160304	FUR-BO-10004...	BM-11575	01-01-2019	Standard Class	30 mins
1	CA-2019-160304	FUR-BO-10004...	BM-11575	01-01-2019	Standard Class	30 mins
1	CA-2019-160304	FUR-BO-10004...	BM-11575	01-01-2019	Standard Class	30 mins
1	CA-2019-160304	FUR-BO-10004...	BM-11575	01-01-2019	Standard Class	30 mins
1	CA-2019-160304	FUR-BO-10004...	BM-11575	01-01-2019	Standard Class	30 mins
1	CA-2019-160304	FUR-BO-10004...	BM-11575	01-01-2019	Standard Class	30 mins
1	CA-2019-160304	FUR-BO-10004...	BM-11575	01-01-2019	Standard Class	30 mins

00:00:06 Query executed successfully.

Properties

General

Related (0)

Name *

SQL script 1

Description

Type

.sql script

Size

273 bytes

Results settings per query

First 5000 rows (default)

All rows

Microsoft Azure

Synapse Analytics

finalprojectcloud

Search

devansh.21b1541079@abes.ac.in

ABES

We use optional cookies to provide a better experience. [Learn more](#)

Accept

Reject

More options

Synapse live

Validate all

Publish all 1

Data

Workspace

Linked

Filter resources by name

SQL database 2

projectDB (SQL)

External tables

dbo.sink

Columns

C1 (nvarchar(4000), null)

C2 (nvarchar(4000), null)

C3 (nvarchar(4000), null)

C4 (nvarchar(4000), null)

C5 (nvarchar(4000), null)

C6 (nvarchar(4000), null)

C7 (nvarchar(4000), null)

C8 (nvarchar(4000), null)

source

SQL script 2

Run

Undo

Publish

Query plan

Connect to

Built-in

Results

Messages

View

Table

Chart

Export results

Search

C1	C2	C3	C4	C5
row_number	Order ID	Product ID	Customer ID	Order Date
1	CA-2019-160304	FUR-BO-10004...	BM-11575	01-01-2019
1	CA-2019-160304	FUR-BO-10004...	BM-11575	01-01-2019
1	CA-2019-160304	FUR-BO-10004...	BM-11575	01-01-2019
1	CA-2019-160304	FUR-BO-10004...	BM-11575	01-01-2019
1	CA-2019-160304	FUR-BO-10004...	BM-11575	01-01-2019

00:00:01 Query executed successfully.

Other users in your workspace may have access to modify this item. Do not use this item unless you trust all users who may have access to the workspace.

General

Related (0)

Name *

SQL script 2

Description

Type

.sql script

Size

179 bytes

Results settings per query

First 5000 rows (default)

All rows

<

Query Settings

 source

<div><div></div><div></div><div></div></div>	<div><div></div><div></div><div></div></div> 123 row_number	<div><div></div><div></div><div></div></div> ABC Order ID	<div><div></div><div></div><div></div></div> ABC Product ID	<div><div></div><div></div><div></div></div> ABC Customer ID	<div><div></div><div></div><div></div></div> Order Date
1	1	CA-2019-160304	FUR-BO-10004709	BM-11575	01-01-2020
2	1	CA-2019-160304	FUR-BO-10004709	BM-11575	01-01-2020
3	1	CA-2019-160304	FUR-BO-10004709	BM-11575	01-01-2020
4	1	CA-2019-160304	FUR-BO-10004709	BM-11575	01-01-2020
5	1	CA-2019-160304	FUR-BO-10004709	BM-11575	01-01-2020
6	1	CA-2019-160304	FUR-BO-10004709	BM-11575	01-01-2020
7	1	CA-2019-160304	FUR-BO-10004709	BM-11575	01-01-2020
8	1	CA-2019-160304	FUR-BO-10004709	BM-11575	01-01-2020
9	1	CA-2019-160304	FUR-BO-10004709	BM-11575	01-01-2020
10	1	CA-2019-160304	FUR-BO-10004709	BM-11575	01-01-2020
11	1	CA-2019-160304	FUR-BO-10004709	BM-11575	01-01-2020
12	1	CA-2019-160304	FUR-BO-10004709	BM-11575	01-01-2020
13	1	CA-2019-160304	FUR-BO-10004709	BM-11575	01-01-2020
14	1	CA-2019-160304	FUR-BO-10004709	BM-11575	01-01-2020
15	1	CA-2019-160304	FUR-BO-10004709	BM-11575	01-01-2020
16	1	CA-2019-160304	FUR-BO-10004709	BM-11575	01-01-2020
17	1	CA-2019-160304	FUR-BO-10004709	BM-11575	01-01-2020
18	1	CA-2019-160304	FUR-BO-10004709	BM-11575	01-01-2020
19	1	CA-2019-160304	FUR-BO-10004709	BM-11575	01-01-2020
20	1	CA-2019-160304	FUR-BO-10004709	BM-11575	01-01-2020
21	1	CA-2019-160304	FUR-BO-10004709	BM-11575	01-01-2020
22	1	CA-2019-160304	FUR-BO-10004709	BM-11575	01-01-2020
23	1	CA-2019-160304	FUR-BO-10004709	BM-11575	01-01-2020

×

Name

source

All Properties

APPLIED STEPS

Source

Navigation

Imported CSV

Promoted Headers

✕ Changed Type

cloud_dashboard • Last saved: Today at 9:50 AM

Search

Devansh k

Share

FileHomeInsertModelingViewOptimizeHelp

PasteCutCopyFormat painterClipboard

Get data

Excel workbook

OneLake data hub

SQL Server

Enter data

Dataverse

Recent sources

Transform data

Refresh data

New visual

Text box

More visuals

New measure

Quick measure

Sensitivity

Publish

Copilot

Build visuals with your data

Select or drag fields from the Data pane onto the report canvas.

Visualizations

Build visual

Values

Add data fields here

Drill through

Cross-report Off

Keep all filters On

Add drill-through fields here

Data

Search

source

Category

City

Country

Customer ID

CustomerID

CustomerName

DeliveryTime

Order Date

Order ID

OrderFrequen...

Payment Mode

Product ID

Product Name

Σ Profit

Σ Quantity

Σ rating

Region

Σ row number

Page 1

66%

SUPER STORE SALES INSIGHTS NAVIGATOR

Central

East

South

West

Sales

1.6M

Profit

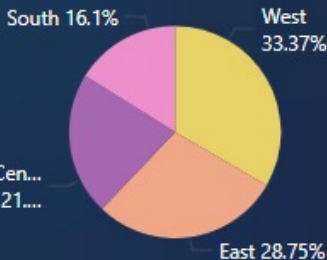
175K

Orders

22K

Avg Delivery Time

4



First Class

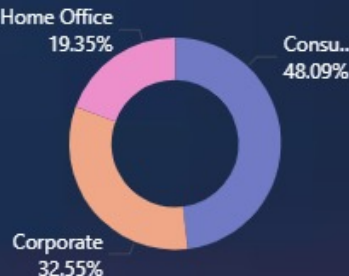
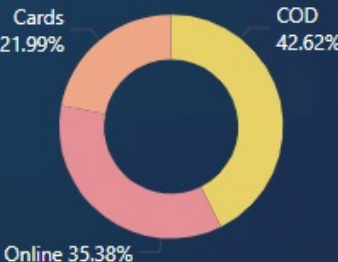
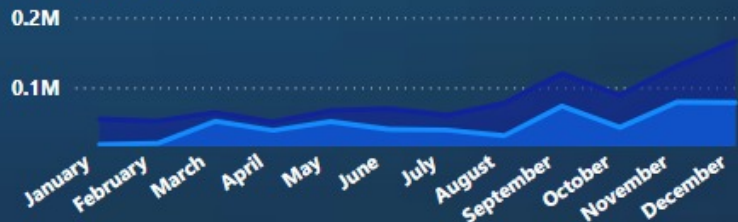
Second Class

Same Day

Standard Class

Monthly Sales by Year

Year ● 2019 ● 2020



Sales across State

NORTH AMERICA




Monthly Profit by Year


Year ● 2019 ● 2020



Sales by Category



Sales by Sub-Category



Sales by Ship Mode

