

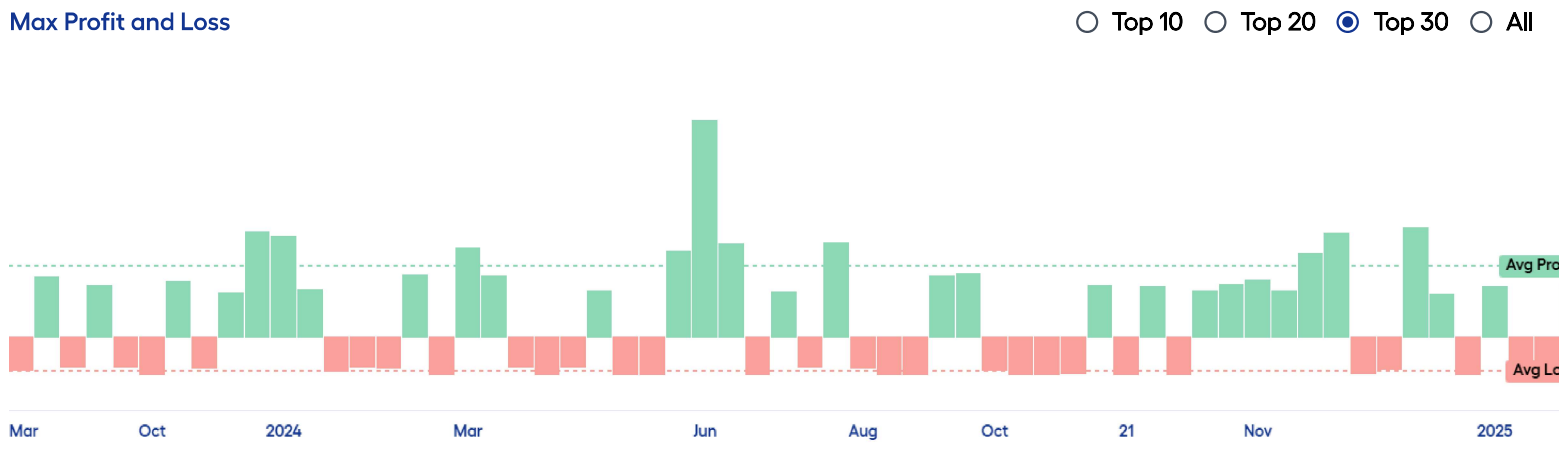
1 Month3 Months6 Months1 Year2 YearsCustom Range





































Backtest credit : 1525 / 1550Export to PDF



Backtest Summary









Trading Days	484	Total Trades	1749
Win Days 45.04%	▲ 218 VS 484	Win Trades 30.87%	▲ 540 VS 1749
Loss Days 54.75%	▼ 265 VS 484	Loss Trades 68.50%	▼ 1198 VS 1749
Streak wins ▲ 5	Loss ▼ 8	Average Per Day Profit ▲ 6930.77	Loss ▼ -4792.34
Max Profit 64.66k	Max Loss 11.25k	Max Drawdown From Peak ▼	82.35k



											
Jan 23	Feb 23	Mar 23	Apr 23	May 23	Jun 23	Jul 23	Aug 23	Sep 23	Oct 23	Nov 23	Dec 23
0.00	0.00	30,082.50	-2,808.75	53,816.25	-2,816.25	16,800.00	29,677.50	12,600.00	-120.00	-31,878.75	47,722.50
											
Jan 24	Feb 24	Mar 24	Apr 24	May 24	Jun 24	Jul 24	Aug 24	Sep 24	Oct 24	Nov 24	Dec 24
13,788.75	-28,230.00	67,038.75	-20,411.25	30,390.00	40,950.00	28,353.75	-27,701.25	12,765.00	-26,658.75	41,700.00	-5,793.75
											
Jan 25	Feb 25	Mar 25	Apr 25	May 25	Jun 25	Jul 25	Aug 25	Sep 25	Oct 25	Nov 25	Dec 25
-45,858.75	7,530.00	0.00	0.00	0.00	0.00	0.00	0.00	0.00	0.00	0.00	0.00

Transaction Details

Export Transactions to Excel 

Mar 02 2023	Profit/Loss: 2,561.25 
Mar 03 2023	Profit/Loss: 7,140.00 
Mar 06 2023	Profit/Loss: 5,152.50 
Mar 08 2023	Profit/Loss: 1,451.25 
Mar 09 2023	Profit/Loss: 2,718.75 
Mar 10 2023	Profit/Loss: -10,061.25 
Mar 13 2023	Profit/Loss: 17,703.75 
Mar 14 2023	Profit/Loss: -6,765.00 

Mar 15 2023

Profit/Loss: 5,006.25 ▾

Mar 16 2023

Profit/Loss: -7,308.75 ▾