

Employee Count

1473

Attrition

237

Attrition By Percent

16%

Average Age

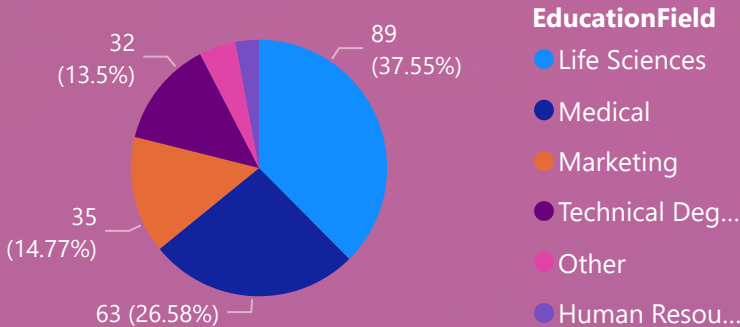
36.92

Sum of Attrition\_Count by Gender

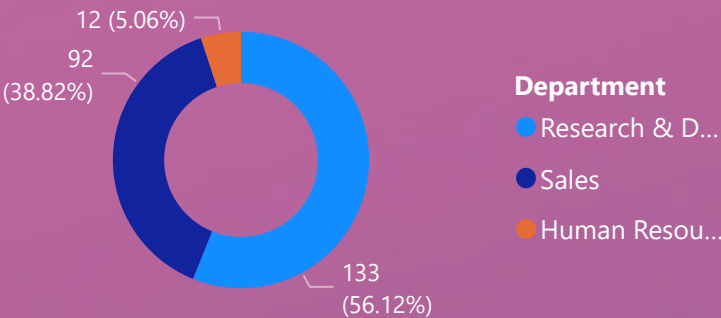
Male

Female

Attrition By Education Field



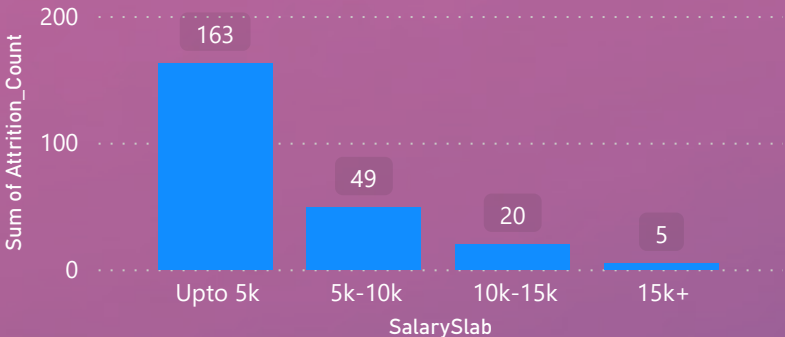
Attrition By Department



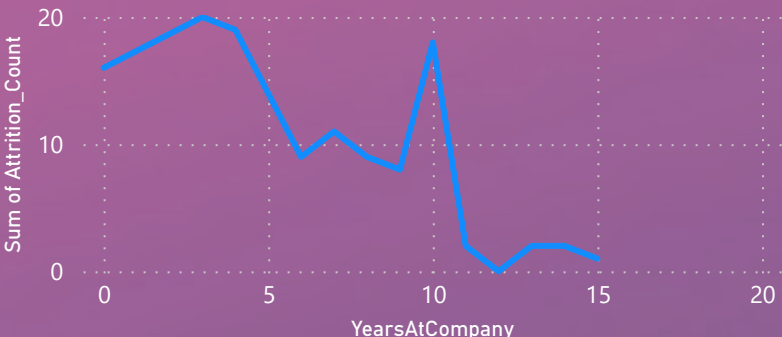
Department

- Human Resources
- Research & Development
- Sales

Attrition By Salary Slab



Attrition By Year



Attrition By Job Role

JobRole	Sum of Attrition_Count
Healthcare Representative	9
Human Resources	12
Laboratory Technician	62
Manager	5
Manufacturing Director	10
Research Director	2
Research Scientist	17
Total	237