

# Amazon Sales Dashboard

Avg of Profit  
16.578K

Count of Sales  
51.29K

## ship-state

- ☐ (Blank)
- ☐ ANDAMAN & NICOBAR
- ☐ ANDHRA PRADESH
- ☐ APO
- ☐ AR
- ☐ ARUNACHAL PRADESH
- ☐ ASSAM
- ☐ BIHAR
- ☐ CHANDIGARH

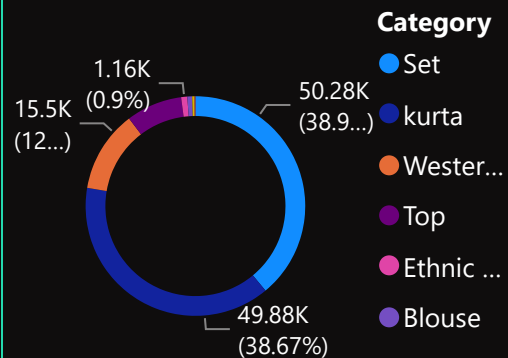
## Status

- ☐ (Blank)
- ☐ Cancelled
- ☐ Pending
- ☐ Pending - Waiting for Pic...
- ☐ Shipped
- ☐ Shipped - Damaged
- ☐ Shipped - Delivered to B...
- ☐ Shipped - Lost in Transit

## Date, Order ID

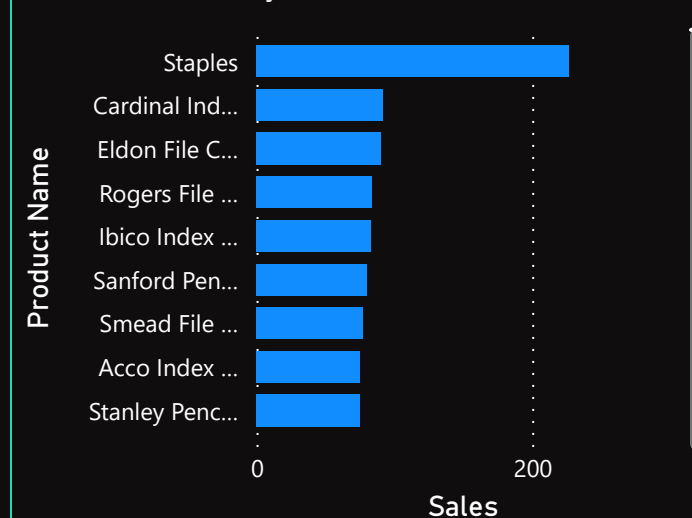
- ☐ (Blank)
- ☐ 31 March 2022
- ☐ 01 April 2022
- ☐ 02 April 2022
- ☐ 03 April 2022

## Sales by Category

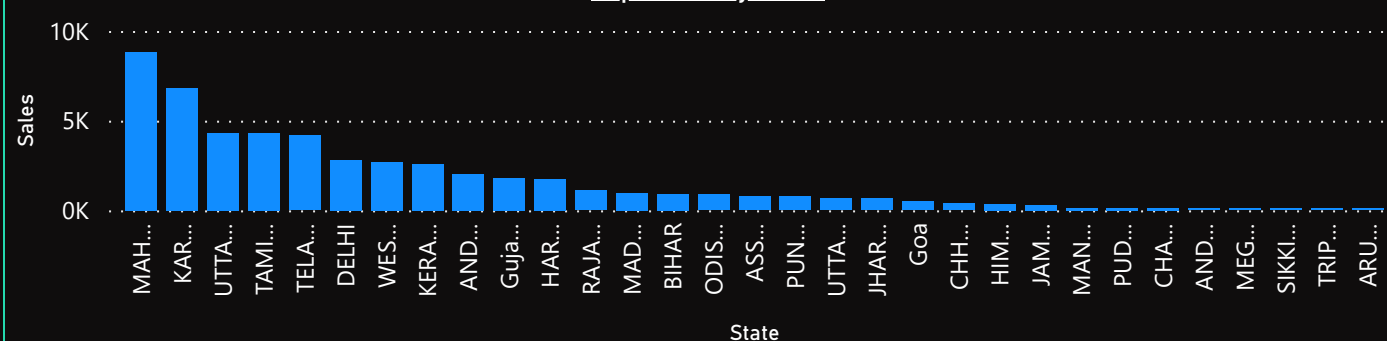


Sub-Category	Category	Sales	Profit
Phones	Technology	221.98	\$62.15
Copiers	Technology	\$999.98	\$449.99
Accessories	Technology	\$999.96	\$229.99
Copiers	Technology	\$999.96	\$268.80
Storage	Office Supplies	\$999.43	\$124.93
Appliances	Office Supplies	\$999.12	\$179.82
Copiers	Technology	\$999.09	\$70.41
Machines	Technology	\$998.85	-\$199.77
Storage	Office Supplies	\$998.82	\$29.96
Tables	Furniture	\$998.10	\$419.13
Copiers	Technology	\$997.80	\$327.90
Copiers	Technology	\$997.29	\$9.87

## Count of Sales by Product Name



## Top Sales by state



## Total Sales by Day

