



Search

Afghanistan

Albania

Algeria

Angola

Armenia

Azerbaijan

Bangladesh

Belarus

Belize

Benin

Bhutan

Bolivia

Bosnia and
Herzegovina

Botswana

Brazil

Bulgaria

Burkina Faso

Burundi

Cabo Verde

Cambodia

Cameroon

Central
African Re...

Chad

China

Colombia

Comoros

Congo, Dem.
Rep.

Congo, Rep.

Total Debt

3.08T

Countries

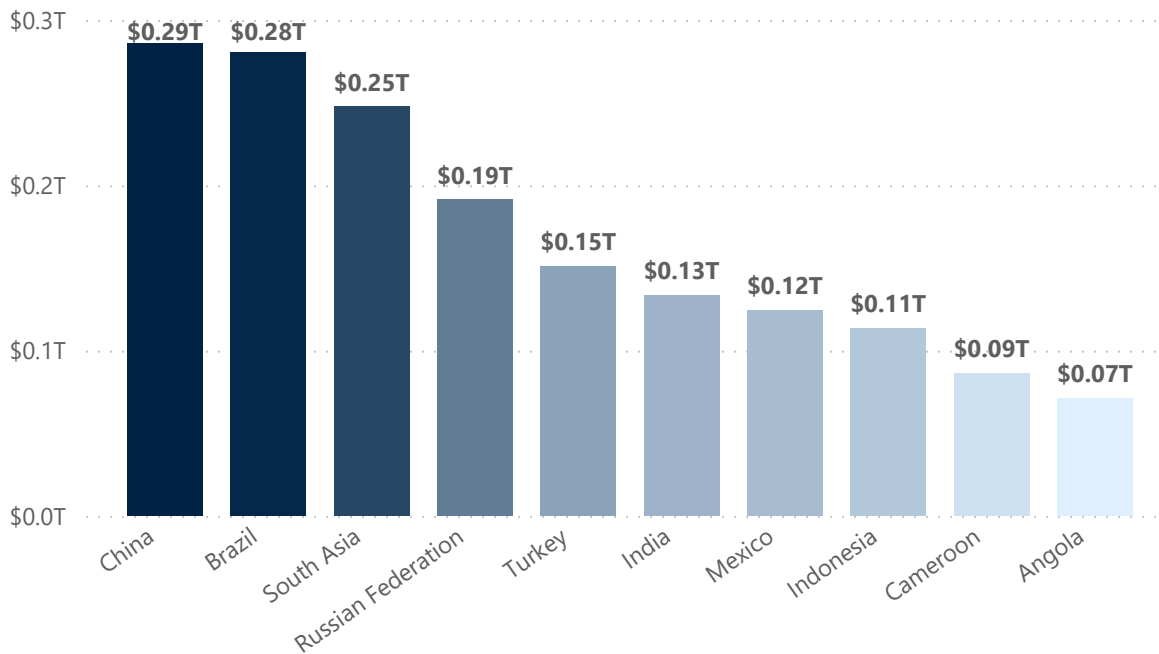
124

Indicators

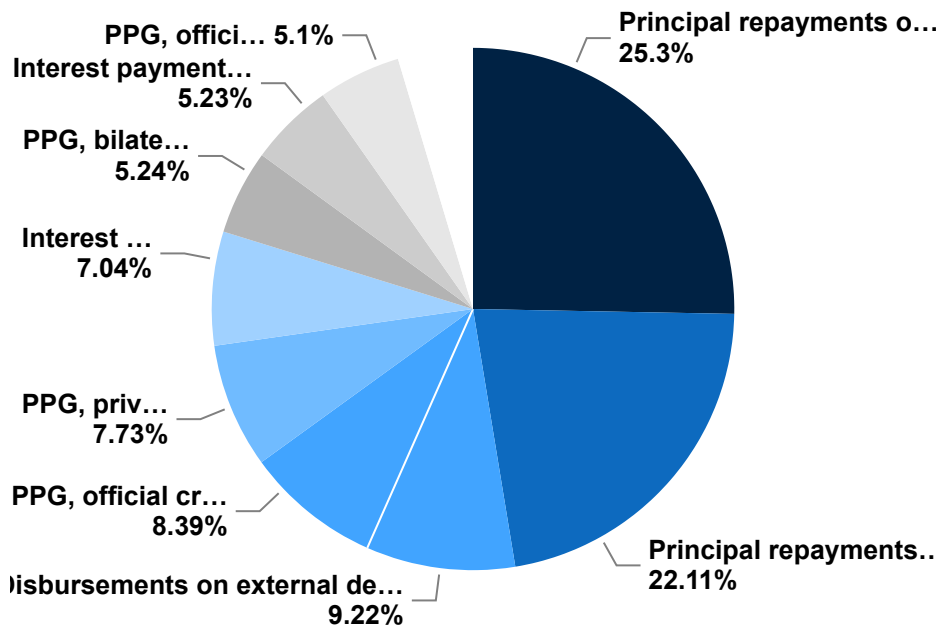
25

Top 10 World Bank Debtors

Sum of debt \$0.07T \$0.29T



Average Debt across Indicators



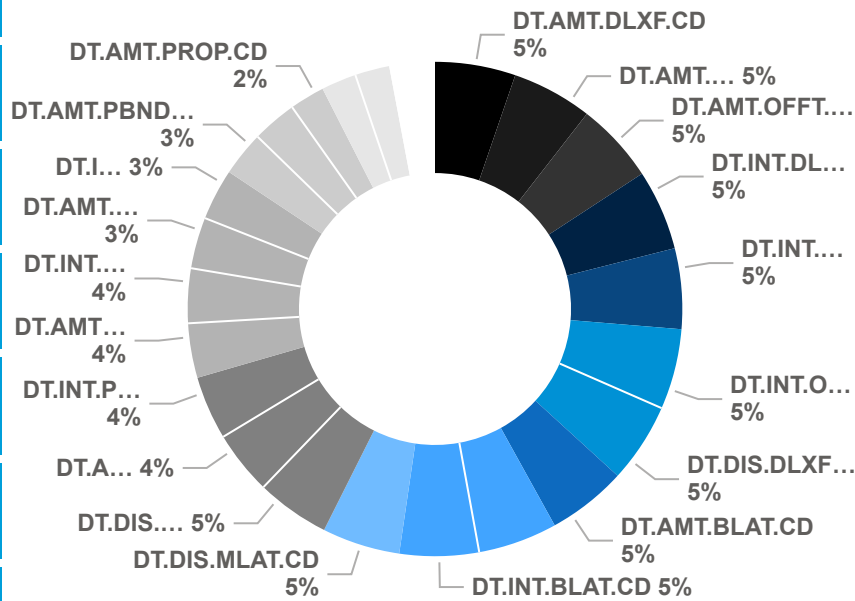
Debt across Countries

Flag	Country	Total Debt
	China	\$285.79bn
	Brazil	\$280.62bn
	Russian Federation	\$191.29bn
	Turkey	\$151.13bn
	India	\$133.63bn
	Mexico	\$124.60bn
	Indonesia	\$113.44bn
	Cameroon	\$86.49bn
	Angola	\$71.37bn
	Kazakhstan	\$70.16bn
	Egypt, Arab Rep.	\$62.08bn
	Vietnam	\$45.85bn

Debt across Indicators

Indicator	Indicator code	Total Debt
Principal repayments on external debt, long-term (AMT, current US\$)	DT.AMT.DLXF.CD	\$637.77bn
Principal repayments on external debt, private nonguaranteed (PNG) (AMT, current US\$)	DT.AMT.DPNG.CD	\$373.24bn
Interest payments on external debt, long-term (INT, current US\$)	DT.INT.DLXF.CD	\$173.57bn
Disbursements on external debt, long-term (DIS, current US\$)	DT.DIS.DLXF.CD	\$160.70bn
PPG, private creditors (AMT, current US\$)	DT.AMT.PRVT.CD	\$159.29bn
PPG, official creditors (DIS, current US\$)	DT.DIS.OFFT.CD	\$139.47bn
PPG, official creditors (AMT, current US\$)	DT.AMT.OFFT.CD	\$105.23bn
Interest payments on external debt, private nonguaranteed (PNG) (INT, current US\$)	DT.INT.DPNG.CD	\$84.66bn

Most Common Debt Indicators



Highest amount of Principal Repayments

Sum of debt \$25.2bn \$96.22bn

