

Credit Card Transaction Report

Revenue

55M

Interest

8M

Amount

45M

Txn Count

655.7...

Q4

Q3

Q2

Q1

F

M

Week_Start_Date

All

Silver

Blue

Gold

Platinum

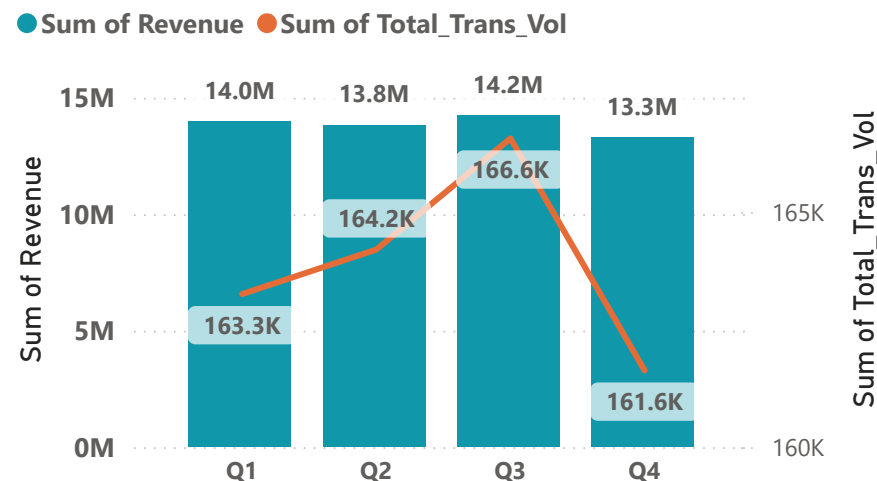
Medium

Low

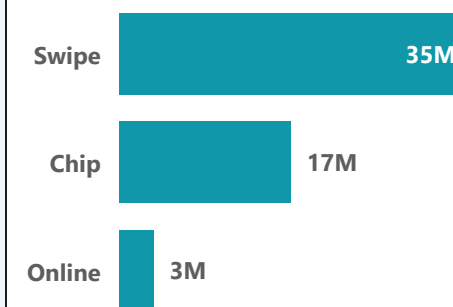
High

Card_Category	Sum of Revenue	Sum of Total_Trans_Amt	Sum of Interest_Earr
Blue	46139398	36957875	64958
Gold	2454072	2024078	3737
Platinum	1135608	953314	1616
Silver	5586332	4586746	8120
Total	55315410	44522013	78433

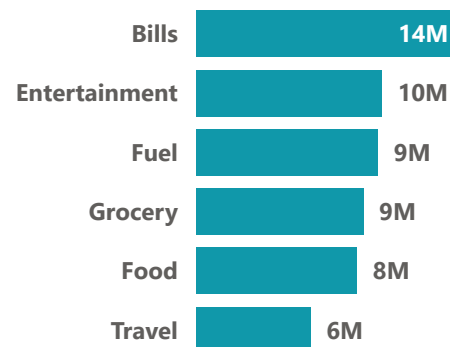
QTR Revenue and Total Trans Count



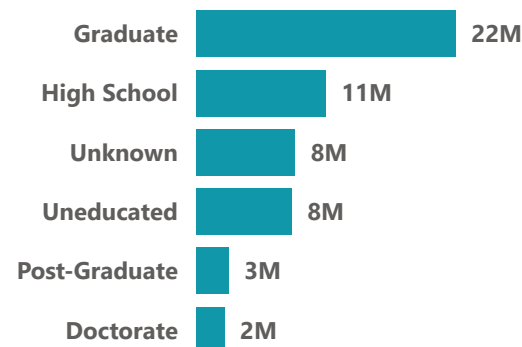
Revenue by Chip Used For



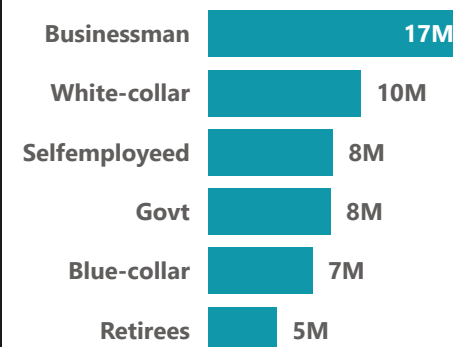
Revenue by Expenditures Type



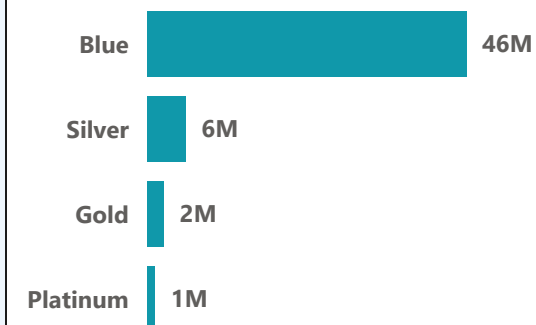
Revenue by Education Level



Revenue by Customer Job



Revenue by Card Type



Credit Card Transaction Report

Revenue

55M

Interest

8M

Amount

576M

CSS

3.19

Q4

Q3

Q2

Q1

M

30M

F

25M

Week_Start_Date

All

Medium

Low

High

Swipe

Online

Chip

Silver

Blue

Gold

Platinum

Customer_Job	Sum of Revenue	Sum of Income	Sum of Interest_Earned
--------------	----------------	---------------	------------------------

Blue-collar	6904279	72262158	952801
-------------	---------	----------	--------

Businessman	17387832	186959919	2539390
-------------	----------	-----------	---------

Govt	8111701	88773989	1160016
------	---------	----------	---------

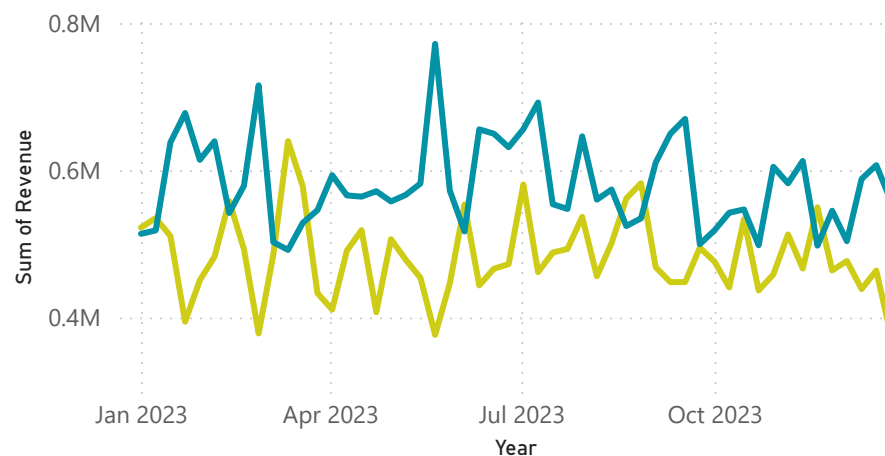
Retirees	4535184	48675030	630359
----------	---------	----------	--------

Selfemployed	8261758	75313288	1119742
--------------	---------	----------	---------

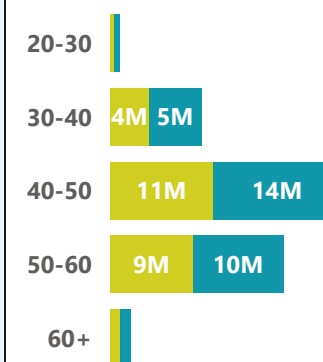
White-collar	10114656	103930055	1441074
--------------	----------	-----------	---------

Total	55315410	575914439	7843382
-------	----------	-----------	---------

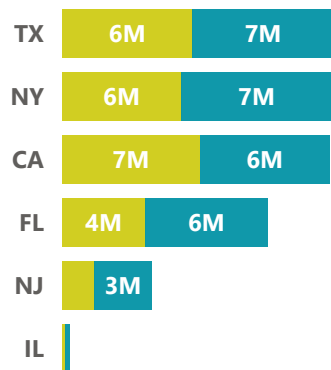
Revenue by Week



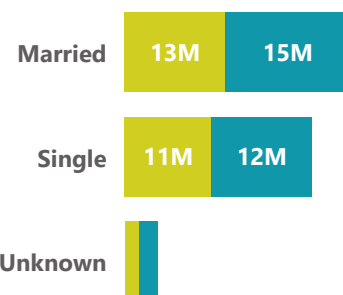
Revenue by Age Group



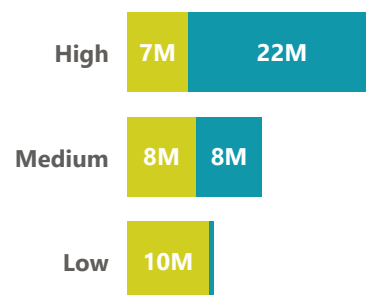
Top 6 States



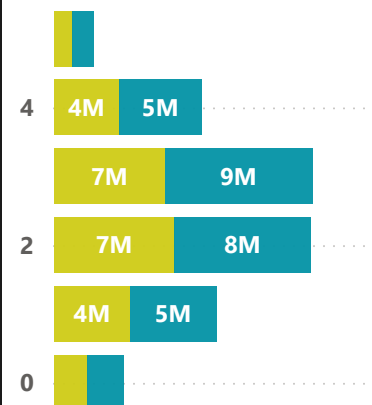
Revenue by Marital Status



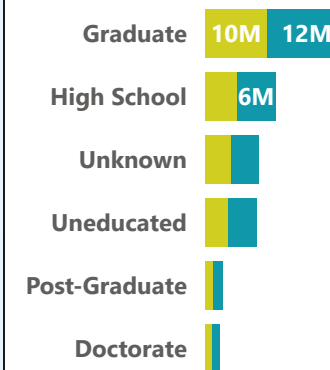
Revenue by Income Group



Revenue by Dependency



Revenue by Education



Clients by Car Owner

