


|    | gender | Record Co... |     |
|----|--------|--------------|-----|
| 1. | M      | 139          |     |
| 2. | F      | 76           |     |
|    |        | 1 - 2 / 2    | < > |

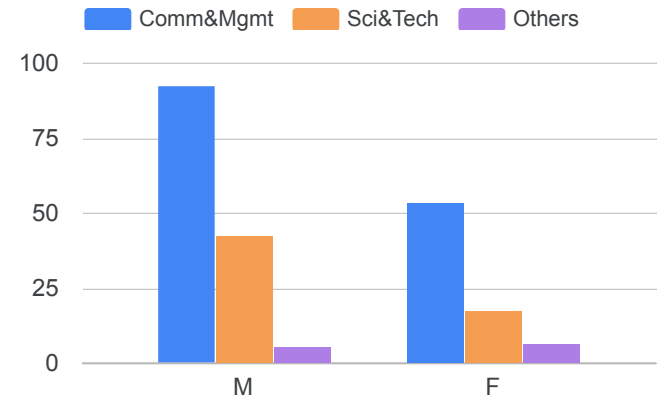
SSC branch count Gender wise

|    | ssc...  | gender | Record Count |     |
|----|---------|--------|--------------|-----|
| 1. | Others  | M      | 65           |     |
| 2. | Others  | F      | 34           |     |
| 3. | Central | M      | 74           |     |
| 4. | Central | F      | 42           |     |
|    |         |        | 0 20 40 60   |     |
|    |         |        | 1 - 4 / 4    | < > |

HSC branch count using TreeMap



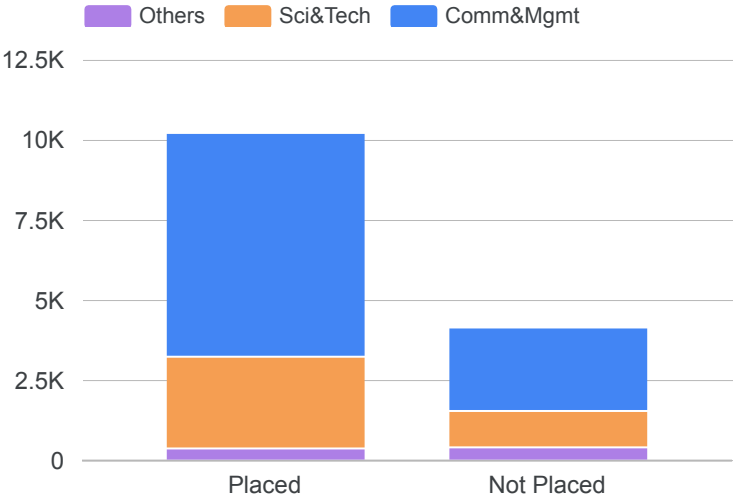
Degree branch count Gender wise using table with bar



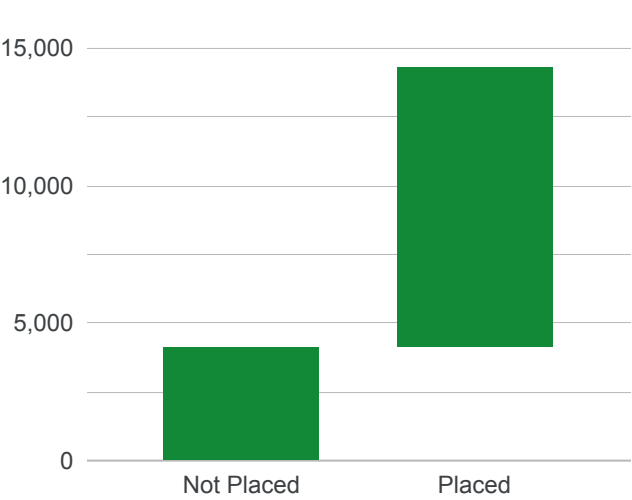
HSC branch count Gender wise using heat map

|    | hsc_b   | g... | Record Count |
|----|---------|------|--------------|
| 1. | Others  | M    | 88           |
| 2. | Central | M    | 51           |
| 3. | Others  | F    | 43           |
| 4. | Central | F    | 33           |
|    |         |      | 1 - 4 / 4    |

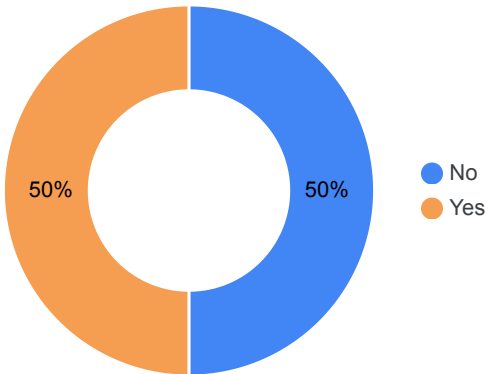
Student Status compare with there degree mark



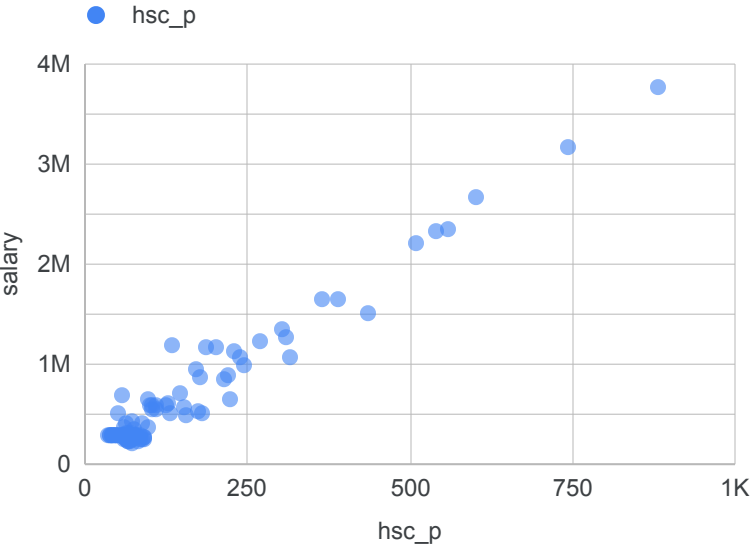
Students Statues compare with there degree mark



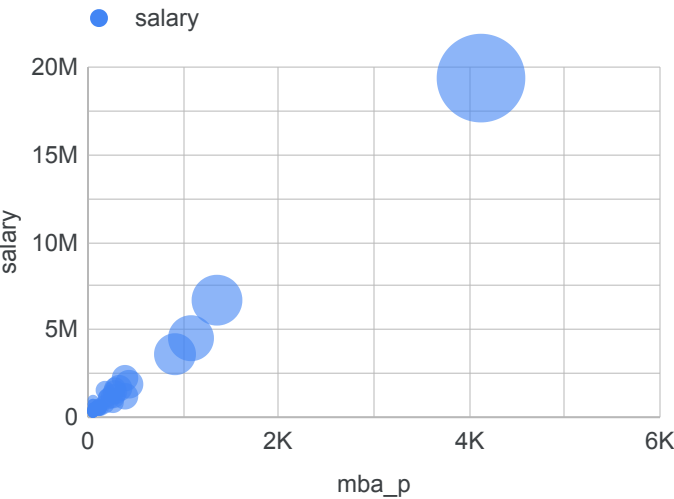
Students work status based on the specialization



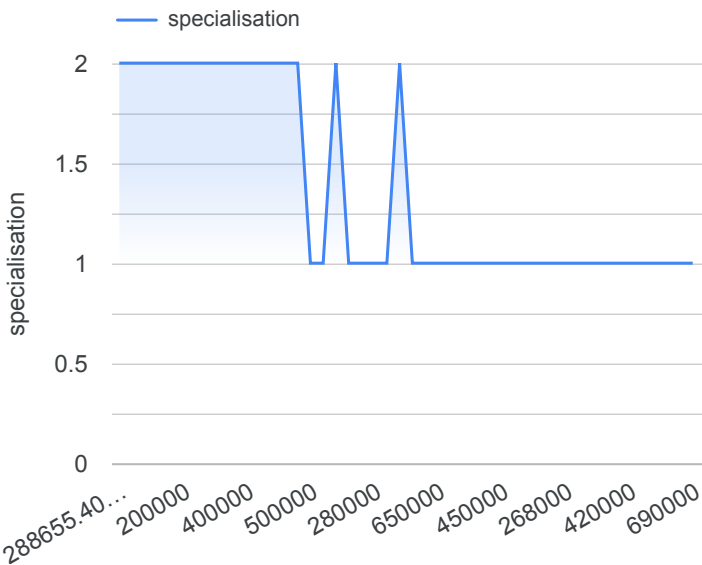
Students Salary based on there HSC pass mark



Students Salary based on there MBA pass mark, this graph show Density



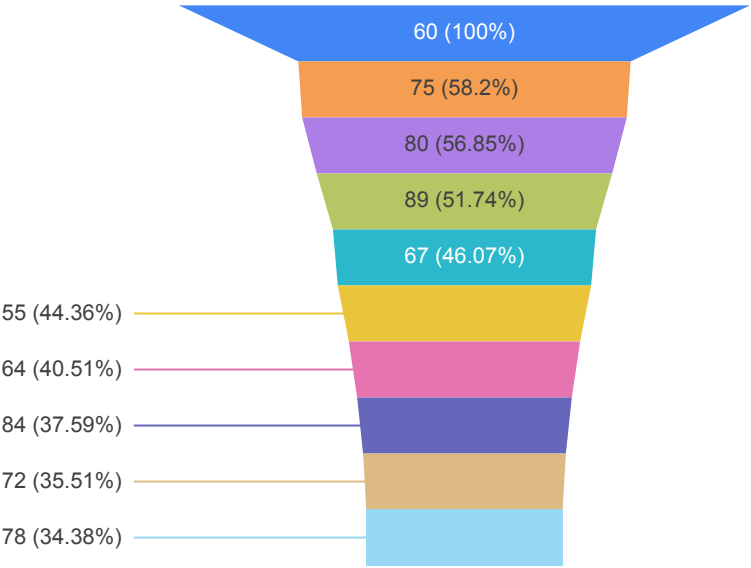
Students Salary line graph based on the specialization



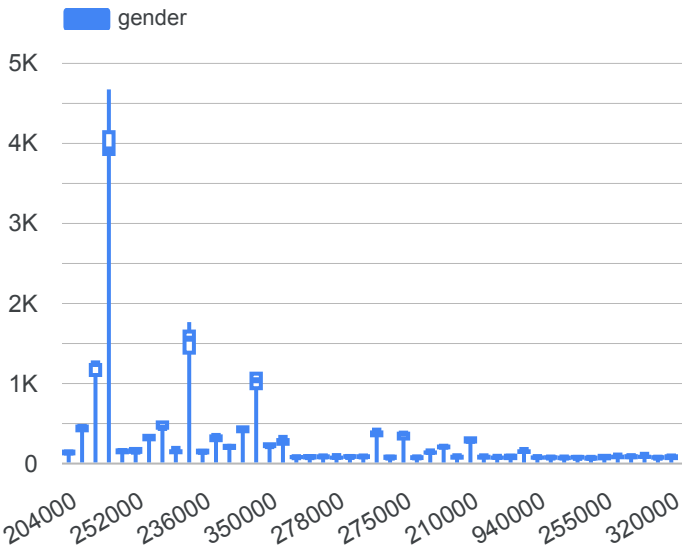
Students Salary based on the Etest pass mark



Students Salary % based on the Etest pass mark



Bar graph using Students all study's mark compare with salary



Drop down list to view specialisation

specialisation

Click the Button to  
view my portfolio

Portfolio

list to view Students degree pass  
mark and counts

| <input checked="" type="checkbox"/> degree_p | Record Count |
|--|--------------|
| <input type="text" value="Type to search"/>  |              |
| <input checked="" type="checkbox"/> 65       | 20           |
| <input checked="" type="checkbox"/> 66       | 13           |
| <input checked="" type="checkbox"/> 72       | 12           |
| <input checked="" type="checkbox"/> 64       | 11           |
| <input checked="" type="checkbox"/> 73       | 9            |
| <input checked="" type="checkbox"/> 69       | 9            |

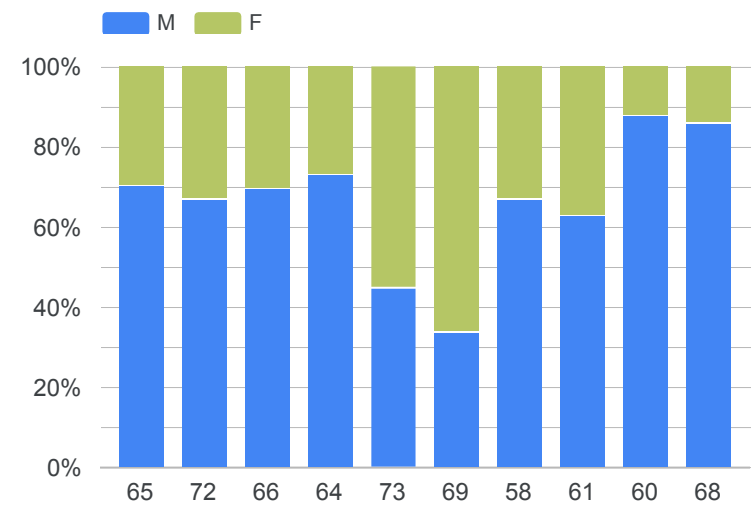
Students counts using slider

salary

200,000

940,000

Students degrees pass mark % based on the gender



Students count based on the specialization based  
on the gender

