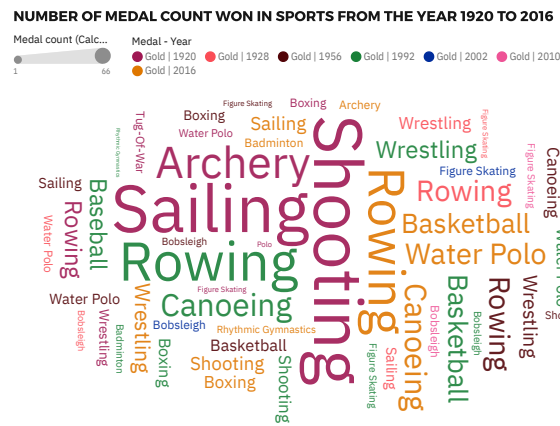




## NUMBER OF MEDAL COUNT WON IN SPORTS

- This is a word cloud
- This word cloud represents the gold medals won in sports from the year 1920 to 2016
- According to this shooting sport has the highest medals



Filter(s) applied to the visualization(s) on the previous page:

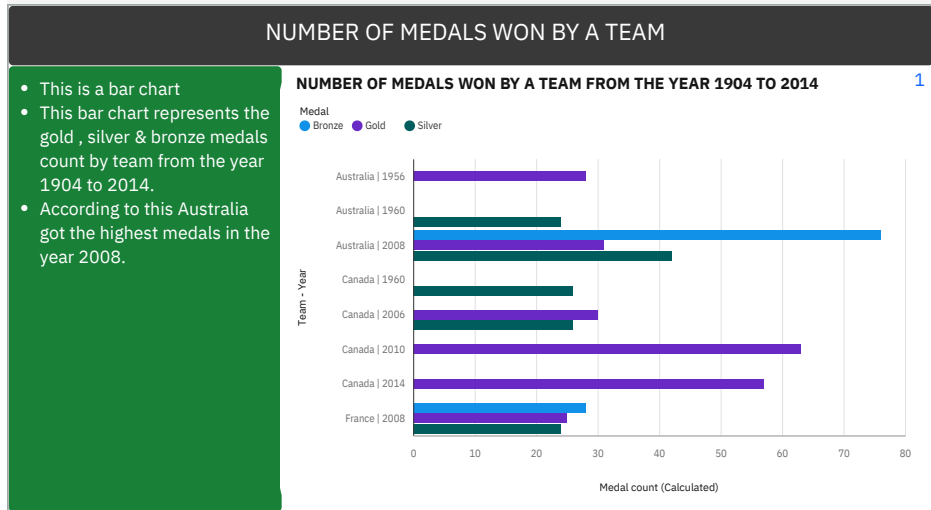
Widget 1

Medal Includes: Gold

Sport Includes: Bobsleigh, Canoeing, Figure Skating, Polo, Rhythmic Gymnastics, Tug-Of-War, Water Polo, Wrestling, Shooting, Sailing, Rowing, Archery, Boxing, Badminton, Baseball, Basketball

Year Includes: 1920, 1928, 1956, 2010, 2016, 2002, 1992

Medal count Between 1 and 2,313



### Widget 1

Medal Includes: Bronze, Gold, Silver

Team Includes: 30. Februar, A North American Team, Acipactli, Acturus, Afghanistan, Akatonbo, Apache, Australia-3, Australia, Balaton, Belarus-1, Bermuda, Canada, Carabinier-5, Cayman Islands, Chicago Archers, Ciss, Colombia, Cook Islands, Cuba-1, Danzig, Fantasio III, France, Galopin De La Font, Cameroon, Cambridge University Boat Club-2, Cambodia

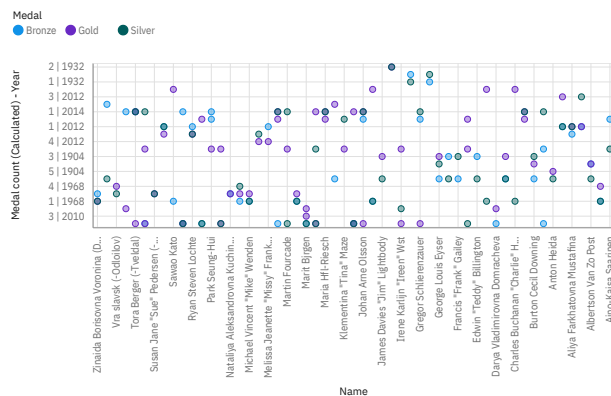
Year Includes: 1904, 1908, 1956, 1960, 2010, 2008, 2006, 2014

Medal count Top 10

NUMBER OF MEDAL COUNT WON FROM THE YEAR 1904 TO 2016

1

- This is a scatter plot
- This scatter plot represents the number of medals won by the players from the year 1904 to 2016



### Widget 1

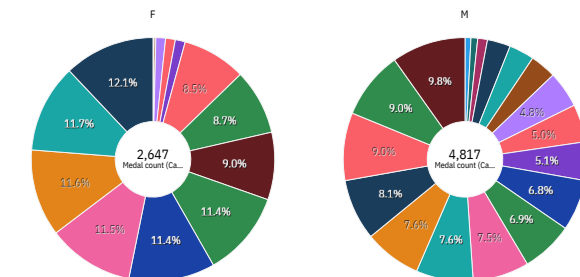
Year Includes: 1904, 1932, 1968, 2010, 2014, 2012

Name Top 5 by Medal count

**NUMBER OF MEDAL COUNT WON BY A MALE AND FEMALE FROM THE YEAR 1904 TO 2008**

1

Silver | 1904 Bronze | 1904 Gold | 1904 Silver | 1928 Gold | 1928 Bronze | 1928 Bronze | 1896  
Silver | 1896 Gold | 1896 Silver | 1992 Gold | 1992 Bronze | 1992 Gold | 2012 Silver | 2012  
Silver | 2008 Gold | 2008 Bronze | 2012 Bronze | 2008



- This is a pie chart
- This pie chart represents the no of medals won by both male & female from the year 1904 to 2008.